

J. Safra Sarasin



JSS Sust. Bond - Total Return Global I EUR acc hedged

Data as of 31 December 2024 | Source: JSS Investmentfonds Ltd | Page 1 of 2

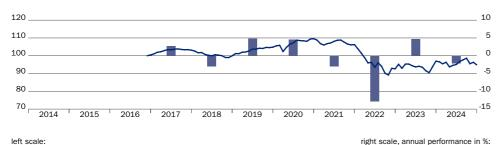
Fund Portrait

The JSS Sustainable Bond - Total Return Global aims to realise medium- to long-term asset growth using a total return approach. To achieve this the sub-fund invests globally (including in emerging markets) in debt securities denominated in any currency.

It will also systematically integrate financially-material ESG aspects throughout the entire investment process, in order to avoid controversial exposures, mitigate ESG risks and harness opportunities. Investments that are not in USD-denominated assets are largely hedged against the USD. In addition, the sub-fund can invest in securities with non-investment grade rating. However, no investments are permitted in securities with a credit rating lower than BB- (Standard & Poor's) or Ba3 (Moody's).

The Sub-Fund is actively managed without replicating any benchmark. The Sub-Fund is managed without reference to any benchmark.

Net Performance (in EUR) as of 31.12.2024



1 Month 3 Months YTD 1 year 3 years p.a. 5 years p.a.10 years p.a.

-2.14%

-3.78%

n.a.

n.a.

	2023	2022	2021	2020	2019	Since Inception
Fund	4.70%	-12.84%	-3.02%	4.52%	4.87%	-5.73%

n.a.

Past performance does not guarantee future returns. The performance shown does not take account of any commissions and costs charged when subscribing and redeeming units.

7

6

Top Ten Holdings

BM

ВМ

Performance indexed

1.750% USA 15.11.29	6.04%
1.000% Australia 21.11.31	5.67%
1.000% Australia 21.12.30	4.86%
1.250% USA 30.06.28	4.59%
0.250% UK 31.07.31	4.11%

n.a.

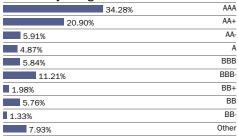
1.375% USA 15.11.31	3.72%
1.250% Australia 21.05.32	3.64%
3.750% Australia 21.04.37	3.21%
2.500% Australia 21.05.30	3.18%
1.750% Norwegian 06.09.29	2.95%

Top 10 positions: 41.97%

n.a.

n.a.

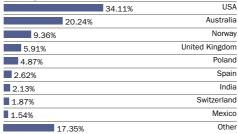
Allocation by Rating



Country Allocation


n.a.

n.a.



Risk and reward profile

2



5

The risk and reward category shown is based on historical data and can not be used as a reliable indicator of the future risk profile of the fund. The classification of the fund may change over time and is not a guarantee.

Fund Overview

Net asset value per sh	are 94.27
Fund size in millions	227.47
Investment company	J. Safra Sarasin Fund
	Management (Luxembourg) S.A.
Depositary	CACEIS Investor Service
	Bank S.A., Luxembourg
Portfolio management	Bank J. Safra Sarasin AG,
	Genf
Portfolio manager	Vincent Rossier,
	Gary Girault
Domicile of fund	Luxembourg
ISIN code	LU1332518478
Swiss SecNo.	30 710 490
Bloomberg	JTRIEAH LX
Launch date Share clas	ss 16 November 2016
Launch date Sub-Fund	30 December 2015
End of fiscal year	June
Total expense ratio*	0.77%
Management fee	0.50%
Reference currency	EUR
Dividend payment	none (reinvesting)
Sales fee	0.0%
Exit charge	0.0%
Legal structure	SICAV
Benchmark (BM)	No representative benchmark
av	ailable for this fund share class
SFDR classification	Article 8

*The costs of managing the sub-fund are calculated quarterly in arrears and may vary. Detailed information on these costs and any additional costs can be found in the Sales Prospectus / KID.

Settlement Details

n.a.

n.a.

Subscriptions/Redemptions	daily
Notice Period subs/reds	n.a.
Settlement subs / reds	T+2 / T+3
Order cut-off (CET)	12:00
Swing Pricing	yes
Min. Initial Investment	1'000'000

Statistical Ratios	Fund
Volatility	7.45%

The statistical ratios are calculated on the basis of the previous months (36 months, basis EUR). Risk-free interest rate: 2.23%

Bonds Portfolio Ratios

Average Spread	42 BP
Average Rating	A+
Modified Duration	5.32
Yield to Worst ⁽¹⁾	4.92%

(1)Yield in the base currency of the funds



J. Safra Sarasin

JSS Sust. Bond - Total Return Global I EUR acc hedged

Data as of 31 December 2024 | Source: JSS Investmentfonds Ltd | Page 2 of 2

Review

Bond markets fell in December, following the hawkish tone of the US Federal Reserve (Fed) and European Central Bank (ECB). The Fed cut rates by 25bps to 4.5%, but the guidance of a further 50bps in 2025 fell short of expectations. The ECB also cut rates by 25bps, but investors wanted more. Against this backdrop, sovereign bonds sold off globally, except Australia and China. The decline was most marked in the US and Germany. In Brazil, government bonds continue to suffer from rate hikes (+100bps) to contain the currency and the overheating economy. Australia was a bright spot as the Reserve Bank of Australia (RBA) finally pivoted after slowing growth and inflation opened the door to rate cuts in February. Our corporate bonds posted a positive excess return, despite widening credit spreads. We have slightly cut our allocation to credit in anticipation of better entry points. The US dollar continued to rise (+2.6% in December, +7.1% in 2024), reaching its highest level since the pandemic. We took advantage of the BCB intervention to cut our exposure to the Brazilian curve and currency. We also cut our allocation to Mexico.

Outlook

Tariffs, expansionary fiscal policies and immigration could push growth, inflation, and monetary policies into a less friendly environment for US rates and risky assets. However, the market has already repriced higher US rates, a strong US dollar and fewer US rate cuts expectations (50bps in 2025 to a terminal rate of 3.9%). This could ultimately hamper Trump's agenda. At this point, we prefer to maintain a moderate duration on the US. We see better value in the Australian dollar, British pound, Norwegian krone and the euro. The RBA and the Norges Bank pivoted last December, adopting a more dovish stance. Softer economic data and decelerating inflation will lead to rate cuts in early 2025. The UK curve is the cheapest among developed markets and momentum is oversold. The valuation gap should narrow as the Bank of England (BoE) eases and inflation stabilises. The Brazilian real and the Mexican peso curve pricing already reflects adverse fiscal developments. Market pressure should lead to adjustments in fiscal policy which, combined with stabilising inflation and tight monetary policy, could act as a catalyst.

Legal notices - Edition Switzerland:

Information for investors in Switzerland: This publication is marketing material for an investment, which has been prepared solely for the information and exclusive use of the recipient in Switzerland. The articles of incorporation as well as the annual and semi-annual reports, prospectus (all in German or English) and/or key information document ("KID") are generally (in German, French, Italian, English) available free of charge from the representative in Switzerland or at https://jsafrasarasin.com/content/jsafrasarasin/language-masters/de/products/funds-list.html The statements in this document neither can be interpreted as investment, tax or other advice nor do they constitute an offer nor an invitation to buy shares of the Sub-Fund, and do not replace individual advice and risk disclosure by a qualified financial, legal and/or tax advisor.

JSS Investmentfonds SICAV is a UCITS organised as an open-ended investment company (société d'investissement à capital variable – "SICAV") under the law of Luxembourg (the "Fund"), and is regulated by the Commission de Surveillance du Secteur Financier ("CSSF"). The investment described in this document is a sub-fund of JSS Investmentfonds SICAV (the "Sub-Fund"). Potential investors should consult the KID, the prospectus and all legally relevant local offering documents before making any investment and, in particular, inform themselves comprehensively about the risks associated with the Sub-Fund. Detailed information about risks and rewards is available in the prospectus or KID of the share classes of the Sub-Fund. Past performance is not indicative of current or future performance.

Performance was calculated on the basis of the net asset value and, if applicable, the reinvested gross dividend. When calculating the performance, all costs charged to the Fund and Sub-Fund were taken into account in order to obtain a net performance. The performance shown does not include (if and where applicable) any commissions and costs incurred at investor level on subscription and redemption of shares. Additional commissions, costs and taxes incurred at investor level have a negative impact on performance. Investments in foreign currencies involve a currency risk, as the return in the investor's currency may be higher or lower due to exchange rate fluctuations. The value of the investor's investment may therefore, as well as for other reasons, increase or decrease. Therefore, there is no guarantee that investors will receive back the full amount of their invested capital upon redemption.

The issuer of this factsheet is not in a position to provide details of any one-off or recurring commissions paid to the bank / by the bank and / or to the fund broker / by the fund broker in connection with this Sub-Fund. Source of performance data: J. Safra Sarasin Investmentfonds AG, Datastream & SIX. All views and forecasts are based on the best of the issuer's knowledge and belief at the time of publication and are subject to change without notice. As some of the information in this publication has been obtained from third parties, the accuracy, completeness and correctness of the information contained in this publication cannot be guaranteed. Persons domiciled, resident or located in the U.S. or having U.S. citizenship are not permitted to hold shares of the Sub-Fund and it is prohibited to publicly offer, issue or sell these shares to persons domiciled, resident or located in the U.S. or having U.S. citizenship.

Representative in Switzerland: J. Safra Sarasin Investmentfonds Ltd., Wallstrasse 9, CH-4002 Basel

Paying agent in Switzerland: Bank J. Safra Sarasin Ltd., Elisabethenstrasse 62, CH-4002 Basel