

## J. Safra Sarasin



#### JSS Sust. Bond - Total Return Global P USD acc

Data as of 30 November 2024 | Source: JSS Investmentfonds Ltd | Page 1 of 2

#### **Fund Portrait**

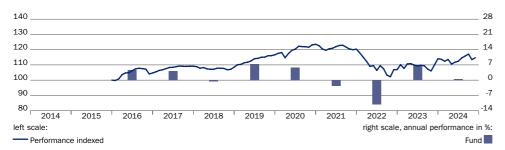
The JSS Sustainable Bond - Total Return Global aims to realise medium- to long-term asset growth using a total return approach. To achieve this the sub-fund invests globally (including in emerging markets) in debt securities denominated in any currency.

It will also systematically integrate financially-material ESG aspects throughout the entire investment process, in order to avoid controversial exposures, mitigate ESG risks and harness opportunities. Investments that are not in USD-denominated assets are largely hedged against the USD. In addition, the sub-fund can invest in securities with non-investment grade rating. However, no investments are

The Sub-Fund is actively managed without replicating any benchmark. The Sub-Fund is managed without reference to any benchmark.

permitted in securities with a credit rating lower than BB- (Standard & Poor's) or Ba3 (Moody's).

#### Net Performance (in USD) as of 30.11.2024



|      | 1 Month | 3 Months | YTD   | 1 year | 3 years p.a. | 5 years p.a. 10 | years p.a. |
|------|---------|----------|-------|--------|--------------|-----------------|------------|
| Fund | 1.00%   | -1.00%   | 0.54% | 4.15%  | -1.50%       | -0.25%          | n.a.       |
| BM   | n.a.    | n.a.     | n.a.  | n.a.   | n.a.         | n.a.            | n.a.       |

|      | 2023  | 2022    | 2021   | 2020  | 2019  | Since<br>Inception |
|------|-------|---------|--------|-------|-------|--------------------|
| Fund | 6.64% | -11.14% | -2.55% | 5.87% | 7.46% | 14.59%             |
| BM   | n.a.  | n.a.    | n.a.   | n.a.  | n.a.  | n.a.               |

Past performance does not guarantee future returns. The performance shown does not take account of any commissions and costs charged when subscribing and redeeming units.

BB-

#### **Top Ten Holdings**

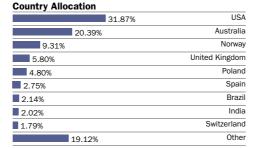
**Allocation by Rating** 

| 1.750% USA 15.11.29       | 5.76% |
|---------------------------|-------|
| 1.000% Australia 21.11.31 | 5.61% |
| 1.000% Australia 21.12.30 | 4.83% |
| 1.250% USA 30.06.28       | 4.38% |
| 0.250% UK 31.07.31        | 3.99% |

| 1.250% Australia 21.05.32 | 3.61% |
|---------------------------|-------|
| 1.375% USA 15.11.31       | 3.58% |
| 3.750% Australia 21.04.37 | 3.19% |
| 2.500% Australia 21.05.30 | 3.15% |
| 1.750% Norwegian 06.09.29 | 2.90% |

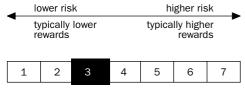
Top 10 positions: 41.00%

# 36.08% AAA 18.15% AA+ 15.80% AA 14.80% A 10.97% BBB 3.05% BB+



#### Risk and reward profile

1.28%



The risk and reward category shown is based on historical data and can not be used as a reliable indicator of the future risk profile of the fund. The classification of the fund may change over time and is not a guarantee.

# Net asset value per share 114.59 Fund size in millions 249.45 Investment company J. Safra Sarasin Fund Management (Luxembourg) S.A. Depositary CACEIS Investor Service

**Fund Overview** 

|                      | Bank S.A., Luxembourg     |
|----------------------|---------------------------|
| Portfolio management | Bank J. Safra Sarasin AG, |
|                      | Genf                      |
| Portfolio manager    | Vincent Rossier,          |

|                         | Gary Girault       |
|-------------------------|--------------------|
| Domicile of fund        | Luxembourg         |
| ISIN code               | LU1332516696       |
| Swiss SecNo.            | 30 704 746         |
| Bloomberg               | JSBTPAU LX         |
| Launch date Share class | 30 December 2015   |
| Launch date Sub-Fund    | 30 December 2015   |
| End of fiscal year      | June               |
| Ongoing charges*        | 1.29%              |
| Management fee          | 1.00%              |
| Reference currency      | USD                |
| Dividend payment        | none (reinvesting) |
| Sales fee               | max. 3.00%         |
| Exit charge             | 0.0%               |
| Legal structure         | SICAV              |

SFDR classification Article 8

No representative benchmark

available for this fund share class

\*The costs of managing the sub-fund are calculated quarterly in arrears and may vary. Detailed information on these costs and any additional costs can be found in the Sales Prospectus / KID.

#### **Settlement Details**

Benchmark (BM)

| Subscriptions/Redemptions | daily     |
|---------------------------|-----------|
| Notice Period subs/reds   | n.a.      |
| Settlement subs / reds    | T+2 / T+3 |
| Order cut-off (CET)       | 12:00     |
| Swing Pricing             | yes       |
| Min. Initial Investment   | n.a.      |
|                           |           |

| Statistical Ratios | Fund  |
|--------------------|-------|
| Volatility         | 7.51% |
|                    |       |

The statistical ratios are calculated on the basis of the previous months (36 months, basis USD). Risk-free interest rate: 4.45%

#### Bonds Portfolio Ratios

| Average Spread    | 40 BP |
|-------------------|-------|
| Average Rating    | A+    |
| Modified Duration | 5.49  |
| Yield to Worst    | 4.95% |



### J. Safra Sarasin

#### JSS Sust. Bond - Total Return Global P USD acc

Data as of 30 November 2024 | Source: JSS Investmentfonds Ltd | Page 2 of 2

#### Review

Bonds turned in a decent performance in November, despite the expectations of a more hawkish US monetary policy following the election of Donald Trump and the ongoing strength of the US economy. Expectations of US rate cuts were again adjusted downwards, with the dollar index rising 1.8%. All our sovereign bonds performed well, except Brazil. The Banco Central do Brasil (BCB) had to raise rates again in the hope of supporting the currency and controlling inflation expectations. Australia outperformed the US, as investors moved closer to our forecasts of weaker-than-expected economic activity and lower inflation. European sovereigns also advanced in anticipation of faster-than-expected ECB rate cuts. It also benefitted our exposure to Norway and the UK, where expectations of rate cuts are much lower than in Europe. France was the only exception, given the lack of consensus on the budget and the fall of the government. We have no exposure to French sovereign bonds and a very limited allocation to corporates. Our corporate bonds recorded spread gains, mainly from developed markets, thanks to favourable company-specific events.

#### Outlook

Trump's election has increased uncertainty about future government decisions and monetary policy. The economic impact of deregulation, tariffs, immigration and the budget deficit has yet to be assessed. We expect higher inflation and deficits in the short term, and lower growth in the long term. The US Federal Reserve (Fed) will probably be more cautious about converging too quickly to the neutral rate. Therefore, we maintain a reduced sensitivity to the US dollar curve. The lack of courage to reduce budget deficits in many countries should increase risk premiums. Sovereign bonds from fiscally and financially sound countries should be favoured, such as Australia and Norway, whose latest economic data were favourable for bonds. Their central banks have yet to cut rates, despite economic data in line with their targets. The monetary pivot is within reach. Currencies from emerging countries are likely to be volatile on any tariff news. Brazil's solid external situation and recent rate hikes investors should ultimately benefit the currency once fiscal concerns have dissipated.

#### Legal notices - Edition Switzerland:

Information for investors in Switzerland: This publication is marketing material for an investment, which has been prepared solely for the information and exclusive use of the recipient in Switzerland. The articles of incorporation as well as the annual and semi-annual reports, prospectus (all in German or English) and/or key information document (KID) are generally (in German, French, Italian, English) available free of charge from J. Safra Sarasin Investmentfonds Ltd. or at https://jsafrasarasin.com/content/jsafrasarasin/language-masters/de/products/funds-list.html The statements in this document neither can be interpreted as investment, tax or other advice nor do they constitute an offer nor an invitation to buy shares of the Sub-Fund, and do not replace individual advice and risk disclosure by a qualified financial, legal and/or tax advisor.

JSS Investmentfonds SICAV is a UCITS organised as an open-ended investment company (société d'investissement à capital variable – "SICAV") under the law of Luxembourg (the "Fund"), and is regulated by the Commission de Surveillance du Secteur Financier ("CSSF"). The investment described in this document is a sub-fund of JSS Investmentfonds SICAV (the "Sub-Fund"). Potential investors should consult the key information document (KID), the prospectus and all legally relevant local offering documents before making any investment and, in particular, inform themselves comprehensively about the risks associated with the Sub-Fund. Detailed information about risks and rewards is available in the prospectus or KID of the share classes of the Sub-Fund. Past performance is not indicative of current or future performance.

Performance was calculated on the basis of the net asset value and, if applicable, the reinvested gross dividend. When calculating the performance, all costs charged to the Fund and Sub-Fund were taken into account in order to obtain a net performance. The performance shown does not include (if and where applicable) any commissions and costs incurred at investor level on subscription and redemption of shares. Additional commissions, costs and taxes incurred at investor level have a negative impact on performance. Investments in foreign currencies involve a currency risk, as the return in the investor's currency may be higher or lower due to exchange rate fluctuations. The value of the investor's investment may therefore, as well as for other reasons, increase or decrease. Therefore, there is no guarantee that investors will receive back the full amount of their invested capital upon redemption.

The issuer of this factsheet is not in a position to provide details of any one-off or recurring commissions paid to the bank / by the bank and / or to the fund broker / by the fund broker in connection with this Sub-Fund. Source of performance data: J. Safra Sarasin Investmentfonds AG, Datastream & SIX. All views and forecasts are based on the best of the issuer's knowledge and belief at the time of publication and are subject to change without notice. As some of the information in this publication has been obtained from third parties, the accuracy, completeness and correctness of the information contained in this publication cannot be guaranteed. The list of countries where the Sub-Fund is registered can be obtained from J. Safra Sarasin Investmentfonds Ltd., which may decide to terminate the arrangements made for the marketing of the Fund or Sub-Fund in any given country. Persons domiciled, resident or located in the U.S. or having U.S. citizenship are not permitted to hold shares of the Sub-Fund and it is prohibited to publicly offer, issue or sell these shares to persons domiciled, resident or located in the U.S. or having U.S. citizenship. © J. Safra Sarasin