

J. Safra Sarasin



JSS Sust. Bond - Total Return Global P CHF acc hedged

Data as of 31 October 2024 | Source: JSS Investmentfonds Ltd | Page 1 of 2

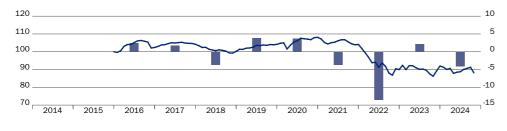
Fund Portrait

The JSS Sustainable Bond - Total Return Global aims to realise medium- to long-term asset growth using a total return approach. To achieve this the sub-fund invests globally (including in emerging markets) in debt securities denominated in any currency.

It will also systematically integrate financially-material ESG aspects throughout the entire investment process, in order to avoid controversial exposures, mitigate ESG risks and harness opportunities. Investments that are not in USD-denominated assets are largely hedged against the USD. In addition, the sub-fund can invest in securities with non-investment grade rating. However, no investments are

permitted in securities with a credit rating lower than BB- (Standard & Poor's) or Ba3 (Moody's). The Sub-Fund is actively managed without replicating any benchmark. The Sub-Fund is managed without reference to any benchmark.

Net Performance (in CHF) as of 31.10.2024



left scale: right scale, annual performance in %:

Performance indexed Fund

| | 1 Month | 3 Months | YTD | 1 year | 3 years p.a. | 5 years p.a. 10 | years p.a. |
|------|---------|----------|--------|--------|--------------|-----------------|------------|
| Fund | -3.45% | -2.14% | -4.16% | 2.22% | -5.51% | -3.27% | n.a. |
| BM | n.a. | n.a. | n.a. | n.a. | n.a. | n.a. | n.a. |

| | 2023 | 2022 | 2021 | 2020 | 2019 | Since Inception |
|------|-------|---------|--------|-------|-------|--------------------|
| Fund | 2.19% | -13.56% | -3.69% | 3.79% | 3.91% | -11.94% |
| BM | n.a. | n.a. | n.a. | n.a. | n.a. | n.a. |

Past performance does not guarantee future returns. The performance shown does not take account of any commissions and costs charged when subscribing and redeeming units.

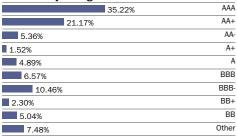
Top Ten Holdings

| 1.000% Australia 21.11.31 | 5.84% |
|---------------------------|-------|
| 1.750% USA 15.11.29 | 5.42% |
| 1.000% Australia 21.12.30 | 5.12% |
| 0.875% USA 15.11.30 | 4.37% |
| 1.250% USA 30.06.28 | 4.09% |

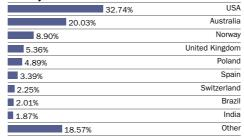
| 0.250% UK 31.07.31 | 3.72% |
|---------------------------|-------|
| 1.250% Australia 21.05.32 | 3.38% |
| 1.375% USA 15.11.31 | 3.36% |
| 2.500% Australia 21.05.30 | 2.98% |
| 3.750% Australia 21.04.37 | 2.95% |

Top 10 positions: 41.23%


Allocation by Rating



Country Allocation



Risk and reward profile



The risk and reward category shown is based on historical data and can not be used as a reliable indicator of the future risk profile of the fund. The classification of the fund may change over time and is not a guarantee.

Fund Overview

| Net asset value per share | 88.06 |
|---------------------------|-------------------------------|
| Fund size in millions | 229.89 |
| Investment company | J. Safra Sarasin Fund |
| Mar | nagement (Luxembourg) S.A. |
| Depositary | CACEIS Investor Service |
| | Bank S.A., Luxembourg |
| Portfolio management | Bank J. Safra Sarasin AG, |
| | Genf |
| Portfolio manager | Vincent Rossier, |
| | Gary Girault |
| Domicile of fund | Luxembourg |
| ISIN code | LU1332516852 |
| Swiss SecNo. | 30 704 770 |
| Bloomberg | JSBTPAC LX |
| Launch date Share class | 30 December 2015 |
| Launch date Sub-Fund | 30 December 2015 |
| End of fiscal year | June |
| Ongoing charges* | 1.29% |
| Management fee | 1.00% |
| Reference currency | CHF |
| Dividend payment | none (reinvesting) |
| Sales fee | max. 3.00% |
| Exit charge | 0.0% |
| Legal structure | SICAV |
| Benchmark (BM) No | o representative benchmark |
| availa | ble for this fund share class |
| SFDR classification | Article 8 |

*The costs of managing the sub-fund are calculated quarterly in arrears and may vary. Detailed information on these costs and any additional costs can be found in the Sales Prospectus / KID.

Settlement Details

| Subscriptions/Redemptions | daily |
|---------------------------|-----------|
| Notice Period subs/reds | n.a. |
| Settlement subs / reds | T+2 / T+3 |
| Order cut-off (CET) | 12:00 |
| Swing Pricing | yes |
| Min. Initial Investment | n.a. |

| Statistical Ratios | Fund |
|--------------------|-------|
| Volatility | 7.32% |
| | |

The statistical ratios are calculated on the basis of the previous months (36 months, basis CHF). Risk-free interest rate: 0.71%

Bonds Portfolio Ratios

| Average Spread | 40 BP |
|-------------------------------|-------|
| Average Rating | A+ |
| Modified Duration | 5.63 |
| Yield to Worst ⁽¹⁾ | 5.14% |

(1)Yield in the base currency of the funds



J. Safra Sarasin

JSS Sust. Bond - Total Return Global P CHF acc hedged

Data as of 31 October 2024 | Source: JSS Investmentfonds Ltd | Page 2 of 2

Review

The bond market recorded its worst performance in two years, amid growing likelihood of a Trump victory and a Republican sweep. Disinflation progress across G10 countries, particularly in services, and geopolitical risk were largely disregarded during the month. Real interest and breakeven rates rose significantly across the board and curves flattened. Against this backdrop, US Treasuries fell the most, with fewer than two rate cuts currently expected until the end of the year. US economic data continued to exceed expectations. We reduced our duration on USTs several months before the election, and focused on attractive curves with only a very few rate cuts priced-in (Australia, Norway). The result was not quite as expected, as correlation with the US rates remained very high, despite the publication of bond-friendly economic data. UK gilts also struggled from the announcement of an inflationary budget and additional borrowing. Europe held up relatively better, thanks to the ECB 25 bps cuts and the slowdown in business activity. Our corporate bonds posted some spread gains, with most of the spread tightening coming from the US.

Outlook

Global economic data took a back seat in the run-up to the US elections, with investors reluctant to increase duration risk. Trump's victory will pave the way for deregulation, lower taxes and tariffs on imported goods. This should ultimately lead to higher prices, less efficient production and weaker long-term growth. The high budget deficit and heavy government financing will persist. We are maintaining a relatively low duration on the US curve (3.2 years on average) as we await clarification of government policies. We prefer attractive, fiscally sound countries whose rates have mostly risen by sympathy with the US (Australia, Norway). Economic activity in Australia continues to slow down, while inflation is now within target range. Markets now pricing a shallower Bank of England cutting cycle and elevated fiscal risk, risk is tilted toward lower yields. Latin America should eventually benefit from greater clarity post-US election. Growth in Mexico has held up well, and core inflation continues to fall. We also expect Brazil to announce spending cuts soon. We consider credit to be too expensive, but momentum remains positive.

Legal notices - Edition Switzerland:

Information for investors in Switzerland: This publication is marketing material for an investment, which has been prepared solely for the information and exclusive use of the recipient in Switzerland. The articles of incorporation as well as the annual and semi-annual reports, prospectus (all in German or English) and/or key information document (KID) are generally (in German, French, Italian, English) available free of charge from J. Safra Sarasin Investmentfonds Ltd. or at https://jsafrasarasin.com/content/jsafrasarasin/language-masters/de/products/funds-list.html The statements in this document neither can be interpreted as investment, tax or other advice nor do they constitute an offer nor an invitation to buy shares of the Sub-Fund, and do not replace individual advice and risk disclosure by a qualified financial, legal and/or tax advisor.

JSS Investmentfonds SICAV is a UCITS organised as an open-ended investment company (société d'investissement à capital variable – "SICAV") under the law of Luxembourg (the "Fund"), and is regulated by the Commission de Surveillance du Secteur Financier ("CSSF"). The investment described in this document is a sub-fund of JSS Investmentfonds SICAV (the "Sub-Fund"). Potential investors should consult the key information document (KID), the prospectus and all legally relevant local offering documents before making any investment and, in particular, inform themselves comprehensively about the risks associated with the Sub-Fund. Detailed information about risks and rewards is available in the prospectus or KID of the share classes of the Sub-Fund. Past performance is not indicative of current or future performance.

Performance was calculated on the basis of the net asset value and, if applicable, the reinvested gross dividend. When calculating the performance, all costs charged to the Fund and Sub-Fund were taken into account in order to obtain a net performance. The performance shown does not include (if and where applicable) any commissions and costs incurred at investor level on subscription and redemption of shares. Additional commissions, costs and taxes incurred at investor level have a negative impact on performance. Investments in foreign currencies involve a currency risk, as the return in the investor's currency may be higher or lower due to exchange rate fluctuations. The value of the investor's investment may therefore, as well as for other reasons, increase or decrease. Therefore, there is no guarantee that investors will receive back the full amount of their invested capital upon redemption.

The issuer of this factsheet is not in a position to provide details of any one-off or recurring commissions paid to the bank / by the bank and / or to the fund broker / by the fund broker in connection with this Sub-Fund. Source of performance data: J. Safra Sarasin Investmentfonds AG, Datastream & SIX. All views and forecasts are based on the best of the issuer's knowledge and belief at the time of publication and are subject to change without notice. As some of the information in this publication has been obtained from third parties, the accuracy, completeness and correctness of the information contained in this publication cannot be guaranteed. The list of countries where the Sub-Fund is registered can be obtained from J. Safra Sarasin Investmentfonds Ltd., which may decide to terminate the arrangements made for the marketing of the Fund or Sub-Fund in any given country. Persons domiciled, resident or located in the U.S. or having U.S. citizenship are not permitted to hold shares of the Sub-Fund and it is prohibited to publicly offer, issue or sell these shares to persons domiciled, resident or located in the U.S. or having U.S. citizenship. © J. Safra Sarasin