

# J. Safra Sarasin



## JSS Sust. Bond - Total Return Global M CHF acc hedged

Data as of 31 August 2024 | Source: JSS Investmentfonds Ltd | Page 1 of 2

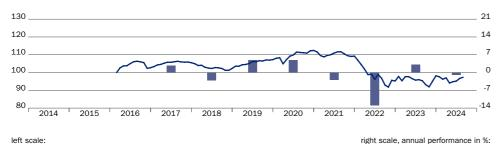
#### **Fund Portrait**

The JSS Sustainable Bond - Total Return Global aims to realise medium- to long-term asset growth using a total return approach. To achieve this the sub-fund invests globally (including in emerging markets) in debt securities denominated in any currency.

It will also systematically integrate financially-material ESG aspects throughout the entire investment process, in order to avoid controversial exposures, mitigate ESG risks and harness opportunities. Investments that are not in USD-denominated assets are largely hedged against the USD. In addition, the sub-fund can invest in securities with non-investment grade rating. However, no investments are permitted in securities with a credit rating lower than BB- (Standard & Poor's) or Ba3 (Moody's).

The Sub-Fund is actively managed without replicating any benchmark. The Sub-Fund is managed without reference to any benchmark.

#### Net Performance (in CHF) as of 31.08.2024



	1 Month	3 Months	YTD	1 year	3 years p.a.	5 years p.a. 10	years p.a.
Fund	0.70%	2.65%	-0.82%	2.13%	-4.49%	-1.80%	n.a.
RM	n a	n a	n a	n a	n a	n a	

	2023	2022	2021	2020	2019	Since Inception
Fund	3.08%	-12.84%	-2.81%	4.80%	4.86%	-1.82%
BM	n.a.	n.a.	n.a.	n.a.	n.a.	n.a.

Past performance does not guarantee future returns. The performance shown does not take account of any commissions and costs charged when subscribing and redeeming units.

#### **Top Ten Holdings**

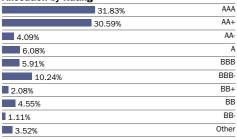
Performance indexed

1.000% Australia 21.11.31	6.52%
1.250% USA 30.06.28	6.37%
1.750% USA 15.11.29	5.91%
3.875% USA 15.08.33	5.65%
1.000% Australia 21.12.30	4.79%

0.875% USA 15.11.30	3.92%
0.250% UK 31.07.31	3.44%
1.250% Australia 21.05.32	3.18%
1.375% USA 15.11.31	3.02%
3.750% Australia 21.04.37	2.87%

Top 10 positions: 45.67%


### Allocation by Rating



#### **Country Allocation**

41.20%	USA
19.28%	Australia
6.43%	Norway
4.92%	Poland
4.09%	United Kingdom
3.48%	Spain
2.52%	India
2.20%	Switzerland
1.81%	Mexico
14.06%	Other

### Risk and reward profile



5

6

7

3

The risk and reward category shown is based on historical data and can not be used as a reliable indicator of the future risk profile of the fund. The classification of the fund may change over time and is not a guarantee.

### **Fund Overview**

i dila Otol tion	
Net asset value per share	98.18
Fund size in millions	255.37
Investment company	J. Safra Sarasin Fund
Mar	agement (Luxembourg) S.A.
Depositary	CACEIS Investor Service
	Bank S.A., Luxembourg
Portfolio management	Bank J. Safra Sarasin AG,
	Genf
Portfolio manager	Vincent Rossier,
	Gary Girault
Domicile of fund	Luxembourg
ISIN code	LU1332518635
Swiss SecNo.	30 710 504
Bloomberg	JSTMCAH LX
Launch date Share class	15 February 2016
Launch date Sub-Fund	30 December 2015
End of fiscal year	June
Total expense ratio*	0.37%
Management fee	0.12%
Reference currency	CHF
Dividend payment	none (reinvesting)
Sales fee	0.0%
Exit charge	0.0%
Legal structure	SICAV
Benchmark (BM) No	representative benchmark
availa	ble for this fund share class
SFDR classification	Article 8

\*The costs of managing the sub-fund are calculated quarterly in arrears and may vary. Detailed information on these costs and any additional costs can be found in the Sales Prospectus / KID.

#### **Settlement Details**

Fund

Subscriptions/Redemptions	daily
Notice Period subs/reds	n.a.
Settlement subs / reds	T+2 / T+3
Order cut-off (CET)	12:00
Swing Pricing	yes
Min. Initial Investment	n.a.

Statistical Ratios	Fund
Volatility	7.07%

The statistical ratios are calculated on the basis of the previous months (36 months, basis CHF). Risk-free interest rate: 0.46%

#### Bonds Portfolio Ratios

Average Spread	37 BP
Average Rating	AA-
Modified Duration	5.70
Yield to Worst <sup>(1)</sup>	4.92%

(1)Yield in the base currency of the funds



# J. Safra Sarasin

## JSS Sust. Bond - Total Return Global M CHF acc hedged

Data as of 31 August 2024 | Source: JSS Investmentfonds Ltd | Page 2 of 2

#### Review

Bond markets rallied for the fourth consecutive month, boosted by weaker US job reports. As fears of a slowdown grew, investors priced more aggressive cuts from the US Federal Reserve, as Chair Powell reinforced expectations of a forthcoming rate cut. Against this backdrop, our focus on sovereign bonds and curve steepening continued to perform well. Our curve selection was also favourable, with the US dollar, Norwegian crown, Australian dollar, Mexican peso and Polish zloty among the best performers. The sterling and Brazil curves were disappointing. The former saw rates rise on improved economic data and the strength in manufacturing PMI. The latter was affected by fiscal fears and the risk of a rate hike. We took profits on US Treasuries and reinvested them in UK and German sovereign bonds. The Bank of Japan hiked rates on July 31, exacerbating the unwinding of carry trades and pressuring emerging currencies. We took some profits on short positions in Japanese government bonds. Corporate bonds delivered decent carry.

#### Outlook

The Fed is gradually shifting its focus from inflation to the labour market, with the first Fed rate cut expected in September. US duration has clearly outperformed in recent months, moving in tandem with growing expectations of rate cuts converging towards a neutral rate of 3.5% at the end of 2025. This is in line with a soft landing scenario. At current levels, we feel comfortable with a more neutral duration in US Treasuries, but would consider adding duration again if rates rise materially. We continue to look for macroeconomic opportunities where the central banks' pivot from inflation to growth is incomplete, namely the Australian, British and Norwegian curves. We think progress on inflation will see investors add in cuts to the front end. The yen has recently returned to net long positions again, suggesting that yen carry trades have mostly unwound. This should support the Brazilian real and Mexican peso, despite ongoing political concerns. Demand for corporate bonds is high, pushing spreads to levels we are not comfortable with. However, rate cuts should support credit performance.

### Legal notices - Edition Switzerland:

Information for investors in Switzerland: This publication is marketing material for an investment, which has been prepared solely for the information and exclusive use of the recipient in Switzerland. The articles of incorporation as well as the annual and semi-annual reports, prospectus (all in German or English) and/or key information document (KID) are generally (in German, French, Italian, English) available free of charge from J. Safra Sarasin Investmentfonds Ltd. or at https://jsafrasarasin.com/content/jsafrasarasin/language-masters/de/products/funds-list.html The statements in this document neither can be interpreted as investment, tax or other advice nor do they constitute an offer nor an invitation to buy shares of the Sub-Fund, and do not replace individual advice and risk disclosure by a qualified financial, legal and/or tax advisor.

JSS Investmentfonds SICAV is a UCITS organised as an open-ended investment company (société d'investissement à capital variable – "SICAV") under the law of Luxembourg (the "Fund"), and is regulated by the Commission de Surveillance du Secteur Financier ("CSSF"). The investment described in this document is a sub-fund of JSS Investmentfonds SICAV (the "Sub-Fund"). Potential investors should consult the key information document (KID), the prospectus and all legally relevant local offering documents before making any investment and, in particular, inform themselves comprehensively about the risks associated with the Sub-Fund. Detailed information about risks and rewards is available in the prospectus or KID of the share classes of the Sub-Fund. Past performance is not indicative of current or future performance.

Performance was calculated on the basis of the net asset value and, if applicable, the reinvested gross dividend. When calculating the performance, all costs charged to the Fund and Sub-Fund were taken into account in order to obtain a net performance. The performance shown does not include (if and where applicable) any commissions and costs incurred at investor level on subscription and redemption of shares. Additional commissions, costs and taxes incurred at investor level have a negative impact on performance. Investments in foreign currencies involve a currency risk, as the return in the investor's currency may be higher or lower due to exchange rate fluctuations. The value of the investor's investment may therefore, as well as for other reasons, increase or decrease. Therefore, there is no guarantee that investors will receive back the full amount of their invested capital upon redemption.

The issuer of this factsheet is not in a position to provide details of any one-off or recurring commissions paid to the bank / by the bank and / or to the fund broker / by the fund broker in connection with this Sub-Fund. Source of performance data: J. Safra Sarasin Investmentfonds AG, Datastream & SIX. All views and forecasts are based on the best of the issuer's knowledge and belief at the time of publication and are subject to change without notice. As some of the information in this publication has been obtained from third parties, the accuracy, completeness and correctness of the information contained in this publication cannot be guaranteed. The list of countries where the Sub-Fund is registered can be obtained from J. Safra Sarasin Investmentfonds Ltd., which may decide to terminate the arrangements made for the marketing of the Fund or Sub-Fund in any given country. Persons domiciled, resident or located in the U.S. or having U.S. citizenship are not permitted to hold shares of the Sub-Fund and it is prohibited to publicly offer, issue or sell these shares to persons domiciled, resident or located in the U.S. or having U.S. citizenship. © J. Safra Sarasin