

J. Safra Sarasin



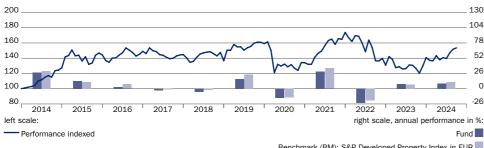
JSS Sust. Equity - Real Estate Global C EUR acc

Data as of 30 September 2024 | Source: JSS Investmentfonds Ltd | Page 1 of 2

The JSS Sustainable Equity - Real Estate Global aims to deliver long-term capital growth. To achieve this, the sub-fund invests globally in equities and equity securities (e.g. REITs) of companies which are primarily active in the real estate sector and that contribute to a sustainable economy.

The Sub-Fund is actively managed without replicating any benchmark. However, the Sub-Fund is managed with reference to S&P Developed Property NR Index EUR (the "Benchmark").

Net Performance (in EUR) as of 30.09.2024



Benchmark (BM): S&P Developed Property Index in EUR

	1 Month	3 Months	YTD	1 year	3 years p.a.	5 years p.a. 10	years p.a.
Fund	1.13%	9.97%	9.08%	21.41%	-0.98%	-0.78%	2.91%
BM	2.10%	11.70%	11.35%	22.87%	1.89%	1.56%	5.75%

	2023	2022	2021	2020	2019	Since Inception
Fund	7.56%	-24.70%	29.67%	-15.77%	16.42%	50.01%
BM	6.89%	-20.29%	34.95%	-14.64%	24.12%	97.77%

Past performance does not guarantee future returns. The performance shown does not take account of any commissions and costs charged when subscribing and redeeming units.

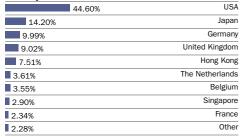
Top Ten Holdings

Prologis Inc	8.50%
Vonovia SE	5.43%
Mitsui Fudosan	4.77%
Mitsubishi Estate	4.53%
LEG Immobilien	4.43%

Healthpeak Properties Inc	4.38%
Derwent London	3.82%
Nipoon Prologis Reit	3.66%
CTP BR RG	3.57%
Link Real Estate Trust	3.56%

Top 10 positions: 46.65%

Country Allocation



Sector Allocation			
47.19%	Special Situation		
28.49%	Cash Harvest		
20.09%	Defensive Franchise		
4 23%	Strategic Holdings		

The risk and reward category shown is based on historical data and can not be used as a reliable indicator of the future risk profile of the fund. The classification of the fund may change over time and is not a guarantee.

Fund Overview

Net asset value per shar	e 172.51
Fund size in millions	29.75
Investment company	J. Safra Sarasin Fund
M	anagement (Luxembourg) S.A.
Depositary	CACEIS Investor Service
	Bank S.A., Luxembourg
Portfolio management	AM Property, Sarasin &
	Partners LLP, London
Portfolio manager	Raymond Lahaut
Domicile of fund	Luxembourg
ISIN code	LU0950592872
Swiss SecNo.	21 791 508
Bloomberg	SARRESC LX
Launch date Share class	10 October 2013
Launch date Sub-Fund	2 April 2007
End of fiscal year	June
Ongoing charges*	1.33%
Management fee	1.00%
Reference currency	EUR
Dividend payment	none (reinvesting)
Sales fee	max. 3.00%
Exit charge	0.0%
Legal structure	SICAV
Benchmark (BM) as liste	d S&P Developed Property
in the prospectus	Index in EUR
SFDR classification	Article 8

*The costs of managing the sub-fund are calculated quarterly in arrears and may vary. Detailed information on these costs and any additional costs can be found in the Sales Prospectus / KID.

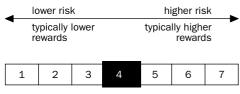
Settlement Details

Subscriptions/Redemptions	daily
Notice Period subs/reds	n.a.
Settlement subs / reds	T+2 / T+2
Order cut-off (CET)	12:00
Swing Pricing	yes
Min. Initial Investment	n.a.

Statistical Ratios	Fund	Benchmark	
Volatility	17.70%	16.98%	
Beta	1.02	n.a.	
Sharpe Ratio	-0.19	-0.03	
Information Ratio	-0.87	n.a.	
Tracking Error	3.29%	n.a.	

The statistical ratios are calculated on the basis of the previous months (36 months, basis EUR). Riskfree interest rate: 2.40%

Risk and reward profile





J. Safra Sarasin

JSS Sust. Equity - Real Estate Global C EUR acc

Data as of 30 September 2024 | Source: JSS Investmentfonds Ltd | Page 2 of 2

Review

Central banks started lowering interest rates as economic data indicated softening inflation in the US and Europe. As lower interest rates are beneficial for listed real estate companies, the sector had a solid quarter. Although the real estate investment trust (REIT) subsector still lags the general equity market, the subsector is now positive for the year for date. Solid first-half financial results and cuts to interest rates by central banks resulted in a strong quarter for listed real estate firms. The portfolio returned close to 10% during the period. However, although the absolute return was strong, the portfolio underperformed its benchmark. The underperformance was mainly due to our overweight to Japanese real estate companies. Japan's ruling party's leadership race was won by Shigeru Ishiba. The new prime minister is seen as an advocate for higher interest rates and his win led to a sharp fall in Japanese real estate stocks. On the positive side, our overweight on interest-rate-sensitive real estate companies was favourable, notably German residential companies and Tower REITs.

Outlook

The real estate sector appears to have turned a corner. Operationally, most real estate subsectors have performed relatively well during the last few years, but net asset values have been under pressure. It seems that this has now bottomed out and companies can start rebuilding NAVs in the coming years. A big help for firms would be lower interest rates. Although a lower rate environment has been delayed due to persistent high inflation so far this year, the outlook is improving. Most central banks are expected to have cut rates in the second half of this year, and then into 2025.



Benchmark Disclaimer

The "[INDEX]" is a product of S&P Dow Jones Indices LLC or its affiliates ("SPDJI") and [Third Party Licensor], and has been licensed for use by [Licensee]. Standard & Poor's® and S&P® are registered trademarks of Standard & Poor's Financial Services LLC ("S&P"); Dow Jones® is a registered trademark of Dow Jones Trademark Holdings LLC ("Dow Jones"); [Third Party Licensor Trademarks] are trademarks of the [Third Party Licensor] and these trademarks have been licensed for use by SPDJI and sublicensed for certain purposes by [Licensee]. [Licensee's Product(s)] is not sponsored, endorsed, sold or promoted by SPDJI, Dow Jones, S&P, their respective affiliates, or [Third Party Licensor] and none of such parties make any representation regarding the advisability of investing in such product(s) nor do they have any liability for any errors, omissions, or interruptions of the [Index].

Legal notices - Edition Switzerland:

Information for investors in Switzerland: This publication is marketing material for an investment, which has been prepared solely for the information and exclusive use of the recipient in Switzerland. The articles of incorporation as well as the annual and semi-annual reports, prospectus (all in German or English) and/or key information document (KID) are generally (in German, French, Italian, English) available free of charge from J. Safra Sarasin Investmentfonds Ltd. or at https://jsafrasarasin.com/content/jsafrasarasin/language-masters/de/products/funds-list.html The statements in this document neither can be interpreted as investment, tax or other advice nor do they constitute an offer nor an invitation to buy shares of the Sub-Fund, and do not replace individual advice and risk disclosure by a qualified financial, legal and/or tax advisor.

JSS Investmentfonds SICAV is a UCITS organised as an open-ended investment company (société d'investissement à capital variable – "SICAV") under the law of Luxembourg (the "Fund"), and is regulated by the Commission de Surveillance du Secteur Financier ("CSSF"). The investment described in this document is a sub-fund of JSS Investmentfonds SICAV (the "Sub-Fund"). Potential investors should consult the key information document (KID), the prospectus and all legally relevant local offering documents before making any investment and, in particular, inform themselves comprehensively about the risks associated with the Sub-Fund. Detailed information about risks and rewards is available in the prospectus or KID of the share classes of the Sub-Fund. Past performance is not indicative of current or future performance. Performance was calculated on the basis of the net asset value and, if applicable, the reinvested gross dividend. When calculating the performance, all costs charged to the Fund and Sub-Fund were taken into account in order to obtain a net performance. The performance shown does not include (if and where applicable) any commissions and costs incurred at investor level on subscription and redemption of shares. Additional commissions, costs and taxes incurred at investor level have a negative impact on performance.

Investments in foreign currencies involve a currency risk, as the return in the investor's currency may be higher or lower due to exchange rate fluctuations. The value of the investor's investment may therefore, as well as for other reasons, increase or decrease. Therefore, there is no guarantee that investors will receive back the full amount of their invested capital upon redemption.

The issuer of this factsheet is not in a position to provide details of any one-off or recurring commissions paid to the bank / by the bank and / or to the fund broker / by the fund broker in connection with this Sub-Fund. Source of performance data: J. Safra Sarasin Investmentfonds AG, Datastream & SIX. All views and forecasts are based on the best of the issuer's knowledge and belief at the time of publication and are subject to change without notice. As some of the information in this publication has been obtained from third parties, the accuracy, completeness and correctness of the information contained in this publication cannot be guaranteed. The list of countries where the Sub-Fund is registered can be obtained from J. Safra Sarasin Investmentfonds Ltd., which may decide to terminate the arrangements made for the marketing of the Fund or Sub-Fund in any given country. Persons domiciled, resident or located in the U.S. or having U.S. citizenship are not permitted to hold shares of the Sub-Fund and it is prohibited to publicly offer, issue or sell these shares to persons domiciled, resident or located in the U.S. or having U.S. citizenship. © J. Safra Sarasin