

J. Safra Sarasin



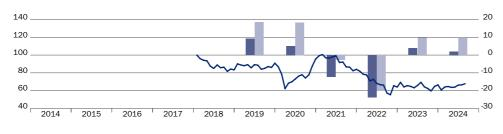
JSS Sust. Equity - Systematic Emerging Markets C USD dist

Data as of 31 August 2024 | Source: JSS Investmentfonds Ltd | Page 1 of 2

Fund Portrait

The JSS Sustainable Equity - Systematic Emerging Markets aims to deliver long-term capital growth. To achieve this, the sub-fund invests globally in the equity of companies connected to emerging markets. It will also systematically integrate financially-material ESG aspects throughout the entire investment process, in order to avoid controversial exposures, mitigate ESG risks and harness opportunities, while aiming to achieve an above-average ESG profile. "Emerging markets" are generally defined as the markets of countries that are developing into modern industrial economies and therefore have high growth potential but also increased risk. The Sub-Fund is actively managed without replicating any benchmark. However, the Sub-Fund is managed with reference to MSCI Emerging Markets NR Index USD (the "Benchmark").

Net Performance (in USD) as of 31.08.2024



left scale: Performance indexed right scale, annual performance in %:

Benchmark (BM): MSCI Emerging Markets NR Index USD

	1 Month	3 Months	YTD	1 year	3 years p.a.	5 years p.a. 10	years p.a.
Fund	2.04%	5.91%	2.02%	5.38%	-9.75%	-4.20%	n.a.
BM	1.61%	5.94%	9.55%	15.07%	-3.06%	4.79%	n.a.

	2023	2022	2021	2020	2019	Since Inception
Fund	3.81%	-23.73%	-12.16%	5.13%	9.12%	-28.33%
BM	9.83%	-20.09%	-2.54%	18.31%	18.44%	10.28%

Past performance does not guarantee future returns. The performance shown does not take account of any commissions and costs charged when subscribing and redeeming units.

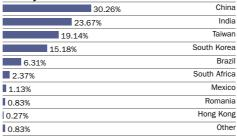
Top Ten Holdings

Taiwan Semiconductor Manufac.	9.07%
Tencent Holdings	5.52%
Samsung Electronics	4.07%
Infosys Ltd	1.91%
Asian Paints Ltd	1.61%

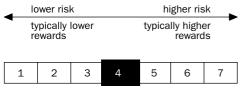
Hanwha Solutions Corporation	1.48%
Tata Consultancy Serv. Ltd	1.45%
Weg SA	1.33%
LG Chem Ltd	1.26%
LG Chem	1.21%

Top 10 positions: 28.91%

Country Allocation



Risk and reward profile



The risk and reward category shown is based on historical data and can not be used as a reliable indicator of the future risk profile of the fund. The classification of the fund may change over time and is not a guarantee.

Fund Overview

Net asset value per share	71.67		
Fund size in millions	35.56		
Investment company	J. Safra Sarasin Fund		
Mana	agement (Luxembourg) S.A.		
Depositary	CACEIS Investor Service		
	Bank S.A., Luxembourg		
Portfolio management	AM Equities,		
	Bank J. Safra Sarasin Ltd		
Portfolio manager	Mathilde Franscini		
Domicile of fund	Luxembourg		
ISIN code	LU1732170136		
Swiss SecNo.	39 415 177		
Bloomberg	JSSECUD LX		
Launch date Share class	2 January 2018		
Launch date Sub-Fund	5 June 1996		
End of fiscal year	June		
Ongoing charges*	1.40%		
Management fee	1.00%		
Reference currency	USD		
Dividend payment 2023	USD 0.00		
Last dividend payment	October		
Sales fee	max. 3.00%		
Exit charge	0.0%		
Legal structure	SICAV		
Benchmark (BM) as listed	MSCI Emerging Markets		
in the prospectus	NR Index USD		
SFDR classification	Article 8		

*The costs of managing the sub-fund are calculated quarterly in arrears and may vary. Detailed information on these costs and any additional costs can be found in the Sales Prospectus / KID.

Settlement Details

Subscriptions/Redemptions	daily
Notice Period subs/reds	T-1 / T-1
Settlement subs / reds	T+2 / T+3
Order cut-off (CET)	12:00
Swing Pricing	yes
Min. Initial Investment	n.a.

Statistical Ratios	Fund	Benchmark
Volatility	20.35%	17.34%
Beta	1.15	n.a.
Sharpe Ratio	-0.64	-0.37
Information Ratio	-1.41	n.a.
Tracking Error	4.74%	n.a.

The statistical ratios are calculated on the basis of the previous months (36 months, basis USD). Riskfree interest rate: 3.35%



J. Safra Sarasin

JSS Sust. Equity - Systematic Emerging Markets C USD dist

Data as of 31 August 2024 | Source: JSS Investmentfonds Ltd | Page 2 of 2

Review

Over the course of August, emerging markets equities returned 1.6% in US dollar terms, underperforming itheir global counterparts. Global equity markets experienced a sharp downturn as the US labour data release in the beginning of the month turned weaker than expected, and recovered quickly over the following weeks with ISM Service remaining solid and signals on rate cut policy from Powell, and ended the month positively. Emerging Markets equities broadly followed similar rhythm. In terms of regions, Brazil (+6.7%) and Taiwan (+3.4%) outperformed. Mexico (-5.6%) strongly underperformed and South Korea (-2.2%) was another weak spot as Samsung losing 9% over the month. Healthcare (+5.8%) and telecoms (+3.4%) outperformed, manufacturing related sectors like materials (-2.5%) and industrials (-0.2%) were the weak spots. The strategy outperformed its benchmark over the month. Selection in China contributed negatively, and was offset by positive selection effect from Taiwan, India, and South Korea equities. Allocation to Brazil and South Africa equities contributed positively.

Outlook

Due to a purely systematic investment process, assessments of developments in individual stocks or market trends do not influence the current and future composition of the portfolio. The investment policy is defined by three investment pillars: the Bank J. Safra Sarasin Sustainable Investment Universe, a rule based methodology for selecting quality, growth emerging market equities with positive analyst earnings estimate revisions, and a custom geography-sector risk bucketing approach.



Benchmark Disclaimer

Companies Inc. ("S&P") and is licensed for use by {Licensee}. Neither MSCI, S&P nor any other party involved in making or compiling the GICS or any GICS classifications makes any express or implied warranties or representations with respect to such standard or classification (or the results to be obtained by the use thereof), and all such parties hereby expressly disclaim all warranties of originality, accuracy, completeness, merchantability or fitness for particular purpose with respect to any of such standard or classification. Without limiting any of the foregoing, in no event shall MSCI, S&P, any of their affiliates or any third party involved in making or compiling the GICS or any GICS classifications have any liability for any direct, indirect, special, punitive, consequential or any other damages (including lost profits) even if notified of the possibility of such damages. particular purpose with respect to any of such standard or classification. Without limiting any of the foregoing, in no event shall MSCI, S&P, any of their affiliates or any third party involved in making or compiling the GICSor any GICS classifications have any liability for any direct, indirect, special, punitive, consequential or any other damages (including lost profits) even if notified of the posibility of such damages.

Legal notices - Edition Switzerland:

Information for investors in Switzerland: This publication is marketing material for an investment, which has been prepared solely for the information and exclusive use of the recipient in Switzerland. The articles of incorporation as well as the annual and semi-annual reports, prospectus (all in German or English) and/or key information document (KID) are generally (in German, French, Italian, English) available free of charge from J. Safra Sarasin Investmentfonds Ltd. or at https://jsafrasarasin.com/content/jsafrasarasin/language-masters/de/products/funds-list.html The statements in this document neither can be interpreted as investment, tax or other advice nor do they constitute an offer nor an invitation to buy shares of the Sub-Fund, and do not replace individual advice and risk disclosure by a qualified financial, legal and/or tax advisor.

JSS Investmentfonds SICAV is a UCITS organised as an open-ended investment company (société d'investissement à capital variable – "SICAV") under the law of Luxembourg (the "Fund"), and is regulated by the Commission de Surveillance du Secteur Financier ("CSSF"). The investment described in this document is a sub-fund of JSS Investmentfonds SICAV (the "Sub-Fund"). Potential investors should consult the key information document (KID), the prospectus and all legally relevant local offering documents before making any investment and, in particular, inform themselves comprehensively about the risks associated with the Sub-Fund. Detailed information about risks and rewards is available in the prospectus or KID of the share classes of the Sub-Fund. Past performance is not indicative of current or future performance. Performance was calculated on the basis of the net asset value and, if applicable, the reinvested gross dividend. When calculating the performance, all costs charged to the Fund and Sub-Fund were taken into account in order to obtain a net performance. The performance shown does not include (if and where applicable) any commissions and costs incurred at investor level on subscription and redemption of shares. Additional commissions, costs and taxes incurred at investor level have a negative impact on performance.

Investments in foreign currencies involve a currency risk, as the return in the investor's currency may be higher or lower due to exchange rate fluctuations. The value of the investor's investment may therefore, as well as for other reasons, increase or decrease. Therefore, there is no guarantee that investors will receive back the full amount of their invested capital upon redemption.

The issuer of this factsheet is not in a position to provide details of any one-off or recurring commissions paid to the bank / by the bank and / or to the fund broker / by the fund broker in connection with this Sub-Fund. Source of performance data: J. Safra Sarasin Investmentfonds AG, Datastream & SIX. All views and forecasts are based on the best of the issuer's knowledge and belief at the time of publication and are subject to change without notice. As some of the information in this publication has been obtained from third parties, the accuracy, completeness and correctness of the information contained in this publication cannot be guaranteed. The list of countries where the Sub-Fund is registered can be obtained from J. Safra Sarasin Investmentfonds Ltd., which may decide to terminate the arrangements made for the marketing of the Fund or Sub-Fund in any given country. Persons domiciled, resident or located in the U.S. or having U.S. citizenship are not permitted to hold shares of the Sub-Fund and it is prohibited to publicly offer, issue or sell these shares to persons domiciled, resident or located in the U.S. or having U.S. citizenship. © J. Safra Sarasin