

# J. Safra Sarasin



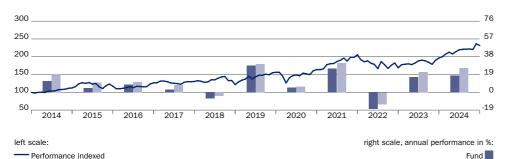
# JSS Sust. Equity - Global Climate 2035 P EUR dist

Data as of 31 December 2024 | Source: JSS Investmentfonds Ltd | Page 1 of 2

#### **Fund Portrait**

The JSS Sustainable Equity - Global Climate 2035 seeks to achieve long-term capital appreciation through global investments in equities of companies contributing to a carbon-neutral outcome. The objective is to reduce the carbon footprint (claims on carbon emissions per million USD invested) over time until it reaches net-zero by 2035 in line with J. Safra Sarasin's Climate Pledge. To this end, the fund will invest in «Green Champions», companies enabling substantial emissions reduction through innovative solutions,  $and\ {\tt `Climate Pledgers"}, companies\ on\ a\ temperature\ trajectory\ below\ 2°C, in\ line\ with\ the\ Paris\ Agreement.$ The portfolio will be below 2°C at all times, have at least 20% exposure to green revenues, and no exposure to stranded assets. The Sub-Fund is actively managed without replicating any benchmark. However, the Sub-Fund is managed with reference to MSCI World Climate Paris Aligned Net Return (the "Benchmark").

### Net Performance (in EUR) as of 31.12.2024



Benchmark (BM): MSCI World Climate Paris Aligned Net Return

	1 Month	3 Months	YTD	1 year	3 years p.a.	5 years p.a. 10	0 years p.a.
Fund	-2.11%	4.40%	17.79%	17.79%	4.04%	8.18%	7.51%
BM	-0.69%	6.78%	26.00%	26.00%	10.19%	13.28%	11.82%

	2023	2022	2021	2020	2019	Since Inception
Fund	16.35%	-17.82%	25.22%	5.03%	28.38%	170.33%
BM	21.73%	-12.78%	31.07%	6.37%	29.98%	433.96%

Past performance does not guarantee future returns. The performance shown does not take account of any commissions and costs charged when subscribing and redeeming units.

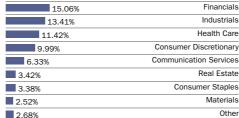
**Sector Allocation** 

Country	Allocation

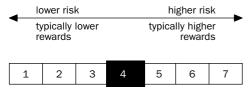
Performance indexed

Country Allocation		
	75.86%	USA
5.55%		Canada
3.74%		Japan
3.05%		The Netherlands
2.62%		Belgium
2.58%		Sweden
2.56%		France
1.44%		United Kingdom
1.12%		China
1.48%		Other

## Inform.Technology 15.06%



### Risk and reward profile



The risk and reward category shown is based on historical data and can not be used as a reliable indicator of the future risk profile of the fund. The classification of the fund may change over time and is not a guarantee.

#### **Fund Overview**

Net asset value per sh	are 269.97
Fund size in millions	104.47
Investment company	J. Safra Sarasin Fund
	Management (Luxembourg) S.A
Depositary	CACEIS Investor Service
	Bank S.A., Luxembourg
Portfolio management	AM Equities
	Bank J. Safra Sarasin Ltd
Portfolio manager	Barbara Janosi
	Andreas Nigg
Domicile of fund	Luxembourg
ISIN code	LU0097427784
Swiss SecNo.	720 685
Bloomberg	SARVALS L
Launch date Share cla	ss 1 June 1999
Launch date Sub-Fund	1 June 1999
End of fiscal year	June
Ongoing charges*	1.79%
Management fee	1.50%
Reference currency	EUF
Dividend payment 202	4 EUR 0.00
Last dividend payment	Octobe
Sales fee	max. 3.00%
Exit charge	0.0%
Legal structure	SICA
Benchmark (BM) M	SCI World Climate Paris Aligned
	Net Return**

\*\*new since 01.11.2023; before MSCI World NR Index

\*The costs of managing the sub-fund are calculated quarterly in arrears and may vary. Detailed information on these costs and any additional costs can be found in the Sales Prospectus / KID.

Article 9

### **Settlement Details**

SFDR classification

Subscriptions/Redemptions	daily
Notice Period subs/reds	n.a.
Settlement subs / reds	T+2 / T+2
Order cut-off (CET)	12:00
Swing Pricing	yes
Min. Initial Investment	n.a.

Statistical Ratios	Fund	Benchmark
Volatility	14.50%	14.27%
Beta	0.99	n.a.
Sharpe Ratio	0.12	0.56
Information Ratio	-1.99	n.a.
Tracking Error	3.09%	n.a.

The statistical ratios are calculated on the basis of the previous months (36 months, basis EUR). Riskfree interest rate: 2.23%



# J. Safra Sarasin

# JSS Sust. Equity - Global Climate 2035 P EUR dist

Data as of 31 December 2024 | Source: JSS Investmentfonds Ltd | Page 2 of 2

#### Review

Despite a small correction in December, the global equity market had a strong rally in 2024 helped by rate cuts as inflation moderated, a strong Al theme and Chinese stimulus. Leadership was very narrow, as only a handful of stocks contributed half of the return of the global index last year. Communication services and consumer discretionary were among the best-performing sectors, mostly led by the strong performance of a few stocks, like Alphabet and Tesla. Materials were the worst-performing sector last month as commodity prices corrected. The fund performance was slightly behind the benchmark in December, mostly led by our negative stock selection. Our preference for higher earnings yield and medium capitalisation stocks contributed positively to the fund's performance. Our positions in Workday and Arista Networks had the largest positive stock selection contribution, while our underweights in Broadcom and Amazon were the largest performance detractors in December.

#### Outlook

Five large US banks have decided to leave the Net-Zero Banking Alliance last month, as they intend to continue financing fossil fuel activities instead of winding these activities down. Their move reflects Donald Trump's return to the White House and his intentions to pull back on the US carbon emission reduction efforts. We expect various US green incentives (such as the electric vehicle purchase, solar/wind/hydrogen manufacturing and carbon storage credits) to be reversed during 2025, but we do not expect these to put pressure on our holdings. We already focus on Green Champion companies in the fund that offer highly economic decarbonisation solutions even without subsidies. Despite the temporary political setbacks, we believe there should be more green incentives and carbon taxes launched globally over the next decades to limit global warming. Our climate strategy is well balanced, which helped us perform strongly in 2024 and since the inception of the climate strategy compared to the Morningstar Ecology peers.

### **Benchmark Disclaimer**

Companies Inc. ("S&P") and is licensed for use by {Licensee}. Neither MSCI, S&P nor any other party involved in making or compiling the GICS or any GICS classifications makes any express or implied warranties or representations with respect to such standard or classification (or the results to be obtained by the use thereof), and all such parties hereby expressly disclaim all warranties of originality, accuracy, completeness, merchantability or fitness for particular purpose with respect to any of such standard or classification. Without limiting any of the foregoing, in no event shall MSCI, S&P, any of their affiliates or any third party involved in making or compiling the GICS or any GICS classifications have any liability for any direct, indirect, special, punitive, consequential or any other damages (including lost profits) even if notified of the possibility of such damages. particular purpose with respect to any of such standard or classification. Without limiting any of the foregoing, in no event shall MSCI, S&P, any of their affiliates or any third party involved in making or compiling the GICSor any GICS classifications have any liability for any direct, indirect, special, punitive, consequential or any other damages (including lost profits) even if notified of the posibility of such damages.

Legal notices - Edition Switzerland: Information for investors in Switzerland: This publication is marketing material for an investment, which has been prepared solely for the information and exclusive use of the recipient in Switzerland. The articles of incorporation as well as the annual and semi-annual reports, prospectus (all in German or English) and/or key information document ("KID") are generally (in German, French, Italian, English) available free of charge from the representative in Switzerland or at https://jsafrasarasin.com/content/jsafrasarasin/language-masters/de/products/funds-list.html The statements in this document neither can be interpreted as investment, tax or other advice nor do they constitute an offer nor an invitation to buy shares of the Sub-Fund, and do not replace individual advice and risk disclosure by a qualified financial, legal and/or tax advisor.

JSS Investmentfonds SICAV is a UCITS organised as an open-ended investment company (société d'investissement à capital variable – "SICAV") under the law of Luxembourg (the "Fund"), and is regulated by the Commission de Surveillance du Secteur Financier ("CSSF"). The investment described in this document is a sub-fund of JSS Investmentfonds SICAV (the "Sub-Fund"). Potential investors should consult the KID, the prospectus and all legally relevant local offering documents before making any investment and, in particular, inform themselves comprehensively about the risks associated with the Sub-Fund. Detailed information about risks and rewards is available in the prospectus or KID of the share classes of the Sub-Fund. Past performance is not indicative of current or future performance.

Performance was calculated on the basis of the net asset value and, if applicable, the reinvested gross dividend. When calculating the performance, all costs charged to the Fund and Sub-Fund were taken into account in order to obtain a net performance. The performance shown does not include (if and where applicable) any commissions and costs incurred at investor level on subscription and redemption of shares. Additional commissions, costs and taxes incurred at investor level have a negative impact on performance. Investments in foreign currencies involve a currency risk, as the return in the investor's currency may be higher or lower due to exchange rate fluctuations. The value of the investor's investment may therefore, as well as for other reasons, increase or decrease. Therefore, there is no guarantee that investors will receive back the full amount of their invested capital upon redemption.

The issuer of this factsheet is not in a position to provide details of any one-off or recurring commissions paid to the bank / by the bank and / or to the fund broker / by the fund broker in connection with this Sub-Fund. Source of performance data: J. Safra Sarasin Investmentfonds AG, Datastream & SIX. All views and forecasts are based on the best of the issuer's knowledge and belief at the time of publication and are subject to change without notice. As some of the information in this publication has been obtained from third parties, the accuracy, completeness and correctness of the information contained in this publication cannot be guaranteed. Persons domiciled, resident or located in the U.S. or having U.S. citizenship are not permitted to hold shares of the Sub-Fund and it is prohibited to publicly offer, issue or sell these shares to persons domiciled, resident or located in the U.S. or having U.S. citizenship.

Representative in Switzerland: J. Safra Sarasin Investmentfonds Ltd., Wallstrasse 9, CH-4002 Basel

Paying agent in Switzerland: Bank J. Safra Sarasin Ltd., Elisabethenstrasse 62, CH-4002 Basel