State Street Euro Inflation Linked Bond Index Fund

★★★★
Morningstar Rating

Fixed Income

31 August 2024

Share Class

[I] Institutional Investors

Fund Objective

The objective of the Fund is to track the performance of the inflation-linked Euro government bond market.

Investment Strategy

The investment policy of the Fund is to track the performance of the Bloomberg Eurozone All Consumer Price Index (CPI) (or any other index determined by the Directors from time to time to track substantially the same market as the Index) as closely as possible while seeking to minimize as far as possible the tracking difference between the Fund's performance and that of the Index.

The Index measures the performance of the Euro government bond market. Securities must be rated investment grade as defined by the Index methodology. The principal and the interest of all constituent bonds must be inflation-linked and denominated in Euro. Nominal Euro government bonds and floating rate bonds are excluded.

Benchmark

BLOOMBERG EURO INFLATION-LINKED: EUROZONE - ALL CPI

Structure

Investment Company

UCITS Compliant

Domicile

Luxembourg

Fund Facts

Due to the fund Paid to third parties	N/A 0%	N/A	
Charge	Subscription	Redemption	
Management Fees Actual TER	0.15% 0.25%		
Minimum Subsequent Investment	EUR 1,000.0	0	
Minimum Initial Investment	EUR 3,000,000.00		
Redemption	0.03%		
Subscription	0.03%		
Swing Factor ¹			
Valuation	Daily market close		
Notification Deadline	DD 11:00AM CET time		
Settlement	Redemption Settlement Cycle, DD+2; Subscription Settlement Cycle, DD+2		
Zone	Economic Monetary Union/ Eurozone		
Investment Style	Index		
Inception Date	28 February 2014		
Net Assets(millions)	72.28 EUR as of 30 August 2024		
Currency	EUR		
NAV	12.20 EUR as of 30 August 2024		
ISIN	LU0956454291		

 $^{^{1}% \}left(1\right) =\left(1\right) \left(1\right)$

Performance

Annualised	Benchmark	Fund Gross	Difference	Fund Net	Difference
1 Year (%)	1.10	1.11	0.01	0.86	-0.24
3 Year (%)	-0.99	-0.96	0.03	-1.20	-0.21
5 Year (%)	0.47	0.49	0.03	0.25	-0.22
Since Inception (%)	2.91	2.91	0.01	2.68	-0.23
Cumulative					
1 Month (%)	-0.36	-0.36	0.00	-0.38	-0.02
3 Month (%)	0.82	0.84	0.02	0.78	-0.04
1 Year (%)	1.10	1.11	0.01	0.86	-0.24
3 Year (%)	-2.95	-2.85	0.10	-3.56	-0.62
5 Year (%)	2.36	2.49	0.13	1.26	-1.09
Since Inception (%)	57.81	57.96	0.15	52.29	-5.53
Calendar					
2024 (year to date)	-0.66	-0.65	0.01	-0.82	-0.16
2023	5.97	6.05	0.09	5.79	-0.17
2022	-9.61	-9.61	0.01	-9.83	-0.22
2021	6.27	6.27	0.01	6.04	-0.23
2020	3.21	3.18	-0.02	2.94	-0.27

Past performance is not a reliable indicator of future performance. Investing involves risk including the risk of loss of capital.

The performance figures contained herein are provided on a gross and net of fees basis. Gross of fees do not reflect the deduction of advisory or other fees which could reduce the return. Index returns reflect capital gains and losses, income, and the reinvestment of dividends. The performance includes the reinvestment of dividends and other corporate earnings and is calculated in the currency stated in the Fund Facts. Calendar year inception performance returns will be partial for the year where the inception date for either the Fund in question or the historic performance-linked Fund (whichever is the earliest) falls within that period. Past performance reported before the inception date of the Fund is indicative only. The reported past performance before the inception date has been adjusted and linked to the performance of the fund absorbed as of 03 March 2014 having an equivalent and comparable investment policy and risk profile. The inception

date of the performance is the 30th of September 2008.
The calculation method for value added returns may show rounding differences.

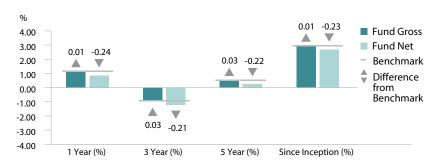
When the Fund is closed according to its official Net Asset Value (NAV) calendar but, nonetheless, a significant portion of the underlying security prices can be determined, a Technical NAV is calculated. Past Performance indicated herein has therefore been calculated using a Technical NAV when required, as well as the official NAV of the Fund as at each other business day for the relevant period.

of the Fund as at each other business day for the relevant period.
Previous to 1 December 2021, this Fund's Benchmark was the Bloomberg Barclays Eurozone All Consumer Price Index (CPI) Inflation-Linked Bond Index.

Source: SSGA.

All data is as at 31/08/2024

Annualised Performance



Fund Characteristics	Fund	Benchmark
Number of Issues*	43	38
Real Yield to Worst (%)	1.17	1.17
Real Yield to Maturity (%)	1.17	1.17
Current Yield (%)	1.01	1.01
Average Coupon (%)	1.05	1.05
Option Adjusted Spread (bps)	73.78	73.75
Effective Duration (Years)	7.87	7.87
Average Maturity (Years)	8.35	8.35
Effective Convexity	1.01	1.02
Average Credit Rating Quality	A2	A2

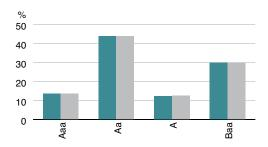
Ratios	3 Years
Standard Deviation (%)	8.16
Tracking Error (%)	0.09
Beta	1.00

^{*} Number of Issues quoted for the Fund may include Cash related items.

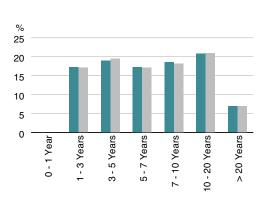
Country Allocation	Fund (%)	Benchmark (%)
France	43.92	43.94
Italy	29.99	29.99
Germany	13.64	13.64
Spain	12.40	12.43
European Union	0.06	-
Total	100.00	100.00

Credit Rating Exposure Allocation	Fund (%)	Benchmark (%)
Aaa	13.70	13.64
Aa	43.92	43.94
A	12.40	12.43
Baa	29.99	29.99
Total	100.00	100.00

Sector Allocation	Fund (%)	Benchmark (%)
Treasury	99.94	100.00
Cash	0.06	-
Total	100.00	100.00



Maturity Allocation	Fund	Benchmark	
,	(%)	(%)	
0 - 1 Year	0.06	-	
1 - 3 Years	17.26	17.10	
3 - 5 Years	19.02	19.52	
5 - 7 Years	17.31	17.19	
7 - 10 Years	18.60	18.23	
10 - 20 Years	20.78	20.97	
> 20 Years	6.98	6.99	



For More Information

Visit our website at ssga.com or contact your representative State Street Global Advisors' office.

SSGA Belgium

+32 (0) 2 663 2016

SSGA France

+33 (0) 1 44 45 40 48

SSGA Germany

+49 (0) 89 55878 999

SSGA Ireland

+353 (87) 469 8361

SSGA Italy

+39 02 3206 6121

SSGA Middle East & Africa

+971 2 245 9000

SSGA Netherlands

+31 (0) 20 718 1701

SSGA Switzerland

+41 (0) 44 245 7099

SSGA United Kingdom

+44 (0) 20 3395 2333

Source: SSGA.

Characteristics, holdings, country allocations and sectors shown are as of the date indicated at the top of this factsheet and are subject to change. Within Country Allocation, 'Other' denotes the consolidation of any countries which are not already included in the Fund's top 10. Credit quality rating is based on an average of Moody's, S&P, and Fitch.

PLEASE NOTE THAT FULL DETAILS OF UNDERLYING FUND HOLDINGS CAN BE FOUND ON WWW.SSGA.COM

Marketing Communication – General Access. Professional Clients Only.

This material is for your private information. The information provided does not constitute investment advice as such term is defined under the Markets in Financial Instruments Directive (2014/65/EU) or applicable Swiss regulation and it should not be relied on as such. There is no representation or warranty as to the accuracy of the information and State Street shall have no liability for decisions based on such information.

Please refer to the Fund's latest Key Information Document (KID)/Key Investor Information Document (KIID) and Prospectus before making any final investment decision. The latest English version of the prospectus and the KID/KIID can be found at www.ssga.com. A summary of investor rights can be found here: https://www.ssga.com/library-content/products/fund-docs/summary-of-investor-rights/ssga-investors-rights-summary-template-non-etf-Lux.pdf Note that the Management Company may decide to terminate the arrangements made for marketing and proceed with de-notification in compliance with Article 93a of Directive 2009/65/EC.

This communication is directed at professional clients (this includes Eligible Counterparties) who are deemed both Knowledgeable and Experienced in matters relating to investments.

The information contained in this communication is not a research recommendation or 'investment research' and is classified as a 'Marketing Communication' in accordance with the Markets in Financial Instruments Directive (2014/65/EU) or applicable Swiss regulation. This means that this marketing communication (a) has not been prepared in accordance with legal requirements designed to promote the independence of investment research (b) is not subject to any prohibition on dealing ahead of the dissemination of investment research.

This collective investment scheme and its distributor are authorized by the Swiss Financial Market Supervisory Authority (FINMA) in accordance with the Swiss Collective Investment Schemes Act (CISA) and the Swiss Ordinance on Collective Investment Schemes (CISO). The collective investment scheme is organized as an Undertaking for Collective Investment in Transferable Securities (UCITS) under the laws of Luxembourg and authorized as a UCITS by the Commission de Surveillance du Secteur Financier (CSSF). Prospective investors may obtain the current prospectus, the articles of incorporation, the KIID as well as the latest annual and semi-annual report free of charge from the Swiss Representative and Paying Agent, State Street Bank International GmbH, Munich, Zurich Branch, Beethovenstrasse 19, 8027 Zurich.

© 2021 Morningstar, Inc. All rights reserved. The information contained herein: (1) is proprietary to Morningstar and/or its content providers; (2) may not be copied or distributed; and (3) is not warranted to be accurate, complete, or timely. Neither Morningstar nor its content providers are responsible for any damages or losses arising from any use of this information.

"Bloomberg®" and all Bloomberg Indices are service marks of Bloomberg Finance L.P. and its affiliates, including Bloomberg Index Services Limited ("BISL"), the administrator of the index (collectively, "Bloomberg") and have been licensed for use for certain purposes by State Street Bank and Trust Company, through its State Street Global Advisors division ("SSGA"). Bloomberg is not affiliated with SSGA, and Bloomberg does not approve, endorse, review, or recommend any SSGA product. Bloomberg does not guarantee the timeliness, accurateness, or completeness of any data or information relating to any SSGA product.

The whole or any part of this work may not be reproduced, copied or transmitted or any of its contents disclosed to third parties without SSGA's express written consent.