Mirabaud - Global Short Duration DH dist. GBP

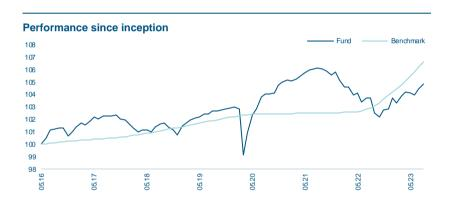
31 August 2023

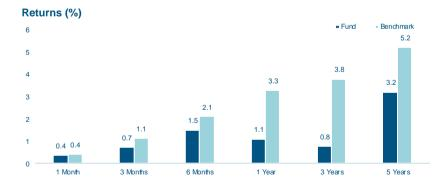
Investment Overview

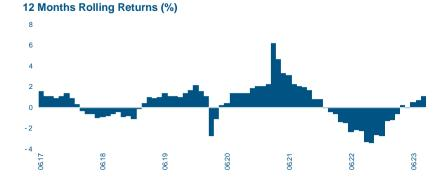
A global fixed income strategy that aims for a positive total return with lower volatility by dynamically managing short-duration bonds across the investment grade and high yield universe. We focus on hard maturity (not callable) bonds to limit default, extension risk and volatility. A top-down, macro view informs our allocation across the different geographies and sectors. With an emphasis on quality, our bottom-up analysis incorporates fundamental, technical and valuation (FTV) factors, along with ESG integration to help us identify strong sustainable opportunities.

Approach to Sustainability

We encourage responsible and sustainable industry practices, and assess how material ESG issues can positively and negatively impact the overall credit profile. The integration of ESG and extra-financial considerations into our analysis is key to understanding risk and long-term opportunity. Our three-step process: 1. Exclusion – we apply an exclusion filter for controversial activities; 2. Positive screening – companies are reviewed according to their ESG-climate profile using a traffic light system that classifies the universe into green, orange and red investments; we exclude the worst performing 20%. Eligible companies are subject to Fundamental, Technical & Valuation analysis to define the portfolio 3. Engagement (post-investment), through active engagement we address ESG/climate issues and encourage best practices among orange issuers and across critical sectors for energy transition.







Classification

SFDR¹: Article 8 Summary Risk Indicator²: 2 Asset Class: Fixed Income Region: Global

¹ SFDR: Regulation (EU) 2019/2088 on sustainability-related disclosures in the financial services sector

² Scale runs from 1 to 7, with 1 being the lowest and 7 being the highest risk.

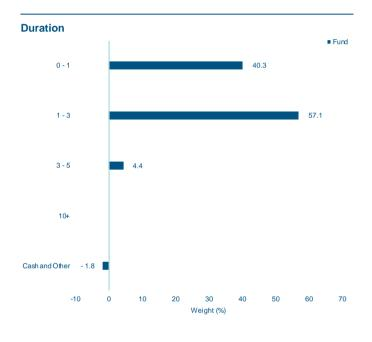
Fund Facts

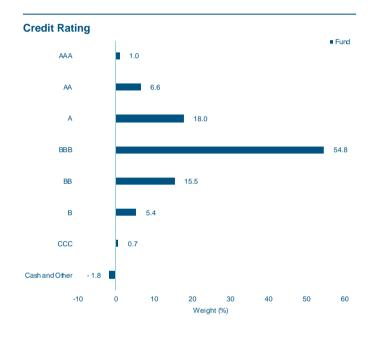
Portfolio Manager(s)	Andrew Lake / Fatima Luis
NAV	83.80
Share Class Currency	GBP
Share Class Inception Date	03.06.2016
Registration	CH/LU
Quotation	Daily
Domicile	Luxembourg
ISIN / Bloomberg	LU1308309274 / MIUDHDG LX
SEDOL	BYZXT59
Valoren / WKN	30037693 / -
Lipper ID	-
Target Clients	All Investors
Subscription / Redemption	Daily / Daily
Subscription: Notice / Settlement	0 Business Day / 2 Business
	Days
Redemption: Notice / Settlement	Days 0 Business Day / 2 Business Days
Redemption: Notice / Settlement Mgmt. Fee	0 Business Day / 2 Business
	0 Business Day / 2 Business Days
Mgmt. Fee	0 Business Day / 2 Business Days 0.40%
Mgmt. Fee Minimum Investment	0 Business Day / 2 Business Days 0.40% 1 share
Mgmt. Fee Minimum Investment Fund Size (in share class ccy)	0 Business Day / 2 Business Days 0.40% 1 share 78.10 million GBP
Mgmt. Fee Minimum Investment Fund Size (in share class ccy) Fund Legal Type	0 Business Day / 2 Business Days 0.40% 1 share 78.10 million GBP SICAV
Mgmt. Fee Minimum Investment Fund Size (in share class ccy) Fund Legal Type Legal Status	0 Business Day / 2 Business Days 0.40% 1 share 78.10 million GBP SICAV Open-ended

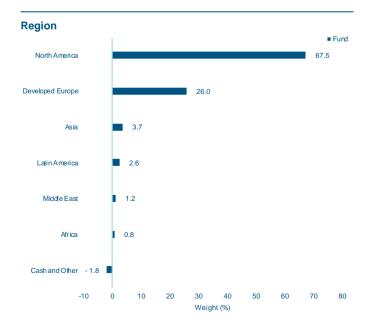
Statistics	Fund	Bench.
Last Month Return (%)	0.36	0.40
Last 3 Months Return (%)	0.72	1.12
YTD Return (%)	1.93	2.62
Return since inception (%)	4.84	6.32
Annualized Return (since inception) (%)	0.66	0.85
Information Ratio (since inception)*	-0.13	
Alpha (since inception) (%)*	-0.19	
Beta (since inception)*	0.53	
Correlation (since inception)*	0.03	
Effective Duration	1.40	
Yield to Maturity (%)	6.13	
Current Yield (%)	4.40	
*Based on daily data		

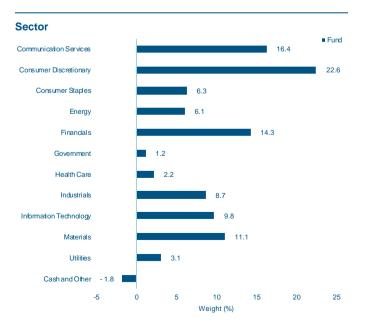
arly Perfo	rmances (%)										
Jan	Feb	Mar	Apr	May	Jun	Jul	Aug	Sep	Oct	Nov	Dec	Year
0.86	-0.44	0.57	0.30	-0.08	-0.17	0.53	0.36					1.93
0.26	0.25	0.31	0.29	0.37	0.35	0.38	0.40					2.62
-0.62	-0.49	-0.05	-0.56	0.12	-0.66	0.30	-0.02	-1.16	-0.32	0.54	0.13	-2.77
0.00	0.01	0.00	0.00	0.00	0.11	0.11	0.12	0.17	0.22	0.28	0.31	1.67
0.11	-0.03	0.13	0.27	0.19	0.23	0.11	0.04	-0.09	-0.14	-0.33	0.24	0.73
0.00	0.00	0.01	0.01	0.01	0.01	0.01	0.01	0.01	0.01	0.01	0.00	0.08
0.11	-0.23	-3.61	1.80	1.47	0.47	0.96	0.23	0.00	0.07	0.60	0.26	2.05
0.06	0.06	0.05	0.05	0.03	0.02	0.01	0.01	0.01	0.00	0.00	0.00	0.29
0.67	0.25	0.27	0.12	0.09	0.27	0.02	0.18	0.04	0.08	0.09	0.07	2.15
0.08	0.07	0.07	0.07	0.07	0.06	0.07	0.06	0.07	0.07	0.06	0.07	0.81
-0.31	-0.34	-0.32	0.20	0.00	-0.13	0.39	0.17	0.14	-0.36	-0.21	-0.38	-1.16
0.05	0.04	0.05	0.06	0.05	0.05	0.06	0.07	0.06	0.07	0.07	0.08	0.73
	Jan 0.86 0.26 -0.62 0.00 0.11 0.00 0.11 0.06 0.67 0.08 -0.31	Jan Feb 0.86 -0.44 0.26 0.25 -0.62 -0.49 0.00 0.01 0.11 -0.03 0.00 0.00 0.11 -0.23 0.06 0.06 0.67 0.25 0.08 0.07 -0.31 -0.34	0.86 -0.44 0.57 0.26 0.25 0.31 -0.62 -0.49 -0.05 0.00 0.01 0.00 0.11 -0.03 0.13 0.00 0.00 0.01 0.11 -0.23 -3.61 0.06 0.06 0.05 0.67 0.25 0.27 0.08 0.07 0.07 -0.31 -0.34 -0.32	Jan Feb Mar Apr 0.86 -0.44 0.57 0.30 0.26 0.25 0.31 0.29 -0.62 -0.49 -0.05 -0.56 0.00 0.01 0.00 0.00 0.11 -0.03 0.13 0.27 0.00 0.00 0.01 0.01 0.11 -0.23 -3.61 1.80 0.06 0.06 0.05 0.05 0.67 0.25 0.27 0.12 0.08 0.07 0.07 0.07 -0.31 -0.34 -0.32 0.20	Jan Feb Mar Apr May 0.86 -0.44 0.57 0.30 -0.08 0.26 0.25 0.31 0.29 0.37 -0.62 -0.49 -0.05 -0.56 0.12 0.00 0.01 0.00 0.00 0.00 0.11 -0.03 0.13 0.27 0.19 0.00 0.00 0.01 0.01 0.01 0.11 -0.23 -3.61 1.80 1.47 0.06 0.06 0.05 0.05 0.03 0.67 0.25 0.27 0.12 0.09 0.08 0.07 0.07 0.07 0.07 -0.31 -0.34 -0.32 0.20 0.00	Jan Feb Mar Apr May Jun 0.86 -0.44 0.57 0.30 -0.08 -0.17 0.26 0.25 0.31 0.29 0.37 0.35 -0.62 -0.49 -0.05 -0.56 0.12 -0.66 0.00 0.01 0.00 0.00 0.01 0.11 0.11 -0.03 0.13 0.27 0.19 0.23 0.00 0.00 0.01 0.01 0.01 0.01 0.11 -0.23 -3.61 1.80 1.47 0.47 0.06 0.06 0.05 0.05 0.03 0.02 0.67 0.25 0.27 0.12 0.09 0.27 0.08 0.07 0.07 0.07 0.06 -0.31 -0.34 -0.32 0.20 0.00 -0.13	Jan Feb Mar Apr May Jun Jul 0.86 -0.44 0.57 0.30 -0.08 -0.17 0.53 0.26 0.25 0.31 0.29 0.37 0.35 0.38 -0.62 -0.49 -0.05 -0.56 0.12 -0.66 0.30 0.00 0.01 0.00 0.00 0.00 0.11 0.11 0.11 -0.03 0.13 0.27 0.19 0.23 0.11 0.00 0.00 0.01 0.01 0.01 0.01 0.01 0.11 -0.23 -3.61 1.80 1.47 0.47 0.96 0.06 0.06 0.05 0.03 0.02 0.01 0.67 0.25 0.27 0.12 0.99 0.27 0.02 0.08 0.07 0.07 0.07 0.06 0.07 0.39 -0.31 -0.34 -0.32 0.20 0.00 -0.13 0.	Jan Feb Mar Apr May Jun Jul Aug 0.86 -0.44 0.57 0.30 -0.08 -0.17 0.53 0.36 0.26 0.25 0.31 0.29 0.37 0.35 0.38 0.40 -0.62 -0.49 -0.05 -0.56 0.12 -0.66 0.30 -0.02 0.00 0.01 0.00 0.00 0.11 0.11 0.12 0.11 -0.03 0.13 0.27 0.19 0.23 0.11 0.04 0.00 0.00 0.01 0.01 0.01 0.01 0.01 0.01 0.11 -0.23 -3.61 1.80 1.47 0.47 0.96 0.23 0.06 0.06 0.05 0.05 0.03 0.02 0.18 0.01 0.67 0.25 0.27 0.12 0.09 0.27 0.02 0.18 0.08 0.07 0.07 0.07 0.0	Jan Feb Mar Apr May Jun Jul Aug Sep 0.86 -0.44 0.57 0.30 -0.08 -0.17 0.53 0.36 0.26 0.25 0.31 0.29 0.37 0.35 0.38 0.40 -0.62 -0.49 -0.05 -0.56 0.12 -0.66 0.30 -0.02 -1.16 0.00 0.01 0.00 0.00 0.11 0.11 0.12 0.17 0.11 -0.03 0.13 0.27 0.19 0.23 0.11 0.04 -0.09 0.00 0.00 0.01	Jan Feb Mar Apr May Jun Jul Aug Sep Oct 0.86 -0.44 0.57 0.30 -0.08 -0.17 0.53 0.36 Oct 0.26 0.25 0.31 0.29 0.37 0.35 0.38 0.40 - -0.62 -0.49 -0.05 -0.56 0.12 -0.66 0.30 -0.02 -1.16 -0.32 0.00 0.01 0.00 0.00 0.11 0.11 0.12 0.17 0.22 0.11 -0.03 0.13 0.27 0.19 0.23 0.11 0.04 -0.09 -0.14 0.00 0.00 0.01	Jan Feb Mar Apr May Jun Jul Aug Sep Oct Nov 0.86 -0.44 0.57 0.30 -0.08 -0.17 0.53 0.36 - - - - - - - - - - - - 0.53 0.36 - 0.53 0.35 0.38 0.40 - 0.32 0.54 0.00 0.01 0.01 0.11 0.11 0.12 0.17 0.22 0.28 0.23 0.00 0.01 0.01 0.01 0.01 0.01 0.01 0.01 0.01 0.01	Jan Feb Mar Apr May Jun Jun Aug Sep Oct Nov Dec 0.86 -0.44 0.57 0.30 -0.08 -0.17 0.53 0.36 -

Portfolio Breakdowns









Top Holdings (total 158 holdings)

Name	Weight (%)
ISS GLOBAL A/S 0.875% 2026-06	1.5
CHARTER COMM OPT LLC/CAP 4.908% 2025-07	1.5
APPLE INC 2.75% 2025-01	1.5
HEATHROW FUNDING LTD 7.125% 2024-02	1.5
IBM CORP 3.45% 2026-02	1.5
BOEING CO 1.433% 2024-02	1.4
SOCIETE GENERALE 5% 2024-01	1.4
ANHEUSER-BUSCH INBEV SA/ 9.75% 2024-07	1.4
AMAZON.COM INC 5.2% 2025-12	1.4
FREEPORT-MCMORAN INC 4.55% 2024-11	1.3

Fund Information

Fund Inception Date: 21/10/2015

Management Company

Mirabaud Asset Management (Europe) SA

Custodian: Pictet & Cie (Europe) SA

Auditor: Ernst & Young Luxembourg

Transfer Agent: FundPartner Solutions (Europe) SA

Administrator: FundPartner Solutions (Europe) SA

Representative (Switzerland) Mirabaud Asset Management (Suisse) SA, 29, Boulevard Georges-Favon, 1204 Geneva, Switzerland

Paying Agent (Switzerland) Mirabaud & Cie SA, 29, Boulevard Georges-Favon, 1204 Geneva, Switzerland

Email: marketing@mirabaud-am.com

Website: https://www.mirabaud-am.com/

Information per Share Class	NAV	Currency	ISIN
Mirabaud - Global Short Duration A cap. USD	110.56	USD	LU1308307815
Mirabaud - Global Short Duration A dist. USD	89.91	USD	LU1308308037
Mirabaud - Global Short Duration AH cap. CHF	91.44	CHF	LU1308308623
Mirabaud - Global Short Duration AH cap. EUR	95.41	EUR	LU1308308110
Mirabaud - Global Short Duration AH dist. EUR	91.25	EUR	LU1308308201
Mirabaud - Global Short Duration D dist. USD	90.20	USD	LU1590085095
Mirabaud - Global Short Duration DH dist. GBP	83.80	GBP	LU1308309274
Mirabaud - Global Short Duration I cap. USD	115.34	USD	LU1308309357
Mirabaud - Global Short Duration I dist. USD	90.13	USD	LU1308309431
Mirabaud - Global Short Duration IH cap. CHF	95.99	CHF	LU1308309944
Mirabaud - Global Short Duration IH cap. EUR	99.04	EUR	LU1308309514
Mirabaud - Global Short Duration N cap. USD	107.43	USD	LU1708487217
Mirabaud - Global Short Duration N dist. USD	93.01	USD	LU1708487308
Mirabaud - Global Short Duration NH cap. CHF	95.82	CHF	LU1708487647
Mirabaud - Global Short Duration NH cap. EUR	97.22	EUR	LU1708487480
Mirabaud - Global Short Duration NH dist. EUR	83.97	EUR	LU1708487563

Risk Information

Investments in debt securities are subject to interest rate, credit and default risk. The fund may invest in emerging markets that may be more volatile and generate higher operational risks than equity markets of well established economies. The fund may invest in lower rated securities that are subject to higher credit risk and are more volatile than higher rated securities. The fund may invest in asset backed instruments that would lose their value if their underlying assets value was to diminish or if their issuer was to default and be unable to meet its contractual obligations. The fund may invest in securities that are less liquid because buyers/sellers are not always in sufficient numbers to trade these securities readily. Financial derivative instruments may be used as part of the investment process, which may increase the fund volatility and expose the fund to the risk of default of its counterparties. Currency forwards will be used to reduce the currency risk generated by investments in share-classes or instruments that are not denominated in the fund base currency. The effectiveness of that hedging process will be subject to counterparty and operational risk. Cash placed in time deposits or money market funds are exposed to their issuer default risk.

IMPORTANT INFORMATION

This marketing material contains or may incorporate by reference information concerning certain collective investment schemes ("funds") which are only available for distribution in the registered countries. It is for your exclusive use only and it is not intended for any person who is a citizen or resident of any jurisdiction where the publication, distribution or use of the information contained herein would be subject to any restrictions. It may not be copied or transferred.

This material is provided for information purposes only and shall not be construed as an offer or a recommendation to subscribe, retain or dispose of fund units or shares, investment products or strategies. Before investing in any fund or pursuing any investment strategy, potential investors should take into account all their characteristics or objectives as well as consult the relevant legal documents. Potential investors are recommended to seek prior professional financial, legal and tax advice. The sources of the information contained within are deemed reliable. However, the accuracy or completeness of the information cannot be guaranteed and some figures may only be estimates. In addition, any opinions expressed are subject to change without notice. There is no guarantee that objectives and targets will be met by the portfolio manager.

All investment involves risks, returns may decrease or increase because of currency fluctuations and investors may lose the amount of their original investment. Past performance is not indicative or a guarantee of future returns.

This communication may only be circulated to Eligible Counterparties and Professional Investors and should not be circulated to Retail Investors for which it is not suitable.

Issued by: in the UK: Mirabaud Asset Management Limited which is authorised and regulated by the Financial Conduct Authority. In Switzerland: Mirabaud Asset Management (Suisse) SA, 29, boulevard Georges-Favon, 1204 Geneva, as Swiss representative. Swiss paying agent: Mirabaud & Cie SA, 29, boulevard Georges-Favon, 1204 Geneva, as Swiss representative. Swiss paying agent: Mirabaud & Cie SA, 29, boulevard Georges-Favon, 1204 Geneva, as Swiss representative. Swiss paying agent: Mirabaud & Cie SA, 29, boulevard Georges-Favon, 1204 Geneva. In France: Mirabaud Asset Management (France) SAS., 13, avenue Hoche, 75008 Paris. In Luxembourg, Italy and Spain: Mirabaud Asset Management (Europe) SA, 6B, rue du Fort Niedergruenewald, 2226 Luxembourg. The Prospectus, the Articles of Association, the Key Investor Information Document (KIID) as well as the annual and semi-annual reports (as the case may be), of the funds may be obtained free of charge from the above-mentioned entities and on the webpage: https://www.mirabaud-am.com/en/funds-list/.Further information on sustainability is available at the following link: https://www.mirabaud-am.com/en/funds-list/.Further information on sustainability is available at the following link: