

# LO Funds (CH) – Short-Term Money Market (CHF) Z

# **Fact Sheet (marketing document)**

Money Market ● Fixed Income 31 January 2025

#### **FUND FACTS**

| Domicile/Legal structure<br>Legal Status | Switzerland/FCP<br>Other investment fund for traditional<br>investments |
|--|---|
| Fund inception date                      | 29 March 2010   |
| Currency of Fund                         | CHF   |
| Currency of share class                  | CHF   |
| Fund manager                             | D. Callahan, F. Helly   |
| Net assets (all classes)                 | CHF 1.37 bn   |
| Liquidity (sub./red.)                    | daily, 14:00  |
| Min. investment                          | Under IMA   |
| Entry/Exit fees                          | 0.00% / 0.00%   |
| Management fee                           | 0.00%   |
| Distribution fee                         | 0.00%   |
| Flat fee                                 | 0.05%   |
| Ongoing charge (31 Dec                   | ember 2024) 0.05%   |
| TER max (31 July 2024)                   | 0.05%   |

#### **RISK AND REWARD PROFILE**

DE - Investment-steuergesetz (InvStG)

Last dividend paid (14.11.2024)

| 1        | 2         | 3      | 4          | 5            | 6 | 7       |  |  |
|----------|-----------|--------|------------|--------------|---|---------|--|--|
| Low      |           |        |            |              |   | High    |  |  |
| CODES    |           |        |            |              |   | Class D |  |  |
| ISIN     |           |        |            | CH0111012891 |   |         |  |  |
| Bloombe  | erg       |        | LOIMMCZ SW |              |   |         |  |  |
| Telekurs | ;         |        |            | 11101289     |   |         |  |  |
| NAV      |           |        | CI         | HF 93.55     |   |         |  |  |
| FISCAL   | INFORM    | MATION |            |              |   |         |  |  |
| UK - Rep | orting St | tatus  |            |              |   | No      |  |  |

| RΔ | ΤI | N١ | Gς |
|----|----|----|----|

| Morningstar Category | CHF Money Market |
|----------------------|------------------|
|                      |                  |

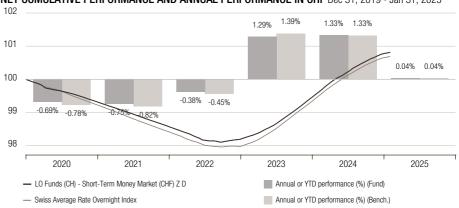
Other Funds

#### HIGHLIGHTS

LO Funds (CH) - Short-Term Money Market (CHF) is a conservatively managed portolio. Its cash management strategy has been in place since March 2010. The strategy invests in high quality (at least one top short-term rating) short-term money market instruments such as commercial paper, certificates of deposit, time deposits, fixed rate bonds and floating-rate notes within strict diversification rules and maturity limits. In addition, weighted average maturity (WAM) and weighted average life (WAL) are respectively limited to 60 days and 120 days. It aims to offer investors high liquidity and returns in line with the

Swiss Average Rate Overnight Index. Risk management is based on a combination of guideline compliance monitoring and liquidity stress test scenarios. The approach follows the conservative Swiss Funds & Asset Management Association (SFAMA) guidelines for Short-Term Money Market Funds.

## NET CUMULATIVE PERFORMANCE AND ANNUAL PERFORMANCE IN CHF Dec 31, 2019 - Jan 31, 2025



|                                 | Cumu   | ılative | Annı   | ıalized |
|---------------------------------|--------|---------|--------|---------|
| NET PERFORMANCE IN CHF          | Fund   | Bench.  | Fund   | Bench.  |
| YTD                             | 0.04%  | 0.04%   |        | -       |
| YTQ                             | 1.33%  | 1.33%   | -      | -       |
| 1 month                         | 0.04%  | 0.04%   |        | -       |
| 3 months                        | 0.18%  | 0.17%   | -      | -       |
| 1 year                          | 1.21%  | 1.21%   | -      | -       |
| 3 years                         | 2.34%  | 2.38%   | 0.77%  | 0.78%   |
| 5 years                         | 0.88%  | 0.76%   | 0.17%  | 0.15%   |
| 10 years                        | -2.80% | -4.10%  | -0.28% | -0.42%  |
| Total return (since 29.03.2010) | -2.09% | -4.33%  | -0.14% | -0.30%  |

| <b>STATISTICS</b> 31.01.2020 - 31.01.2025 | Fund   | Bench. |
|---|--------|--------|
| Annualised volatility                     | 0.29%  | 0.30%  |
| Sharpe ratio                              | -0.28  | -0.35  |
| Max. drawdown                             | -1.83% | -1.97% |
| Correlation                               |        | 0.987  |
| Tracking error                            |        | 0.05%  |
|   |        |        |

|                      | Fund   |
|----------------------|--------|
| Number of issuers    | 81     |
| Non Government Bonds | 72.20% |
| WAM (days)           | 56     |
| WAL (days)           | 57     |
| Current Net Yield    | 0.36%  |
| Average Rating Fitch | F1     |

Fact Sheet (marketing document)



| MONTHLY RETURNS | 202   | 20     | 20    | 21     | 20    | 22     | 20   | 23     | 20   | 24     | 203  | 25     |
|-----------------|-------|--------|-------|--------|-------|--------|------|--------|------|--------|------|--------|
| IN %            | Fund  | Bench. | Fund  | Bench. | Fund  | Bench. | Fund | Bench. | Fund | Bench. | Fund | Bench. |
| January         | -0.07 | -0.07  | -0.06 | -0.06  | -0.06 | -0.07  | 0.06 | 0.07   | 0.15 | 0.16   | 0.04 | 0.04   |
| February        | -0.05 | -0.06  | -0.06 | -0.06  | -0.06 | -0.06  | 0.06 | 0.05   | 0.13 | 0.14   |      |        |
| March           | -0.09 | -0.07  | -0.06 | -0.07  | -0.07 | -0.09  | 0.07 | 0.08   | 0.14 | 0.13   |      |        |
| April           | -0.08 | -0.05  | -0.06 | -0.07  | -0.07 | -0.06  | 0.09 | 0.11   | 0.13 | 0.13   |      |        |
| May             | -0.03 | -0.04  | -0.06 | -0.08  | -0.07 | -0.06  | 0.10 | 0.11   | 0.09 | 0.12   |      |        |
| June            | -0.03 | -0.06  | -0.06 | -0.07  | -0.08 | -0.08  | 0.10 | 0.12   | 0.11 | 0.11   |      |        |
| July            | -0.04 | -0.08  | -0.07 | -0.07  | -0.01 | -0.02  | 0.13 | 0.14   | 0.13 | 0.11   |      |        |
| August          | -0.05 | -0.08  | -0.07 | -0.07  | -0.02 | -0.02  | 0.13 | 0.14   | 0.10 | 0.10   |      |        |
| September       | -0.06 | -0.07  | -0.06 | -0.07  | -0.02 | -0.01  | 0.12 | 0.14   | 0.09 | 0.10   |      |        |
| October         | -0.06 | -0.06  | -0.06 | -0.07  | 0.03  | 0.03   | 0.14 | 0.14   | 0.10 | 0.08   |      |        |
| November        | -0.06 | -0.07  | -0.06 | -0.06  | 0.03  | -0.00  | 0.14 | 0.13   | 0.07 | 0.08   |      |        |
| December        | -0.07 | -0.07  | -0.07 | -0.07  | 0.02  | -0.01  | 0.14 | 0.14   | 0.07 | 0.06   |      |        |
| Year            | -0.69 | -0.78  | -0.75 | -0.82  | -0.38 | -0.45  | 1.29 | 1.39   | 1.33 | 1.33   | 0.04 | 0.04   |

The following risks may be materially relevant but may not always be adequately captured by the synthetic risk indicator and may cause additional loss:

Credit risk: A significant level of investment in debt securities or risky securities implies that the risk of, or actual, default may have a material impact on performance. The likelihood of this depends on the credit-worthiness of the issuers.

Operational risk and risks related to asset safekeeping: In specific circumstances, there may be a material risk of loss resulting from human error, inadequate or failed internal systems, processes or controls, or from external events.

Financial, economic, regulatory and political risks: Financial instruments are impacted by various factors, including, without being exhaustive, the development of the financial market, the economic development of issuers who are themselves affected by the general world economic situation, and economic, regulatory and political conditions prevailing in the relevant country.

Before taking any investment decision, please read the latest version of the prospectus, the articles of incorporation, the Key Information Documents (KIDs) and the latest annual report and semi-annual report. Please pay attention to the Appendix B "Risk Factors Annex" of the prospectus.

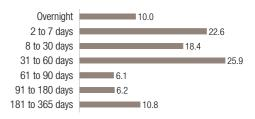
Incorporation of extra-financial risks into the investment decision process may result in underweighting of profitable investments from the sub-fund's investment universe and may also lead the management of the sub-fund to underweight investments that will continue to perform. Sustainability risks may lead to a significant deterioration in the financial profile, profitability or reputation of an underlying investment and may therefore have a significant impact on its market price or liquidity.








## **MATURITIES (IN %)**



# **COUNTRIES (IN %)**



# SECTORS (IN %)



# **CURRENCIES (IN %)**



For securities not rated by Fitch, an equivalent short-term rating is derived using short-term ratings from S&P and/or Moody's.



#### GLOSSARY

**Credit Ratings:** The credit ratings breakdown mentioned for convertible funds is a blend of ratings performed internally as well as ratings provided by external sources.

**Risk and Reward Profile:** This summary risk indicator (SRI) is a guide to the level of risk of this product compared to other products. Where there are less than 5 years worth of data, missing returns are simulated using an appropriate benchmark. The SRI may change over time and should not be used as an indicator of future risk or returns. Even the lowest risk classification does not imply that the Sub-Fund is risk-free or that capital is necessarily guaranteed or protected.

Total Expense Ratio (TER): The total fees involved in managing and operating a fund. The TER included the annual management fee and other charges, for example legal, admin, and audit costs (source: annual audited reports or semi annual non audited reports). The Total Expense Ratio (TER) is calculated twice per year and is subject to change between calculation dates.

**OGC:** The OGC (Ongoing Charge) refers to the recurring charges levied on the assets of a fund in the context of PRIIP KIDs. These charges include all expenses necessary for the operation of the fund, such as manager remuneration, depository fees, accounting and audit costs, as well as other administrative costs. However, they exclude certain costs such as entry and exit fees, performance fees.

**Volatility:** A statistical measure of the fluctuations of a security's price. It can also be used to describe fluctuations in a particular market. High volatility is an indication of higher risk. **Sharpe Ratio:** A measure of risk-adjusted performance. The higher the ratio, the better riskadiusted performance has been.

**Drawdown:** A draw down is usually quoted as the percentage between the peak and trough of an investment during a specific period. It can help to compare an investment's possible reward to its risk.

**Correlation:** Correlation is a measure of how securities or asset classes move in relation to each other. Highly correlated investments tend to move up and down together while investments with low correlation tend to perform in different ways in different market

conditions, providing investors with diversification benefits. Correlation is measured between 1 (perfect correlation) and -1 (perfect opposite correlation). A correlation coefficient of 0 suggests there is no correlation.

**Tracking Error:** A measure of how closely an investment portfolio follows the index against which it is benchmarked.

**Bond Floor:** The lowest value that convertible bonds can fall to, given the present value of the remaining future cash flows and principal repayment. The bond floor is the value at which the convertible option becomes worthless because the underlying stock price has fallen substantially below the conversion value.

**Delta:** The ratio comparing the change in the price of the underlying asset to the corresponding change in the price of a derivative.

**Premium:** If a fixed-income security (bond) is purchased at a premium, existing interest rates are lower than the coupon rate. Investors pay a premium for an investment that will return an amount greater than existing interest rates.

Yield to Maturity: The rate of return anticipated on a bond if it is held until the maturity date

Coupon: The interest rate stated on a bond when it's issued.

**Modified Duration:** This formula is used to determine the effect that a 100-basis-point (1%) change in interest rates will have on the price of a bond.

Average Duration: The average modified duration of the portfolio expressed in years. Expected Loss: Annual average expected loss to the portfolio expressed in percent. Attachment Point: The modelled probability of a negative portfolio return in any given year. Flat Fee: It cover the Operational Costs directly incurred by the Company ("Direct Costs") and those resulting from the activities carried out by the Management Company on behalf of the Company ("Fund Servicing Costs").

#### DISCLAIMER

This document is a Marketing Communication relating to Lombard Odier Funds (CH) and its Sub-Fund ("LO Funds (CH) - Short-Term Money Market (CHP)") (altogether referred to as the "Fund"). This document is intended only for Qualified and Professional Investors in Switzerland where the Fund is registered for distribution, within the meaning of the Swiss Collective Investment Schemes Act (CISA) and is not intended for retail investors, nor for U.S. Persons as defined under Regulation S of the United States Securities Act of 1933, as amended

This document is issued by **Lombard Odier Asset (Switzerland) S.A** (hereinafter the "Management Company"). The Management Company is authorised and regulated by the Swiss Financial Market Supervisory Authority FINMA (the "FINMA") and has its registered office at 6, av. des Morgines, 1213 Petit-Lancy, Geneva, Switzerland. The Management Company is clustered within the Lombard Odier Investment Management Division ("LOIM") of Lombard Odier Group. LOIM is a trade name. The LOIM entities support in the preparation of this document and LOIM is a trade name. The Fund is authorized and regulated by the FINMA as another Fund for traditional investments within the meaning of the Collective Investment Scheme Act of 23 June 2006, as amended.

This document is the property of LOIM, is provided for information purposes only and is addressed for the recipient exclusively for its personal use. It may not be reproduced (in whole or in part), transmitted, modified, or used for any other purpose without the prior written permission of LOIM. It is not intended for distribution, publication, or used for any other purpose without the prior written permission of LOIM.

The Fund will not be, nor will its shares be, registered for public offering in any jurisdiction. The contents of this document has not been reviewed by any regulatory authority in any jurisdictions and does not constitute an offer or a recommendation to subscribe for any securities or other financial instruments or products described herein.

It contains opinions of LOIM, as at the date of issue. These opinions and information contained herein in this document does not take into account all the specific circumstances of the addressee. Therefore, no representation is made that the investment strategies presented in this document are suitable or appropriate to the individual circumstances of any investors. Tax treatment depends on the individual circumstance of the investor and may be subject to change in the future. LOIM does not provide tax advice. Consequently, you must verify the above and all information provided in this document with the legal documents issued for the Fund or otherwise review it with your external tax advisors.

The information and analysis contained herein are based on sources believed to be reliable. While LOIM uses its best efforts to ensure that the content is created in good faith, with greatest care and with accuracy, it does not guarantee the timeliness, validity, reliability or completeness of the information contained in this document, neither does it warrant that the information is free from errors and omission not does it accept any liability for any loss or damage resulting from its use. All information and opinions as well as the prices indicated may change without notice. Particular contents of third parties are marked as such. LOIM assumes no liability for any indirect, incidental or consequential damages

that are caused by or in connection with the use of such content.

The Source of the data has been mentioned wherever it was available. Unless otherwise stated, the data is prepared by LOIM.

An investment in the Fund is not suitable for all investors. The ownership of any investment decision(s) shall exclusively vest with the investor. Investment must be done after analysing all possible risk factors and by exercising of independent discretion. The investor must particularly ensure the suitability of an investment as regards with his/her financial situation, risk profile and investment objectives investing. There can be no assurance that the Fund's investment objective will be achieved or that there will be a return on capital. Past or estimated performance is not necessarily indicative of future results and no assurance can be made that profits will be achieved, or that substantial losses will not be incurred. The investor bears the risk of losses in connection with any investment. The information contained in this document does not constitute any form of advice on any investment or related consequences of making any particular investment decision in any particular investment decision in any Fund. Each investor shall make his/her own appraisal of risk, goals, liquidity, taxes and other financial merit of his/her investment decisions. Views, opinions and estimates may change without notice and are based on a number of assumptions which may or may not eventuate or prove to be accurate. The scenarios presented are an estimate of future performance based on evidence from the past on how the value of this investment varies, and/or current market conditions and are not an exact indicator. What you will get will vary depending on how the market performs and how long you keep the investment/product.

Investments are subject to a variety of risks. The investments mentioned in this document may carry risks that are difficult to quantify and integrate into an investment assessment. In general, products such as equities, bonds, forex, or money market instruments bear risks, which are higher in the case of derivative, structured, and private equity products; these are aimed solely at investors who are able to understand their nature and characteristics and to bear their associated risks. On request, LOIM will be pleased to provide investors with more detailed information concerning risks associated with given instruments. The liquidity of an investment is subject to supply and demand. Some products may not have a well-established secondary market or in extreme market conditions may be difficult to value, resulting in price volatility and making it difficult to obtain a price to dispose of the asset. Where the Fund is denominated in a currency other than an investor's base currency, changes in the rate of exchange may have an adverse effect on price and income. All performance figures reflect the reinvestment of interest and dividends and do not take account the commissions and costs incurred on the issue and redemption of shares/units; performance figures are estimated and unaudited. Net performance shows the performance net of fees and expenses for the relevant fund/share class over the reference period. This document does not contain personalised recommendations or advice and is not intended to substitute any professional advice on investment in financial products. Neither this marketing communication nor this document nor any part of it shall form the basis of, or be relied on in connection with, any contract to

96

purchase or subscription to the Fund. Not all costs are listed in this document and the investor is recommended to refer to the Offering documents for more information.

The articles of association, the prospectus, the Key Information Document ("PRIIPS/KIDs"), and the subscription form are the only official Offering Documents of the Fund's shares (the "Offering Documents"). No party is authorised to provide information or make assurances that are not contained in the Offering Documents.

#### Access to documents in country of registrations:

The PRIIPS/KIDs are available in one of the official languages of your country and a Prospectus is available in English and French. The PRIIPS/KIDs and the Prospectus together with the Articles of Incorporation and the last annual and semi-annual financial report are available on <a href="www.loim.com">www.loim.com</a> or can be requested free of charge at the registered office of the Fund or of the Management Company, from the distributors of the Fund or from the local representatives as mentioned below. These Offering Documents are provided for information and illustration and is not a contractually binding document or an investment decision.

Please refer to the prospectus and the PRIIPS/KIDs before making any final investment decisions. Before making an investment in the Fund, an investor should read the entire Offering Documents, and in particular the risk factors pertaining to an investment in the Fund, consider carefully the suitability of such investment to his/her particular circumstances and, where necessary, obtain independent professional advice in respect of risks, as well as any legal, regulatory, credit, tax, and accounting consequences.

LOIM recognises that conflicts of interest may exist as a consequence of the distribution of the Fund issued or managed by entities within the Lombard Odier Group. LOIM has a Conflict of Interests policy to identify and manage such conflicts of interest and a copy of this policy is available on https://am.lombardodier.com/home/asset-management-regulatory-disc.html.

A summary of investor's rights relating to regarding complaints and litigation is available in English on https://am.lombardodier.com/home/asset-management-regulatory-disc.html.

**Limitation on Sale:** The shares issued for this Fund may only be publicly offered or sold in countries in which such a public offer or sale is permitted. Therefore, unless the

Management Company or representatives of the Management Company have filed an application with the local supervisory authorities and permission has been granted by the local supervisory authorities, and as long as no such application has been filed or no such permission granted by the supervisory authorities, this Fund does not represent an offer to buy investment shares

Not for US Person: The Fund has not been registered pursuant to the 1933 United States Securities Act. This document is not intended for any "U.S. Person" as defined in Regulation S of the Act, as amended or pursuant to the 1940 United States Investment Company Act as amended and will not be registered pursuant to the 1940 United States Investment Company Act as amended, or pursuant to other US federal laws. Therefore, the shares will not be publicly offered or sold in the United States. Neither this document nor any copy thereof may be sent, taken into, or distributed in the United States of America, any of its territories or possessions or areas subject to its jurisdiction, or to or for the benefit of a United States Person For this purpose, the term "United States Person" shall mean any citizen, national or resident of the United States of America, partnership organized or existing in any state, territory or possession of the United States of America, a corporation organized under the laws of the United States or of any state, territory or possession thereof, or any estate or trust that is subject to United States Federal income tax reparalless of the source of its income.

Important information on benchmarks: Any benchmarks/indices cited herein are provided for information purposes only. No benchmark/index is directly comparable to the investment objectives, strategy or universe of a fund. The performance of a benchmark shall not be indicative of past or future performance of any fund. It should not be assumed that the relevant fund will invest in any specific securities that comprise any index, nor should it be understood to mean that there is a correlation between such fund's returns and any index returns.

LOIM does not provide accounting, tax or legal advice.

**Data Protection:** You may be receiving this Communication because you have provided us your contact details. If this is the case, note that we may process your personal data for direct marketing purposes. For more information on Lombard Odier's data protection policy, please refer to www.lombardodier.com/privacy-policy