

LO Funds – Golden Age Syst. NAV Hdg, (CHF) M Fact Sheet (marketing document)

Thematic Equities • Equities

Domicile/Legal structure

Fund inception date

SFDR Classification

Currency of Fund

Fund manager

Currency of share class

Net assets (all classes)

Liquidity (sub./red.)

Min. investment

Management fee

Ongoing charge (30 September 2024)

3

risk-free or that capital is necessarily guaranteed or protected

This summary risk indicator (SRI) is a guide to the level of risk of this product compared to other products. Where there are less than 5 years worth of data,

missing returns are simulated using an appropriate benchmark. The SRI may change over time and should not be used as an indicator of future risk or returns. Even the lowest risk classification does not imply that the Sub-Fund is

TER max (31 March 2024)

2

RISK AND REWARD PROFILE

Distribution fee

FROC

1

CODES

Bloomberg

FISCAL INFORMATION UK - Reporting Status

DE - Investment-steuergesetz (InvStG)

Last dividend paid (27.11.2023)

Telekurs

ISIN

NAV

Low

Entry/Exit fees

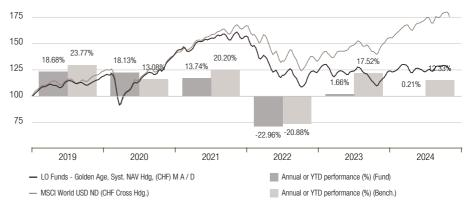
FUND FACTS

Legal Status

HIGHLIGHTS	5
------------	---

LO Funds - Golden Age is an actively managed long-only global equity strategy launched in November 2009. It invests in TR ND index over the long-term. The investment approach combines a fundamental bottom-up approach with a top down overlay to create a high conviction portfolio of around 40-60 positions. It focuses on names which should

invest in high quality companies with sustainable financial models, business practices and business models showing resilience and the ability to evolve and benefit from long term structural trends using LOIM proprietary ESG and Sustainability Profiling tools and methodologies.



Past performance does not predict future returns. Performances are displayed net of all costs except any entry and exit fees. Please refer to the cost section. Performance is subject to taxation which depends on the personal situation of each investor and may change in the future. Returns may increase or decrease as a result of currency fluctuations.

E.m.d				
Fund	Bench.	Fund	Bench	
0.21%	12.33%	-	-	
4.80%	15.12%	-	-	
-4.39%	-2.42%	-	-	
-1.06%	1.10%	-	-	
15.51%	27.38%	-	-	
-21.17%	6.21%	-7.58%	2.01%	
10.34%	49.59%	1.98%	8.35%	
38.52%	92.60%	3.30%	6.75%	
113.59%	219.93%	5.38%	8.37%	
	4.80% -4.39% -1.06% 15.51% -21.17% 10.34% 38.52%	4.80% 15.12% -4.39% -2.42% -1.06% 1.10% 15.51% 27.38% -21.17% 6.21% 10.34% 49.59% 38.52% 92.60%	4.80% 15.12% - -4.39% -2.42% - -1.06% 1.10% - 15.51% 27.38% - -21.17% 6.21% -7.58% 10.34% 49.59% 1.98% 38.52% 92.60% 3.30%	

STATISTICS 31.10.2019 - 31.10.2024	Fund	Bench.
Annualised volatility	17.82%	17.78%
Sharpe ratio	0.10	0.46
Max. drawdown	-32.72%	-27.11%
Correlation		0.933
Tracking error		6.53%

	Fund
Number of positions	49

31 October 2024

......

Luxembourg/SICAV

14 March 2003

UCITS

Article 8

CHF Hedged

daily, 15:00

0.825%

0.00%

0.35%

1.19%

1.18%

7

Class D

LU0866427783

LOGASCM LX

20290242

CHF 27 75

Equity Fund

CHE 0.23

No

High

0.00% / 0.00%

H. Grootveld, A. De Lamaze

CHF 287.06 million

EUR 3'000 or equivalent

6

5

Class A

LU0866427601

LOGACMA LX

20290239

CHF 28.60

USD

companies deriving a significant portion of their revenues from the ageing population theme. It has a bias towards developed markets and towards the Healthcare, Consumer and Financial sectors. It seeks to outperform the MSCI World outperform the broader market on a sustainable basis and invests only in cash-flow positive companies that avoid significant binary risk

The portfolio contains companies that, taken together, provide growth, quality, stability and predictability. It seeks to

NET CUMULATIVE PERFORMANCE AND ANNUAL PERFORMANCE IN CHF Dec 31, 2018 - Oct 31, 2024

Golden Aa

Invest in an ageing population

This is a marketing communication. Please refer to the prospectus of the Sub-Fund and to the KID before making any final investment decisions. Past performance is not a guide to future performance. The performance data do not take account of the commissions and costs incurred on the issue and redemption of units, performance is presented net of fees. The NAV of fund units and official prices of benchmarks are used for performance comparison purposes. Source of the figures: Lombard Odier. Please see important information at the end of this document Page 1/5

Fact Sheet (marketing document)

MONTHLY RETURNS	20	19	20	20	20)21	20	22	20	23	20	24
IN %	Fund	Bench.	Fund	Bench.	Fund	Bench.	Fund	Bench.	Fund	Bench.	Fund	Bench.
January	5.8	7.5	-1.0	-1.0	0.5	-1.1	-7.7	-5.5	5.7	6.7	-0.3	0.9
February	3.0	2.8	-6.8	-8.7	0.3	2.5	-3.3	-2.6	-3.5	-2.7	3.7	4.0
March	2.2	1.0	-12.4	-13.5	1.9	3.3	-2.7	2.6	-2.7	2.7	1.4	3.0
April	-0.2	3.3	9.6	10.7	5.1	4.4	-7.9	-8.9	2.2	1.4	-5.9	-4.1
Мау	-3.9	-6.0	5.9	4.7	2.1	1.4	-0.8	-0.0	-5.7	-1.4	2.0	4.1
June	6.9	6.1	1.7	2.5	0.0	1.5	-6.1	-8.8	6.3	5.6	-2.3	1.7
July	-0.8	0.2	5.5	4.4	2.1	1.7	5.5	7.7	3.0	2.9	3.0	1.4
August	-0.1	-2.3	3.2	6.5	0.7	2.4	-6.0	-4.5	-4.6	-2.8	3.0	2.1
September	-1.6	1.9	-1.3	-3.6	-4.4	-4.3	-8.9	-9.6	-6.4	-4.8	0.5	1.5
October	1.8	2.3	-1.9	-3.1	4.5	5.5	5.9	7.0	-5.6	-3.2	-4.4	-2.4
November	2.1	2.6	11.8	12.6	-4.2	-2.3	9.6	6.3	8.1	8.6		
December	2.5	2.7	5.0	4.0	4.9	4.1	-1.4	-4.6	6.7	4.4		
Year	18.7	23.8	18.1	13.1	13.7	20.2	-23.0	-20.9	1.7	17.5	0.2	12.3

The following risks may be materially relevant but may not always be adequately captured by the synthetic risk indicator and may cause additional loss:

Concentration risk: To the extent that the fund's investments are concentrated in a particular country, market, industry, sector or asset class, the fund may be susceptible to loss due to adverse occurrences affecting that country, market, industry, sector or asset class.

Emerging market risk: Significant investment in emerging markets may expose to difficulties when buying and selling investments. Emerging markets are also more likely to experience political uncertainty and investments held in these countries may not have the same protection as those held in more developed countries.

Active management risk: Active management relies on anticipating various market developments and/or security selection. There is a risk at any given time that the fund may not be invested in the highest-performing markets or securities. The fund's net asset value may also decline.

Before taking any investment decision, please read the latest version of the prospectus, the articles of incorporation, the Key Information Documents (KIDs) and the latest annual report and semi-annual report. Please pay attention to the Appendix B "Risk Factors Annex" of the prospectus.

Incorporation of extra-financial risks into the investment decision process may result in underweighting of profitable investments from the sub-fund's investment universe and may also lead the management of the sub-fund to underweight investments that will continue to perform. Sustainability risks may lead to a significant deterioration in the financial profile, profitability or reputation of an underlying investment and may therefore have a significant impact on its market price or liquidity.

The Fund has been classified as a financial product subject to Article 8 of Regulation (EU) 2019/2088 on sustainability-related disclosures in the financial sector (the "SFDR"). The Fund promotes, among other characteristics, environmental or social characteristics, or a combination of those characteristics, provided that the companies in which the investments are made follow good governance practices.

This is a marketing communication. Please refer to the prospectus of the Sub-Fund and to the KID before making any final investment decisions. Past performance is not a guide to future performance. The performance data do not take account of the commissions and costs incurred on the issue and redemption of units, performance is presented net of fees. The NAV of fund units and official prices of benchmarks are used for performance comparison purposes. Source of the figures: Lombard Odier. Please see important information at the end of this document. Page 2/5

17 - 96

Fact Sheet (marketing document)

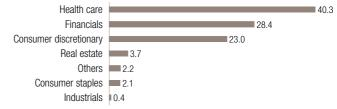
Fund Benchmark

- 96

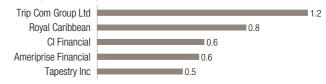
TOP 10 (IN %)

Abbott Laboratories	3.4
UnitedHealth Group	3.2
Skechers Usa A	3.1
Manulife Financial	3.1
Ameriprise Financial	3.1
Amundi SA	3.0
Nn Group	3.0
Service Corp Intl	2.9
Tapestry Inc	2.9
Hologic Inc	2.7
	1

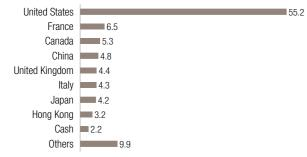
SECTORS (IN %)



INCREASED (SECURITIES)

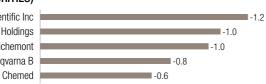


COUNTRIES (IN %)



REDUCED (SECURITIES)

Thermo Fisher Scientific Inc Iqvia Holdings Cie Fin. Richemont Husqvarna B



GLOSSARY

Risk and Reward Profile: This indicator (SRRI) represents the annualized historical volatility of the Sub-Fund over a 5-year period. Where there are less than 5 years worth of data, missing returns are simulated using an appropriate benchmark. The SRRI may change over time and should not be used as an indicator of future risk or returns. Even the lowest risk classification does not imply that the Sub-Fund is risk-free or that capital is necessarily guaranteed or protected.

Drawdown: A draw down is usually quoted as the percentage between the peak and trough of an investment during a specific period. It can help to compare an investment's

DISCLAIMER

This document is a **Marketing Communication** relating to **Lombard Odier Funds** and its **Sub-Fund ("LO Funds - Golden Age")** (altogether referred to as the "Fund"). This document is intended only for **Professional Investors** in the EU/EEA countries where the Fund is registered for distribution, within the meaning of the Markets in Financial Instruments Directive 2014/65/EU (MiFID) and is not intended for retail investors, nor for U.S. Persons as defined under Regulation S of the United States Securities Act of 1933, as amended.

This document is issued by **Lombard Odier Funds (Europe) S.A** (hereinafter the "Management Company"). The Management Company is authorised and regulated by the Commission de Surveillance du Secteur (the "CSSF") within the meaning of EU Directive 2009/65/EC and has its registered office at 291, Route d'Arlon, L-1150 Luxembourg. The Management Company is clustered within the Lombard Odier Investment Management Division ("LOIM") of Lombard Odier Group. LOIM is a trade name. The LOIM entities support in the preparation of this document and LOIM is a trade name. The Fund is authorized and regulated by the CSSF as a UCITS within the meaning of EU Directive 2009/65/EC, as amended.n

This document is the property of LOIM, is provided for information purposes only and is addressed for the recipient exclusively for its personal use. It may not be reproduced (in whole or in part), transmitted, modified, or used for any other purpose without the prior written permission of LOIM. It is not intended for distribution, publication, or used for any other purpose without the prior written permission of LOIM.

The contents of this document has not been reviewed by any regulatory authority in any jurisdictions and does not constitute an offer or a recommendation to subscribe for any securities or other financial instruments or products described herein.

It contains opinions of LOIM, as at the date of issue. These opinions and information contained herein in this document does not take into account all the specific circumstances of the addressee. Therefore, no representation is made that the investment strategies presented in this document are suitable or appropriate to the individual circumstances of any investors. Tax treatment depends on the individual circumstance of the investment be subject to change in the future. LOIM does not provide tax advice. Consequently, you must verify the above and all information provided in this document with the legal documents issued for the Fund or otherwise review it with your external tax advisors.

The information and analysis contained herein are based on sources believed to be reliable. While LOIM uses its best efforts to ensure that the content is created in good faith, with greatest care and with accuracy, it does not guarantee the timeliness, validity, reliability or completeness of the information contained in this document, neither does it warrant that the information is free from errors and omission not does it accept any liability for any loss or damage resulting from its use. All information and opinions as well as the prices indicated may change without notice. Particular contents of third parties are marked as such. LOIM assumes no liability for any indirect, incidental or consequential damages that are caused by or in connection with the use of such content.

The Source of the data has been mentioned wherever it was available. Unless otherwise stated, the data is prepared by LOIM.

An investment in the Fund is not suitable for all investors. The ownership of any investment decision(s) shall exclusively vest with the investor. Investment must be done after analysing all possible risk factors and by exercising of independent discretion. The investor must particularly ensure the suitability of an investment as regards with his/her financial situation, risk profile and investment objectives investing. There can be no assurance that the Fund's investment objective will be achieved or that there will be a return on capital. Past or estimated performance is not necessarily indicative of future results and no assurance can be made that profits will be achieved, or that substantial losses will not be incurred. The investor bears the risk of losses in connection with any investment. The information contained in this document does not constitute any form of advice on any investment of related consequences of making any particular investment decision in any particular investment decision in any Eund. Each investor shall make his/her own appraisal of risk, goals, liquidity, taxes and other financial merit of his/her investment decisions. Views, opinions and estimates may change without notice and are

possible reward to its risk.

Correlation: Correlation is a measure of how securities or asset classes move in relation to each other. Highly correlated investments tend to move up and down together while investments with low correlation tend to perform in different ways in different market conditions, providing investors with diversification benefits. Correlation is measured between 1 (perfect correlation) and -1 (perfect opposite correlation). A correlation coefficient of 0 suggests there is no correlation.

17 - 96

based on a number of assumptions which may or may not eventuate or prove to be accurate. The scenarios presented are an estimate of future performance based on evidence from the past on how the value of this investment varies, and/or current market conditions and are not an exact indicator. What you will get will vary depending on how the market performs and how long you keep the investment/product.

Investments are subject to a variety of risks: The investments mentioned in this document may carry risks that are difficult to quantify and integrate into an investment assessment. In general, products such as equities, bonds, forex, or money market instruments bear risks, which are higher in the case of derivative, structured, and private equity products; these are aimed solely at investors who are able to understand their nature and characteristics and to bear their associated risks. On request, LOIM will be pleased to provide investors with more detailed information concerning risks associated with given instruments. The liquidity of an investment is subject to supply and demand. Some products may not have a well-established secondary market or in extreme market conditions may be difficult to value, resulting in price volatility and making it difficult to obtain a price to dispose of the asset.

Where the Fund is denominated in a currency other than an investor's base currency, changes in the rate of exchange may have an adverse effect on price and income. All performance figures reflect the reinvestment of interest and dividends and do not take account the commissions and costs incurred on the issue and redemption of shares/units; performance figures are estimated and unaudited. Net performance shows the performance net of fees and expenses for the relevant fund/share class over the reference period. This document does not contain personalised recommendations or advice and is not intended to substitute any professional advice on investment in financial products. Neither this marketing communication nor this document nor any part of it shall form the basis of, or be relied on in connection with, any contract to purchase or subscription to the Fund. Not all costs are listed in this document and the investor is recommended to refer to the Offering documents for more information.

The articles of association, the prospectus, the Key Information Document ("PRIIPS/KIDs"), and the subscription form are the only official Offering Documents of the Fund's shares (the "Offering Documents"). No party is authorised to provide information or make assurances that are not contained in the Offering Documents.

Access to documents in country of registrations:

The PRIIPS/KIDs are available in one of the official languages of your country and a Prospectus is available in English, French, German and Italian . The PRIIPS/KIDs and the Prospectus together with the Articles of Incorporation and the last annual and semi-annual financial report are available on <u>www.loim.com</u> or can be requested free of charge at the registered office of the Fund or of the Management Company, from the distributors of the Fund or from the local representatives as mentioned below. These Offering Documents are provided for information and illustration and is not a contractually binding document or an information required by any legislative provisions and is not sufficient to take an investment decision.

Please refer to the prospectus and the PRIIPS/KIDs before making any final investment decisions. Before making an investment in the Fund, an investor should read the entire Offering Documents, and in particular the risk factors pertaining to an investment in the Fund, consider carefully the suitability of such investment to his/her particular circumstances and, where necessary, obtain independent professional advice in respect of **risks**, as well as any **legal, regulatory, credit, tax**, and **accounting consequences**.

LOIM recognises that conflicts of interest may exist as a consequence of the distribution of the Fund issued or managed by entities within the Lombard Odier Group. LOIM has a Conflict of Interests policy to identify and manage such conflicts of interest and a copy of this policy is available on https://am.lombardodier.com/home/asset-management-regulatory-disc.html.

A summary of investor's rights relating to regarding complaints and litigation is available in English on https://am.lombardodier.com/home/asset-management-regulatory-disc.html.

This Fund is classified as Article 8 under the Regulation (EU) 2019/2088 of the European Parliament and of the Council of 27 November 2019 on Sustainability-Related Disclosures in the Financial Services Sector ("SFDR"). A Summary of the sustainable website product

This is a marketing communication. Please refer to the prospectus of the Sub-Fund and to the KID before making any final investment decisions. Past performance is not a guide to future performance. The performance data do not take account of the commissions and costs incurred on the issue and redemption of units, performance is presented net of fees. The NAV of fund units and official prices of benchmarks are used for performance comparison purposes. Source of the figures: Lombard Odier. Please see important information at the end of this document. Page 4/5

Fact Sheet (marketing document)

17 - 96

disclosure is available in English in the "Sustainability-related Disclosure" section of the website fund page on "www loim com". Methodological limits: Assessment of sustainability risks is complex and may be based on ESG data which is difficult to obtain and incomplete, estimated, out of date or otherwise materially inaccurate. Even when identified, there can be no guarantee that these data will be correctly assessed.

A summary of the sustainable website entity level disclosure is available in English in the "Regulatory and voluntary" section of the website fund page on <u>Regulatory Disclosures -</u> <u>Asset Management - Lombard Odier</u>.

Limitation on Sale: The shares issued for this Fund may only be publicly offered or sold in countries in which such a public offer or sale is permitted. Therefore, unless the Management Company or representatives of the Management Company have filed an application with the local supervisory authorities and permission has been granted by the local supervisory authorities, and as long as no such application has been filed or no such permission granted by the supervisory authorities, this Fund does not represent an offer to buy investment shares.

Not for US Person: The Fund has not been registered pursuant to the 1933 United States Securities Act. This document is not intended for any "U.S. Person" as defined in Regulation S of the Act, as amended or pursuant to the 1940 United States Investment Company Act as amended and will not be registered pursuant to the 1940 United States Investment Company Act as amended, or pursuant to other US federal laws. Therefore, the shares will not be publicly offered or sold in the United States. Neither this document nor any copy thereof may be sent, taken into, or distributed in the United States Person" shall mean any citizen, national or resident of the United States of America, partnership organized or existing in any state, territory or possession of the United States of America, a corporation organized under the laws of the United States or of any state, territory or possession thereof, or any estate or trust that is subject to United States Federal income tax regardless of the source of its income.

The Fund is currently notified for marketing into a number of jurisdictions. The Management Company may decide to terminate the arrangements made for the marketing of the Fund at any time using the process contained in Article 93a of the UCITS Directive.

When the Fund is registered in the following jurisdictions, it is represented by the following Representatives:

Switzerland. The Fund is intended for Professional Investors only and has not been approved by the Swiss Financial Market Supervisory Authority FINMA (Autorité fédérale de surveillance des marchés financiers) for distribution in or from Switzerland to non-qualified investors pursuant to Article 120 of the Swiss Collective Investment Scheme Act of 23 June 2023 (the "CISA") . This is an advertising document. Representative: Lombard Odier Asset Management (Switzerland) SA, 6 av. Des Morgines, 1213 Petit-Lancy; Paying agent: Bank Lombard Odier & Co Ltd, 11 rue de la Corraterie, CH-1204 Geneva, Switzerland.

Important information on benchmarks: Any benchmarks/indices cited herein are provided for information purposes only. No benchmark/index is directly comparable to the investment objectives, strategy or universe of a fund. The performance of a benchmark shall not be indicative of past or future performance of any fund. It should not be assumed that the relevant fund will invest in any specific securities that comprise any index, nor should it be understood to mean that there is a correlation between such fund's returns and any index returns.

LOIM does not provide accounting, tax or legal advice.

MSCI: The "MSCI Parties" expressly disclaim all warranties (including, without limitation, all warranties of originality, accuracy, completeness, timeliness, non-infringement, market value and fitness for a specific purpose) with respect to MSCI information. In no event shall the MSCI Parties be liable for any direct, indirect, specific, incidental, punitive, consequential (including, without limitation, lost profits) or other damages. More information about the MSCI information and liability disclaimer: http://www.msci.com

Data Protection: You may be receiving this Communication because you have provided us your contact details. If this is the case, note that we may process your personal data for direct marketing purposes. For more information on Lombard Odier's data protection policy, please refer to www.lombardodier.com/privacy-policy.

©2024 Lombard Odier IM. All rights reserved.