

# MARKETING MATERIAL

# UBAM (CH) - SWISS SMALL AND MID CAP EQUITY

Class A CHF (distribution share)

# Factsheet | October 2024

FUND CHARACTE	ERISTICS
Fund domicile	SWITZERLAND
Currency	CHF
NAV	253.76
Fund's AUM	CHF 18.58 mio
Track record since	08 October 2010
Minimum investment	1 share
Subscription	Daily
Redemption	Daily
Price publication	www.ubp.com
Management fee All-in	1.40 %
Number of holdings	33
Last dividend/Date	21.08.2024
ISIN	CH0117983723
Telekurs	11798372
Bloomberg ticker	USEXECA SW
Index	SWISS SPI EXTRA - RI - CHF - Composite

The benchmark is for information purposes only. The investment objective does not aim at replicating the benchmark.

On 16 October 2015, UBAM (CH) - Swiss Excellence Equity became UBAM (CH) - Swiss Small and Mid Cap Equity, refocusing its investment strategy on small and midcap companies.

# SPECIFIC RISKS

Liquidity risk: A market's possible inability to absorb given trading volumes, thus affecting the purchase and sales of positions held by the sub-fund.

Counterparty risk: When a third party (borrower or structure) is not able to meet its obligations to the sub-fund, which may adversely affect the value.

Portfolio mainly invested in equities issued by companies quoted in Switzerland

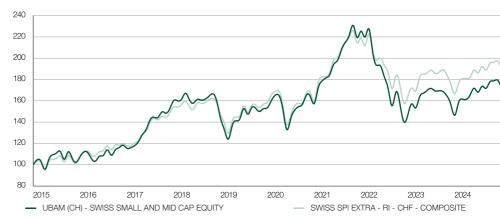
# ABOUT THE FUND

The fund offers access to global growth opportunities through high-quality Swiss small- and mid-cap stocks.

UBAM (CH) - Swiss Small and Mid Cap Equity is actively managed and integrates ESG considerations along its investment process. The Fund benefits from the Swiss legal fund structure.

The concentrated portfolio is a reflection of the investment team's high-conviction ideas in the Swiss non-large cap space.

# PERFORMANCE EVOLUTION CHF (NET OF FEES)



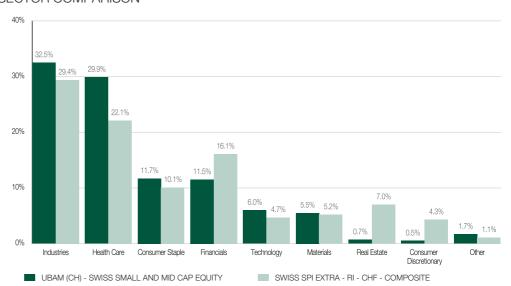
Performance over 10 years or since inception. Source of data: UBP. Exchange rate fluctuations can have a positive or a negative impact on performance. Past performance is not a reliable indicator of future results. The value of investments can fall as well as rise.

# PERFORMANCE HISTORY CHF (NET OF FEES)

	2024	YTD	2023	2022	2021	2020	2019
UBAM (CH) - SWISS SMALL AND MID CAP EQUITY	-4.31 %	6.22 %	5.92 %	-32.60 %	27.27 %	8.22 %	33.16 %
SWISS SPI EXTRA - RI - CHF - COMPOSITE	-3.96 %	4.94 %	6.53 %	-24.02 %	22.19 %	8.07 %	30.42 %
	3 months	6 months	1 year	3 years	5 years	10 Years	Since inception
UBAM (CH) - SWISS SMALL AND MID CAP EQUITY	-3.42 %	2.11 %	17.24 %	-23.49 %	12.86 %	73.83 %	160.89 %
SWISS SPI EXTRA - RI - CHF - COMPOSITE	-2.85 %	1.88 %	13.81 %	-13.51 %	19.45 %	91.85 %	194.89 %

Since launch. Source of data: UBP. Exchange rate fluctuations can have a positive or a negative impact on performance. Past performance is not a reliable indicator of future results. The value of investments can fall as well as rise. Past performance figures are stated in the currency of the share class and calculated with dividends reinvested; they are free of ongoing charges. The calculation does not take into account sales commissions and other fees, taxes and applicable costs to be paid by the investor. For example, with an investment of EUR 100, the actual investment would amount to EUR 99 in the case of an entrance fee of 1%. At investor level, additional costs may also be incurred (e. g. front-end load or custody fee charged by the financial intermediary).

# SECTOR COMPARISON

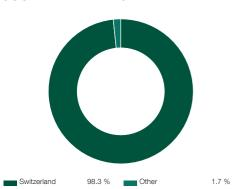


Source of data: UBP

# **UBAM (CH) - SWISS SMALL AND MID CAP EQUITY**

Source of data: UBF

#### COUNTRY BREAKDOWN



MAIN HOLDINGS				
Asset	Sector	Fund weight	Index weight	
SANDOZ GROUP AG	Health Care	8.3%	5.5%	
CHOCOLADEFABRIKEN LINDT &	Consumer Staples	8.1%	3.2%	
STRAUMANN HOLDING AG	Health Care	5.2%	4.3%	
VAT GROUP AG	Industrials	4.1%	3.1%	
BELIMO N AG	Industrials	4.0%	1.8%	
ACCELLERON N AG	Industrials	3.5%	1.4%	
FLUGHAFEN ZUERICH AG	Industrials	3.3%	1.2%	
SIG GROUP N AG	Materials	3.3%	2.1%	
GALDERMA GROUP N AG	Health Care	3.1%	2.0%	
SIEGFRIED HOLDING AG	Health Care	3.0%	1.6%	
			Source of data: UBP	

PORTFOLIO COMPOSITION - MONTHLY EVOLUTION

	October	September	August	July	June
Weight of the top ten holdings	45.82 %	45.89 %	45.50 %	44.27 %	43.59 %
Number of holdings	33	33	33	35	35
Large caps (> USD 10 billion)	31.18 %	31.69 %	31.51 %	28.98 %	29.17 %
Mid caps (USD 2-10 billion)	51.84 %	53.32 %	53.36 %	54.36 %	53.50 %
Small caps (< USD 2 billion)	16.98 %	14.99 %	15.13 %	16.66 %	17.33 %

Source of data: UBP

#### **ADMINISTRATION**

### General distributor

Union Bancaire Privée, UBP SA, 96-98 rue du Rhône, CH-1211 Geneva 1

#### **Fund Management Company**

GÉRIFONDS SA, 2 rue du Maupas, 1002 Lausanne

#### Custodian bank

Banque Cantonale Vaudoise, 14 place Saint François, 1003 Lausanne

Auditor PricewaterhouseCoopers SA, Genève

#### Legal form

Investment fund incorporated under Swiss law, belonging to the "Other funds for traditional investments" category

#### REGISTRATION AND DOCUMENTATION

#### Countries where Distribution is Authorised

Registered office

Gérifonds SA, Lausanne

# **GLOSSARY**

#### Benchmark

Index used as basis for measuring the performance of an investment fund. Also called

reference index or comparison index.

This is a marketing document and is intended for informational and/or marketing purposes only. It is intended to be used only by the person(s) to whom it was delivered. It may not be reproduced (in whole or in part) or delivered, given, sent, or in any other way made accessible, to any other person without the prior written approval of Union Bancaire Privée, UBP SA or any entity of the UBP Group (UBP). In particular, this document does not constitute an offer or solicitation to any person in Jersey. This document reflects the opinion of UBP as of the date of issue. This document is for distribution only to persons who are Professional Clients in Switzerland or Professional Clients or an equivalent category of investor in any other jurisdiction as defined by the relevant laws (all such persons together being referred to as "Relevant Persons").

This document is directed only at Relevant Persons and must not be acted on or relied on by persons who are not Relevant Persons. It is not intended for distribution, publication, or use, in

This document is directed only at Relevant Persons and must not be acted on or relied on by persons who are not Relevant Persons. It is not intended for distribution, publication, or use, in whole or in part, in any jurisdiction where such distribution, publication, or use would be unlawful, nor is it directed at any person or entity at which it would be unlawful to direct such a document. In particular, this document may not be distributed in the United States of America and/or to US persons (including US citizens residing outside the United States of America). This document has not been produced by UBP's financial analysts and is not to be considered financial research. It is not subject to any guidelines on financial research and independence of financial analysis. Reasonable efforts have been made to ensure that the content of this document is based on information and data obtained from reliable sources. However, UBP has not verified the information from third sources in this document and does not guarantee its accuracy or completeness. UBP makes no representations, provides no warranty and gives no undertaking, express or implied, regarding any of the information, projections or opinions contained herein, nor does it accept any liability whatsoever for any errors, omissions or misstatements. The information contained herein is subject to change without prior notice. UBP gives no undertaking to update this document or to correct any inaccuracies in twhich may become apparent. This document may refer to the past performance of investment interests. Past performance is not a guide to current or future results. The value of investment interests can fall as well as rise. Any capital invested may be at risk and investors may not get back some or all of their original capital. Any performance data included in this document does not take into account fees, commissions, and expenses charged on issuance and redemption of securities, nor any taxes that may be levied. Changes in exchange rates may cause increases or d regarding any securities or financial instruments mentioned herein and should independently determine the merits or suitability of any investment. Investors are invited to carefully read the

regarding any securities or financial instruments mentioned herein and should independently determine the merits or suitability of any investment. Investors are invited to carefully read the product features, risk warnings and the regulations set out in the prospectus or other legal documents and are advised to seek professional counsel from their financial, legal and tax advisors. In addition, the tax treatment of any investment in the fund(s) mentioned herein depends on each individual investor's circumstances.

The tax treatment of any investment in a fund depends on the investor's individual circumstances and may be subject to change in the future. This document should not be deemed an offer or a solicitation to buy, subscribe to, or sell any currency, funds, products, or financial instruments, to make any investment, or to participate in any particular trading strategy in any jurisdiction where such an offer or solicitation would not be authorised, or to any person to whom it would be unlawful to make such an offer or solicitation. Telephone calls to the telephone number stated in this document may be recorded. UBP will assume that callers to this number consent to this recording.

Pursuant to Regulation (EU) 2019/2088 of the European Parliament and of the Council of 27 November 2019 on sustainabilityrelated disclosures in the financial services sector (the "Disclosures Regulation" or "SFDR"), funds are required to make certain disclosures. Funds falling under the scope of Article 6 of the SFDR are those which have been deemed not to pursue an investment approach that explicitly promotes environmental or social characteristics or aims at sustainable investment. The investments underlying such financial products do not take into account the EU criteria for environmentally sustainable economic activities. Notwithstanding this classification, the Investment Managers may take account of certain sustainability risks as further described in the prospectus. In addition, unless otherwise specified, all funds apply

### **UBAM (CH) - SWISS SMALL AND MID CAP EQUITY**

Although the ESG Parties obtain information from sources they consider reliable, none of the ESG Parties warrants or guarantees the originality, accuracy and/or completeness of any data herein. None of the ESG Parties makes any express or implied warranties of any kind, and the ESG Parties hereby expressly disclaim all warranties of merchantability and fitness for a particular purpose, with respect to any data herein. None of the ESG Parties shall have any liability for any errors or omissions in connection with any data herein. Further, without limiting any of the foregoing, in no event shall any of the ESG Parties accept any liability for any direct, indirect, special, punitive, consequential or any other damages (including lost profits) even if notified of the

possibility of such damages.

Any subscriptions to funds not based on the funds' latest prospectuses with integrated fund contracts, KIDs, annual or semi-annual reports (the "Funds' Legal Documents") shall not be acceptable. The Funds' Legal Documents may be obtained free of charge from Gérifonds SA, 2 rue du Maupas, 1002 Lausanne, Switzerland; from BCV,14 place Saint François, 1003 Lausane, Switzerland; or from Union Bancaire Privée, UBP SA, 96–98 rue du Rhône, P.O. Box 1320, 1211 Geneva 1, Switzerland.

This content is being made available in the following countries:

Switzerland: UBP is authorised and regulated in Switzerland by the Swiss Financial Market Supervisory Authority (FINMA). The head office is Union Bancaire Privée, UBP SA, 96-98 rue du Rhône, P.O. Box 1320, 1211 Geneva 1, Switzerland.ubp@ubp.com | www.ubp.com

Rhône, P.O. Box 1320, 1211 Geneva 1, Switzerland.ubp@ubp.com | www.ubp.com | www.ubp.c

Hong Kong: UBP Asset Management Asia Limited ("UBP AM Asia") is licensed with the Securities and Futures Commission (CE No.: AOB278) to carry out Type 1 – Dealing in Securities, Type 4 – Advising on Securities and Type 9 – Asset Management regulated activities. The document is intended only for Institutional, Corporate or Individual Professional Investors and not for public distribution. The contents of this document have not been reviewed by the Securities and Futures Commission ("SFC") in Hong Kong. This product is not authorized by the SFC. The contents of this document and any attachments/links contained in it are for general information only and are not advice. The information does not take into account your specific investment objectives, financial situation and investment needs and is not designed as a substitute for professional advice. You should seek independent professional advice regarding the suitability of an investment product, taking into account your specific investment objectives, financial situation and investment needs before making an investment. The contents of this document and any attachments/links contained in it have been obtained from sources believed to be reliable, but not guaranteed.

Singapore: This document is intended only for (a) accredited investors as defined under section 4A(1)(a) of the Securities and Futures Act 2001 of Singapore ("SFA") read with regulation 2 of the Securities and Futures Act 2001 of Singapore ("SFA") read with regulation 2 of the Securities and Futures Act 2001 of Singapore ("SFA") read with regulation 2 of the Securities and Futures Act 2001 of Singapore ("SFA") read with regulation 2 of the Securities and Futures Act 2001 of Singapore ("SFA") read with regulation 2 of the Securities and Futures Act 2001 of Singapore ("SFA") read with regulation 2 of the Securities and Futures Act 2001 of Singapore ("SFA") read with regulation 2 of the Securities and Futures Act 2001 of Singapore ("SFA") read with regulation 2 of the Securities and Futures Act 2001 of S

Singapore: This document is intended only for (a) accredited investors as defined under section 4A(1)(a) of the Securities and Futures Act 2001 of Singapore ("SFA") read with regulation 2 of the Securities and Futures (Classes of Investors) Regulations 2018, and (b) institutional investors as defined under section 4A(1)(c) of the SFA read with regulation 3 of the Securities and Futures (Classes of Investors) Regulations 2018 and the Securities and Futures (Classes of Investors) Regulations 2018 and the Securities and Futures (Classes of Investors) Regulations 2018 may be satisfied, only persons who have expressly consented (or are deemed to have consented) to being treated as accredited investors can be considered to be accredited investors. Persons other than accredited investors or institutional investors under the SFA must not act upon or rely upon any of the information in this document. This document has not been registered as an information memorandum with, nor reviewed by, the Monetary Authority of Singapore ("MAS"). Accordingly, this document and any other document or material in connection with the offer or sale, or invitation for subscription or purchase, of this product may not be circulated or distributed, nor may the product be offered or sold, or be made the subject of an invitation for subscription or purchase, whether directly or indirectly, to persons in Singapore other than (i) to institutional investors under Section 274 or 304 of the SFA, (ii) to relevant persons pursuant to Section 275(1) or any person pursuant to Section 275(1) or 305(2) of the SFA. Any dealings with accredited investors and institutional investors in Singapore shall be exclusively conducted by an entity duly licensed and/or regulated in Singapore by MAS.

By accepting this document and any other material in relation to this product, the recipient represents and warrants his/hers/its eligibility to receive such document under the restrictions sectoringly.

Jersey: Union Bancaire Privée, UBP SA, Jersey Branch is regulated b