

Data as of 31.08.2024

Objectives and investment universe

Asset class Commodities
Style Semi-active strategy

BCV COMMODITY FUND is an investment fund incorporated under Swiss law with multiple sub-funds, in the category "Other traditional investment funds". The investment objective of the BCV Commodity Subfund is to generate returns close to or greater than those of the commodities market by focusing on a "long only" approach. The Subfund includes the four main commodity sectors, namely energy, base metals, precious metals, and agricultural material. The portfolio is managed according to a fundamental approach based on the portfolio manager's convictions. At least two-thirds of the Subfund's assets are invested in commodities and precious metals. This exposure is achieved primarily via derivatives (swaps and futures). Forward derivatives are used to hedge currency exchange risks.

(EUR) A Class, open to all investors. Euro is the reference currency

Fund facts

Legal structure Mutual Fund
Fund domicile Switzerland
Fund manager Luc Hinz
Claudio Semadeni

Benchmark BCOM TR**
Launch date 11.07.2006

 Security number / ISIN
 2607339 / CH0026073392

 Base currency
 EUR

 Liquidity
 Daily

 NAV
 EUR 32.31

 High / Low 2024
 EUR 35.16 / 31.63

 Fund assets in million
 USD 119.55

Flat fee 1.60%
TER as of 30.06.2024 1.60%
Last distribution (gross) EUR 1.00

Incidental subscription/redemption fees (in favour of the fund) : $0.04\% \ / \ 0.04\%$

Issue and redemption of units

Cut-off day/time for client orders D-1 11:00*

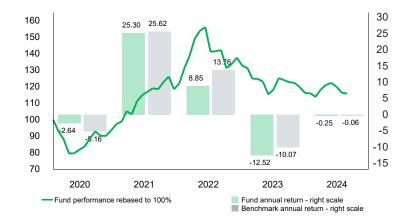
NAV date (reference date for market D

prices)

Value date D+2 Liquidity Daily

Performance in EUR (%)

					annualised			
	1 Month	3 M.	YTD	1 Year	3 Years	5 Years		
Fund	-0.40	-5.25	-0.25	-6.53	-0.75	3.77		
Index	-0.10	-5.85	-0.06	-5.77	1.69	4.95		
Volatility ⁽¹⁾				10.04	15.73	15.29		
Index				11.11	16.83	16.20		
Sharpe Ratio ⁽¹⁾				-1.09	-0.19	0.17		
Index				-0.87	-0.02	0.24		
Tracking error				1.72	2.75	2.95		



Risk profile



The synthetic risk indicator (SRI) is used to assess the risk level of this product compared to others, taking into account market and credit risks. Its calculation method is based on the assumption that the investor holds the fund for the recommended holding period.

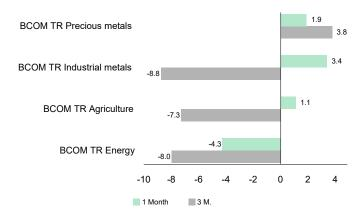
^{**} Benchmark: BCOM TR hedged in EUR

^{*} cut-off time with BCV

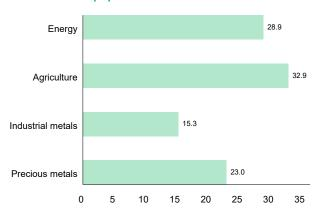


Data as of 31.08.2024

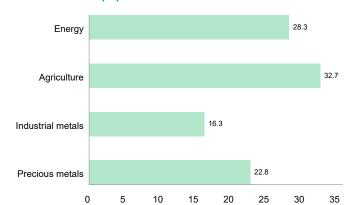
Performance in USD (%)



Fund allocation (%)



Index allocation (%)



Statistics over 3 years***	Fund	Index	Fund vs Index	
Total return	-2.24%	5.15%	Tracking error	2.75
Annualised return	-0.75%	1.69%	Information ratio	-0.86
Sharpe Ratio ⁽¹⁾	-0.19	-0.02	Beta	0.91
Positive months	47.22%	50.00%	Correlation	0.99
Max drawdown ⁽¹⁾	-30.64%	-27.96%		
Risk free rate	2.00%			

^{***} or since inception if less than 3 years

Monthly performance in EUR (%)

	2020		2021		2022		2023		2024	
	Fund	Benchmark	Fund	Benchmark	Fund	Benchmark	Fund	Benchmark	Fund	Benchmark
January	-7.19	-7.65	1.61	2.57	7.94	8.84	-1.21	-0.70	-0.15	0.28
February	-4.91	-5.25	6.34	6.42	5.24	6.16	-4.83	-4.99	-1.83	-1.61
March	-9.79	-13.01	-1.76	-2.30	7.67	8.60	-0.03	-0.39	3.95	3.20
April	0.02	-1.66	7.69	8.03	3.20	4.28	-1.40	-0.90	2.36	2.60
May	2.84	4.22	3.29	2.64	1.40	1.37	-6.26	-6.02	0.95	1.61
June	2.34	2.20	1.79	1.84	-9.60	-11.21	2.51	3.76	-1.94	-1.68
July	5.78	5.35	1.73	1.78	0.30	4.18	5.89	6.03	-2.99	-4.14
August	4.87	6.62	-0.41	-0.36	0.44	-0.12	-1.00	-0.94	-0.40	-0.10
September	-2.85	-3.49	3.56	5.00	-7.72	-8.53	-1.01	-0.85		
October	-0.15	1.36	2.78	2.53	1.94	1.76	-0.31	0.14		
November	3.63	3.35	-6.10	-7.57	2.87	2.42	-2.16	-2.31		
December	4.18	4.75	2.97	3.35	-3.49	-2.64	-2.94	-2.79		
Year	-2.64	-5.16	25.30	25.62	8.85	13.76	-12.52	-10.07	-0.25	-0.06





Data as of 31.08.2024

BCV Asset Management Place St-François 14 1003 Lausanne

Tel. 021/212 20 51 Fmail: fonds@bcv.ch Website: www.bcv.ch/invest

BCV Fund Desk Place St-François 14 1003 Lausanne - Suisse

Tel. 021/212 40 26 Fax. 021/212 16 56 Email: fund.desk@bcv.ch

Email: fonds@bcv.ch

BCV Asset Management

Talstrasse 70 8001 Zürich

Tel. 044/ 388 71 30

(1) Calculation frequency of risk data: weekly

Sources: BCV / GERIFONDS / BLOOMBERG

Copyright BCV

IMPORTANT INFORMATION

This document is a monthly marketing sheet. The information and opinions contained in this document were obtained from reliable sources at the time of publication. BCV disclaims allliability or responsibility for any loss or damages of any kind relating to such information or opinions, which may be changed without notice. This document was drawn up by BCV's Asset Management Department purely for information purposes, and does not constitute an invitation to make an offer, an offer to buy or sell, a personalized investment recommendation or financial analysis within the meaning of the Swiss Bankers Association's "Directives on the independence of financial research." Interim and annual reports, prospectuses, contracts and KID concerning funds managed or distributed by BCV may be obtained free of charge from BCV (place St-François 14, 1003 Lausanne, Switzerland) or from the fund manager GERIFONDS SA (www.gerifonds.ch). The risks inherent in certain investments, particularly alternative investments, derivatives and investments in emerging markets, may not be suitable for all investors. For more detailed information on these products, please read the Swiss Banking brochure on special risks in securities trading. Past performance is no guarantee of current or future performance. The performance data don't take into account commissions or fees for the issuance/purchase or redemption/sale of units. The contents of this publication may have been used by BCV Group prior to their release. Distribution of this document and/or the sale of certain products may be prohibited or subject to restrictions for persons in jurisdictions other than Switzerland (e.g. EU, UK, USA and US persons).