

Synchrony LPP 40 J

Net Asset Value

Fund assets (m)

Beta (5 years)*

Volatility (5 years)* Tracking error (5 years)*

Correlation (5 years)*

Capitalisation Fund

- Direct investment or via investment funds in equities, investment grade bonds, real estate and money market instruments
- · Active management fund reflecting the BCGE Group's investment strategy with a moderate risk profile
- Allocation with a significant preponderance of investment in Switzerland and maximum foreign currency exposure of 30%
- Objective: to obtain a balance between fixed income and capital growth

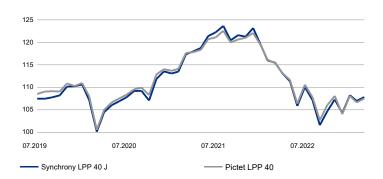
					MSCI RATI	
2021	2022	2023	5 Years	YTD	Jul 24	

CHF 132.35	%	2019	2020	2021	2022	2023	5 Years	YTD	Jul 24	
	Fd NAV	14.04	3.00	8.50	-15.36	5.82	10.03	7.17	0.89	
7.87%	Index	12.36	3.39	7.07	-14.80	7.10	11.16	8.28	0.97	
1.24	Total Return Performance									

0.99 Benchmark: Pictet LPP 2000 - LPP40 1.03

* Les informations techniques et les données de performance sont basées sur les VNIs de la classe B jusqu'au 24.04.2022, auxquelles les VNIs de la classe J sont chaînées à compter de la date de son lancement, le 25.04.2022. La classe J diffère de la classe B par ses conditions d'accès et par le taux de sa commission forfaitaire globale moins élevé.

Fund domicile Custodian bank	Switzerland BCV
Portfolio Manager (BCGE)	Jules Munier
Class launch date	25.04.2022
Class base currency	CHF
Class all in fee Class TER as of 15.09.2023	0.50% 0.92%
Year-end closing date	15 March
Liquidity	Daily
Cut-off	09:30

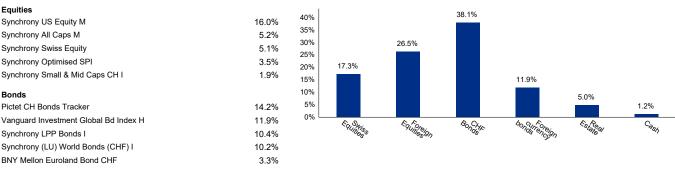


Major Holdings

Equities

Bonds

Investment Categories



Percentage of investment in CHF: 72.89%





July 2024

Distribution

.

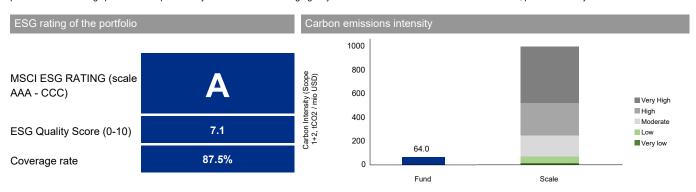


Synchrony LPP 40 J

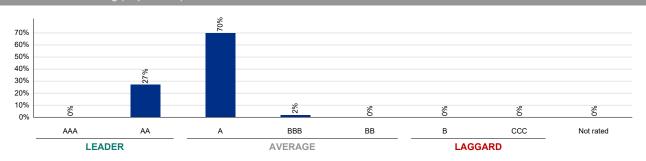
ISIN CH1139995844

July 2024

Banque Cantonale de Genève has opted for an independent external rating policy for its investment products in the area of ESG (Environment, Social and Governance) parameters. The ratings presented are provided by the extra-financial rating agency MSCI ESG Research LCC. For more information, please contact your advisor.



Distribution of ESG rating (all positions)



ESG rating of the main positions

Name	Weight	Coverage rate	ESG Rating	ESG Quality Score	Carbon Intensity
Equities					
Synchrony US Equity M	16.0%	100.0%	А	6.8	85.2
Synchrony All Caps M	5.2%	99.3%	AA	8	23.1
Synchrony Swiss Equity	5.1%	99.1%	AA	8	19.9
Synchrony Optimised SPI	3.5%	99.1%	AA	7.8	95.3
Synchrony Small & Mid Caps CH I	1.9%	99.5%	AA	7.3	20.6
Bonds					
Pictet CH Bonds Tracker	14.2%	90.5%	А	7.1	11
Vanguard Investment Global Bd Index H	11.9%	85.8%	А	6.4	183.1
Synchrony LPP Bonds I	10.4%	80.6%	А	6.9	15.5
Synchrony (LU) World Bonds (CHF) I	10.2%	81.7%	А	7.1	36.4
BNY Mellon Euroland Bond CHF	3.3%	67.2%	А	6.9	33.8

© 2020 MSCI ESG Research LLC. Reproduced by permission

Although Banque Cantonale de Genève's information providers, including, without limitation, MSCI ESG Research LLC and its affiliates (the "ESG Parties"), obtain information (the "Information") from sources believed to be reliable, the ESG Parties do not warrant the originality, accuracy and/or completeness of the data presented herein and disclaim all warranties, express or implied, including those of merchantability and fitness for a particular purpose. The Information may only be used for your internal use and may not be reproduced. It may not be reproduced or redistributed in any form and may not be used as the basis for or as a component of any financial instruments or products or indices. Furthermore, none of the Information may in itself be used to determine which securities to buy or sell or when to buy or sell them. The ESG Parties shall not be liable for any errors or omissions in connection with the data presented herein, nor for any direct, indirect, special, punitive, consequential or other damages (including lost profits), even if they have been advised of the possibility of such damages.

This document is a monthly marketing sheet. The information in this document is based on reliable data and statistics. The performances mentioned are provided for information purposes only and are not guaranteed for the future. Past performance should not be taken as an indicator of current or future performance. The performance does not take into account commissions and fees charged upon the issuance and redemption of units. Neither Banque Cantonale de Genève nor the BCGE Group can be held responsible for them. The annual and semi-annual reports, the prospectuses with integrated fund contracts, as well as the key information for investors of the investment funds managed or sold by BCGE can be obtained free of charge from BCGE, Geneva, or from the fund management company GERIFONDS SA (www.gerifonds.ch).

Distribution