

Synchrony LPP Bonds J

Distribution

Δ

- 1

ISIN CH1139995828

September 2024

J Class: open to investors within the meaning of Art. 38a al. 1 OIA and authorised to invest under a specific written agreement signed with an entity of the BCGE group.

> CHF 110.00 CHF 107.55

4.66%

0.99%

Fund Profile

Net Asset Value

Fund assets (m) Volatility (5 years)*

Average yield

Modified duration

Average coupon

Beta (5 years)*

Tracking error (5 years)*

Correlation (5 years)*

Capitalisation Fund

• Direct investments in investment grade (AAA-BBB) CHF-denominated bonds

Actively managed fund based on quantitative methodology

· Objective: long-term capital preservation with regular returns

									CI ESG ATING
Performa	ance in C	CHF*							
%	2019	2020	2021	2022	2023	5 Years	YTD	Sep 24	
Fd NAV	1.32	-0.48	-1.96	-11.18	7.00	-5.13	3.83	0.81	
Index	3.05	0.90	-1.82	-12.10	7.36	-4.47	3.99	0.69	

Total Return Performance 6.65 Years

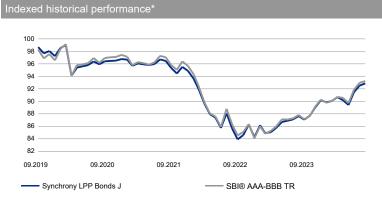
Benchmark: SBI® AAA-BBB TR

1.27% *Technical information and performance data are based on the NAVs of class B until 10.07.2022, to which the NAVs 0.80

of class J are chained from the date of its launch, 11.07.2022. The J class differs from the B class by its access

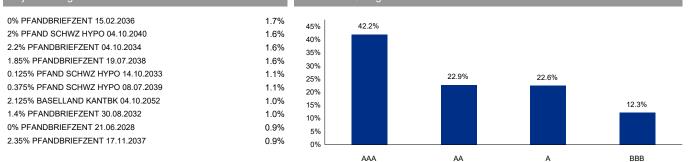
0.99 conditions and by the lower rate of its global flat fee. 0.91

Fund domicile	Switzerland
Custodian bank	BCV
Portfolio Manager (BCGE)	Loyal Finance AG
Class launch date	11.07.2022
Class base currency	CHF
Class all in fee	0.30%
Class TER as of 15.09.2023	0.29%
Year-end closing date	15 March
Rating average	AA
Liquidity	Daily
Cut-off	16:00



Major Holdings

Investment Categories



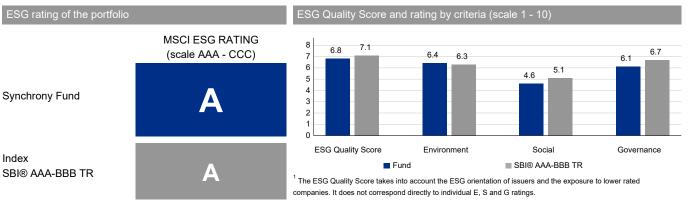


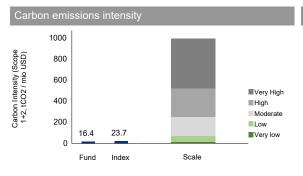
Synchrony LPP Bonds J

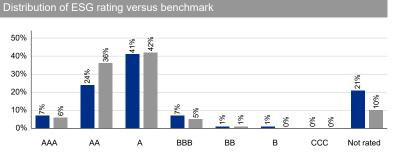
ISIN CH1139995828

September 2024

Banque Cantonale de Genève has opted for an independent external rating policy for its investment products in the area of ESG (Environment, Social and Governance) parameters. The ratings presented are provided by the extra-financial rating agency MSCI ESG Research LCC. For more information, please contact your advisor.







R AVERAGE

AGE LAGGARD SBI® AAA-BBB TR

Major Holdings

Name	Weight	ESG Rating	Score - E	Score - S	Score - G	Controversies
0% PFANDBRIEFZENT 15.02.2036	1.7%	А	5.7	4.1	6.4	0
2% PFAND SCHWZ HYPO 04.10.2040	1.6%	А	5.7	4.1	5.2	0
2.2% PFANDBRIEFZENT 04.10.2034	1.6%	А	5.7	4.1	6.4	0
1.85% PFANDBRIEFZENT 19.07.2038	1.6%	А	5.7	4.1	6.4	0
0.125% PFAND SCHWZ HYPO 14.10.2033	1.1%	А	5.7	4.1	5.2	0
0.375% PFAND SCHWZ HYPO 08.07.2039	1.1%	А	5.7	4.1	5.2	0
2.125% BASELLAND KANTBK 04.10.2052	1%	AA	7.5	4.8	5.6	0
1.4% PFANDBRIEFZENT 30.08.2032	1%	А	5.7	4.1	6.4	0
0% PFANDBRIEFZENT 21.06.2028	0.9%	А	5.7	4.1	6.4	0
2.35% PFANDBRIEFZENT 17.11.2037	0.9%	А	5.7	4.1	6.4	0

LEADER

© 2020 MSCI ESG Research LLC. Reproduced by permission

Although Banque Cantonale de Genève's information providers, including, without limitation, MSCI ESG Research LLC and its affiliates (the "ESG Parties"), obtain information (the "Information") from sources believed to be reliable, the ESG Parties do not warrant the originality, accuracy and/or completeness of the data presented herein and disclaim all warranties, express or implied, including those of merchantability and fitness for a particular purpose. The Information may only be used for your internal use and may not be reproduced. It may not be reproduced or redistributed in any form and may not be used as the basis for or as a component of any financial instruments or products or indices. Furthermore, none of the Information may in itself be used to determine which securities to buy or sell or when to buy or sell them. The ESG Parties shall not be liable for any errors or omissions in connection with the data presented herein, nor for any direct, indirect, special, punitive, consequential or other damages (including lost profits), even if they have been advised of the possibility of such damages.

This document is a monthly marketing sheet. The information in this document is based on reliable data and statistics. The performances mentioned are provided for information purposes only and are not guaranteed for the future. Past performance should not be taken as an indicator of current or future performance. The performance does not take into account commissions and fees charged upon the issuance and redemption of units. Neither Banque Cantonale de Genève nor the BCGE Group can be held responsible for them. The annual and semi-annual reports, the prospectuses with integrated fund contracts, as well as the key information for investors of the investment funds managed or sold by BCGE can be obtained free of charge from BCGE, Geneva, or from the fund management company GERIFONDS SA (www.gerifonds.ch).

