

Data as of 31.01.2025

Objectives and investment universe

Asset class	Bonds
Category	Government Securities

The objective of the BCV Fiscal Strength Government Bond Fund is to outperform its long-term benchmark made up of government bonds. The portfolio is dynamically managed through a comprehensive analysis of the fundamentals of the countries concerned, as well as an evaluation of its maturities and the related interest rate and exchange rate risks. This Fund is intended for investors seeking to diversify their assets into international government bonds with the Swiss franc as their money of reference. Currency risks, however, are not systematically hedged

Class Z: open to qualified investors who have previously concluded a specific written agreement with Banque Cantonale Vaudoise for the remuneration of its asset management activities.

Fund facts

Legal structure	Mutual Fund
Fund domicile	Switzerland
Fund manager	Julien Marcel
	David Wehrli
Benchmark	BBG GI. Tsy Fiscal Str.
Launch date	14.06.2017
Security number / ISIN	36427677 / CH0364276771
Base currency	CHF
Liquidity	Daily
NAV	CHF 76.85
High / Low 2025	CHF 77.00 / 75.37
Fund assets in million	CHF 631.25
Flat fee*	0.09%
TER as of 30.09.2024	0.11%
Last distribution (gross)	CHF 1.60

Incidental subscription/redemption fees (in favour of the fund) : 0.05% / 0.05%

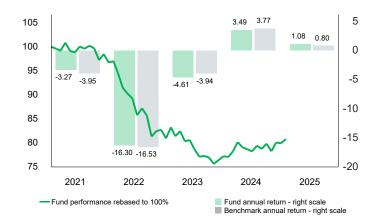
* management fees invoiced seperately

Issue and redemption of units

Cut-off day/time for client orders	D 16:00*
NAV date (reference date for market prices)	D
Value date	D+2
Liquidity	Daily
* cut-off time with BCV	

Performance in CHF (%)

		·			annua	lised
	1 Month	3 M.	YTD	1 Year	3 Years	5 Years
Fund	1.08	3.21	1.08	4.81	-5.92	-4.13
Index	0.80	3.10	0.80	4.75	-5.78	-4.28
Volatility ⁽¹⁾				4.70	6.71	5.87
Index				4.39	6.28	5.55
Sharpe Ratio ⁽¹⁾				0.79	-0.96	-0.73
Index				0.81	-1.01	-0.80
Tracking error				1.08	1.14	0.95



Risk profile

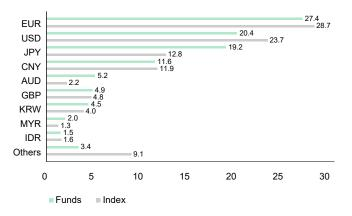
Lower risk						Higher risk
1	2	3	4	5	6	7

The synthetic risk indicator (SRI) is used to assess the risk level of this product compared to others, taking into account market and credit risks. Its calculation method is based on the assumption that the investor holds the fund for the recommended holding period.

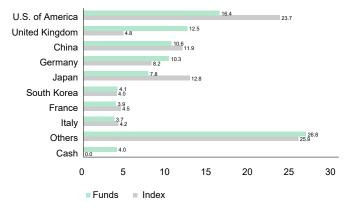


Data as of 31.01.2025

Currency zone breakdown (%)

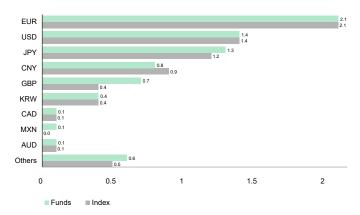


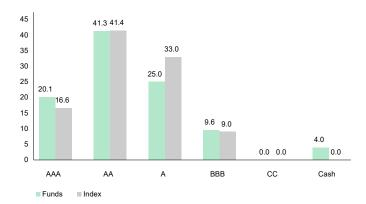
Répartition géographique (%)



Contribution to duration

Debtors quality (%)





Statistics over 3 years***	Fund	Index	Fund vs Index		Characteristics	Fund	Index
Total return	-16.72%	-16.35%	Tracking error	1.14	Duration (year)	7.65	7.25
Annualised return	-5.92%	-5.78%	Beta	1.05	Yield (%)	3.55	3.13
Sharpe Ratio ⁽¹⁾	-0.96	-1.01	Correlation	0.99	Coupon (%)	2.44	2.60
Positive months	41.67%	47.22%			Spread (bp)	10	10
Max drawdown ⁽¹⁾	-23.09%	-22.53%			Rating average	AA/AA-	AA-/A+
Diak frag rate	0.000/				Number of positions	288	1878
Risk free rate	0.80%						

*** or since inception if less than 3 years

Monthly performance in CHF (%)

	2021		2022		2023		2024		2025	
	Fund	Benchmark	Fund	Benchmark	Fund	Benchmark	Fund	Benchmark	Fund	Benchmark
January	-0.40	-0.47	0.29	0.26	2.81	2.82	-0.20	-0.14	1.08	0.80
February	-0.41	-0.44	-2.50	-2.46	-2.22	-2.02	1.50	1.40		
March	1.67	1.55	-3.29	-3.20	1.29	1.18	2.47	2.57		
April	-1.72	-1.74	-1.32	-0.92	-2.54	-2.36	-1.35	-0.93		
May	-0.27	-0.28	-1.12	-1.25	0.30	0.33	-0.52	-0.60		
June	1.25	1.19	-3.91	-3.76	-2.40	-2.01	-0.56	-0.55		
July	-0.48	-0.45	1.68	1.33	-1.94	-2.19	1.51	0.87		
August	0.64	0.59	-1.73	-1.94	0.23	0.14	-0.82	-0.87		
September	-0.53	-0.61	-5.08	-4.62	-0.43	0.17	1.39	1.38		
October	-2.46	-2.43	1.39	1.11	-1.73	-1.59	-1.97	-1.62		
November	1.27	1.01	0.31	0.02	1.02	0.65	2.34	2.07		
December	-1.78	-1.86	-2.12	-2.30	1.06	1.03	-0.22	0.20		
Year	-3.27	-3.95	-16.30	-16.53	-4.61	-3.94	3.49	3.77	1.08	0.80



Data as of 31.01.2025

BCV Asset Management Place St-François 14 1003 Lausanne

Tel. 021/212 20 51 Email: fonds@bcv.ch Website: www.bcv.ch/invest

BCV Fund Desk Place St-François 14 1003 Lausanne - Suisse

Tel. 021/212 40 26 Fax. 021/212 16 56 Email: fund.desk@bcv.ch

⁽¹⁾Calculation frequency of risk data: weekly

Sources: BCV / GERIFONDS / BLOOMBERG Copyright BCV

IMPORTANT INFORMATION

This document is a monthly marketing sheet. The information and opinions contained in this document were obtained from reliable sources at the time of publication. BCV disclaims allliability or responsibility for any loss or damages of any kind relating to such information or opinions, which may be changed without notice. This document was drawn up by BCV's Asset Management Department purely for information purposes, and does not constitute an invitation to make an offer, an offer to buy or sell, a personalized investment recommendation or financial analysis within the meaning of the Swiss Bankers Association's "Directives on the independence of financial research." Interim and annual reports, prospectuses, contracts and KID concerning funds managed or distributed by BCV may be obtained free of charge from BCV (place St-François 14, 1003 Lausanne, Switzerland) or from the fund manager GERIFONDS SA (www.gerifonds.ch). The risks inherent in certain investments, particularly alternative investments, derivatives and investments in emerging markets, may not be suitable for all investors. For more detailed information on these products, please read the Swiss Banking brochure on special risks in securities trading. Past performance is no guarantee of current or future performance. The performance data don't take into account commissions or fees for the issuance/purchase or redemption/sale of units. The contents of this publication may have been used by BCV Group prior to their release. Distribution of this document and/or the sale of certain products may be prohibited or subject to restrictions for persons in jurisdictions other than Switzerland (e.g. EU, UK, USA and US persons).

BCV Asset Management Talstrasse 70 8001 Zürich

Tel. 044/ 388 71 30 Email: fonds@bcv.ch