

Data as of 31.05.2024

Objectives and investment universe

Asset class	Foreign bonds
Category	Swiss Franc

The objective of this sub-fund is to achieve, through passive management, a performance which, disregarding costs, matches that of its benchmark index, the SBI® Foreign AAA-BBB. The sub-fund aims to reduce the tracking error relative to this benchmark by adopting optimised sampling, i.e. methodical selection of a number of securities whose behaviour will be representative of the benchmark. The mix of assets in the sub-fund cannot, under any circumstances, diverge markedly from the breakdown of the benchmark in terms of either sectors or borrowers' credit ratings.

Class I: open to (i) qualified investors, (ii) to investors whose units are subscribed for under a management or advisory mandate according to the terms of the fund contract, and (iii) to collective investment schemes

Fund facts

Legal structure Fund domicile Fund manager

Benchmark Launch date Security number / ISIN Base currency Liquidity NAV High / Low 2024 Fund assets in million Flat fee TER as of 30.09.2023 Last distribution (gross) Mutual Fund Switzerland Diederik Racine Julien Marcel SBI® Foreign AAA-BBB 17.08.2009 10290792 / CH0102907927 CHF Daily CHF 94.96 CHF 95.68 / 94.33 CHF 300.60 0.25% 0.25% CHF 0.55

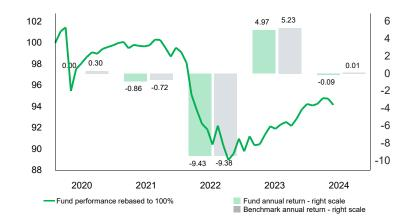
Incidental subscription/redemption fees (in favour of the fund) : $0.30\% \ / \ 0.20\%$

Issue and redemption of units

Cut-off day/time for client orders	D 14:00*
NAV date (reference date for market	D
prices)	
Value date	D+2
Liquidity	Daily
* cut-off time with BCV	

Performance in CHF (%)

					annua	alised
	1 Month	3 M.	YTD	1 Year	3 Years	5 Years
Fund	-0.63	-0.11	-0.09	2.18	-1.88	-1.20
Index	-0.65	-0.06	0.01	3.13	-1.73	-1.02
Volatility ⁽¹⁾				2.21	3.57	3.71
Index				2.05	3.14	3.08
Sharpe Ratio ⁽¹⁾				0.32	-0.64	-0.31
Index				0.73	-0.68	-0.32
Tracking error				0.53	0.45	0.35



Risk profile

Lower risk						Higher risk
1	2	3	4	5	6	7

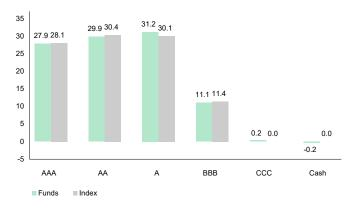
The synthetic risk indicator (SRI) is used to assess the risk level of this product compared to others, taking into account market and credit risks. Its calculation method is based on the assumption that the investor holds the fund for the recommended holding period.



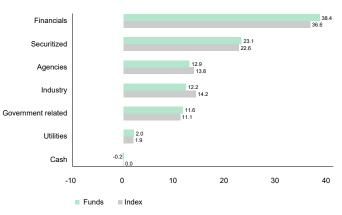
BCV CHF Foreign Bonds I

Data as of 31.05.2024

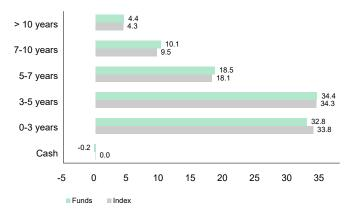
Debtors quality (%)



Sector breakdown (%)



Maturity breakdown (%)



Statistics over 3 years***	Fund	Index	Fund vs Index		Characteristics	Fund	Index
Total return	-5.53%	-5.10%	Tracking error	0.45	Duration (year)	4.20	4.15
Annualised return	-1.88%	-1.73%	Beta	1.00	Yield (%)	1.80	1.75
Sharpe Ratio ⁽¹⁾	-0.64	-0.68	Correlation	0.99	Coupon (%)	1.36	1.35
Positive months	47.22%	50.00%			Spread (bp)	82	72
Max drawdown ⁽¹⁾	-12.17%	-12.32%			Rating average Number of positions	AA-/A+ 545	AA-/A+ 561
Risk free rate	0.41%					040	501

*** or since inception if less than 3 years

Monthly performance in CHF (%)

	2020		2021		2022		2023		2024	
	Fund	Benchmark								
January	1.09	1.10	0.10	0.13	-1.05	-1.02	1.58	1.56	-0.16	0.01
February	0.37	0.40	-0.59	-0.59	-3.02	-2.94	-0.93	-0.88	0.17	0.06
March	-5.91	-5.78	0.32	0.35	-1.56	-1.51	0.10	-0.20	0.57	0.58
April	2.17	2.15	-0.10	-0.10	-1.36	-1.15	1.00	0.81	-0.04	0.01
May	0.54	0.55	-0.05	-0.02	-0.57	-0.58	0.87	0.76	-0.63	-0.65
June	0.60	0.63	0.11	0.12	-1.57	-1.55	-0.27	-0.34		
July	0.46	0.48	0.54	0.55	1.99	1.81	0.45	0.46		
August	-0.14	-0.12	-0.04	-0.02	-1.99	-2.07	0.26	0.49		
September	0.45	0.47	-0.73	-0.71	-1.56	-1.53	-0.41	-0.14		
October	0.19	0.20	-0.84	-0.86	0.69	0.72	0.74	0.85		
November	0.16	0.16	0.85	0.86	1.57	1.49	0.94	0.94		
December	0.22	0.26	-0.42	-0.42	-1.32	-1.36	0.55	0.82		
Year	0.00	0.30	-0.86	-0.72	-9.43	-9.38	4.97	5.23	-0.09	0.01



BCV CHF Foreign Bonds I

Data as of 31.05.2024

BCV Asset Management Place St-François 14 1003 Lausanne

Tel. 021/212 20 51 Email: fonds@bcv.ch Website: www.bcv.ch/invest

BCV Fund Desk Place St-François 14 1003 Lausanne - Suisse

Tel. 021/212 40 26 Fax. 021/212 16 56 Email: fund.desk@bcv.ch

⁽¹⁾Calculation frequency of risk data: weekly

Sources: BCV / GERIFONDS / BLOOMBERG Copyright BCV

IMPORTANT INFORMATION

This document is a monthly marketing sheet. The information and opinions contained in this document were obtained from reliable sources at the time of publication. BCV disclaims alliability or responsibility for any loss or damages of any kind relating to such information or opinions, which may be changed without notice. This document was drawn up by BCV's Asset Management Department purely for information purposes, and does not constitute an invitation to make an offer, an offer to buy or sell, a personalized investment recommendation or financial analysis within the meaning of the Swiss Bankers Association's "Directives on the independence of financial research." Interim and annual reports, prospectuses, contracts and KID concerning funds managed or distributed by BCV may be obtained free of charge from BCV (place St-François 14, 1003 Lausanne, Switzerland) or from the fund manager GERIFONDS SA (www.gerifonds.ch). The risks inherent in certain investments, particularly alternative investments, derivatives and investments in emerging markets, may not be suitable for all investors. For more detailed information on these products, please read the Swiss Banking brochure on special risks in securities trading. Past performance is no guarantee of current or future performance. The performance data don't take into account commissions or fees for the issuance/purchase or redemption/sale of units. The contents of this publication may have been used by BCV Group prior to their release. Distribution of this document and/or the sale of certain products may be prohibited or subject to restrictions for persons in jurisdictions other than Switzerland (e.g. EU, UK, USA and US persons).

BCV Asset Management Talacker 35 8001 Zürich

Tel. 044/ 388 71 30 Email: fonds@bcv.ch