

Distribution



Synchrony Small & Mid Caps CH C

ISIN CH1190471677

Open to qualified investors, as deined by CISA, who subscribe and maintain at least CHF 25 millions in the sub-fund.

October 2024

Fund Profile

- Direct investment in shares of Swiss small and mid caps included in the SPI® Extra benchmark index
- Active fund based on 100% in-house expertise
- Conviction fund that incorporates financial and sustainable criteria
- Selection of leading companies in their markets
- Objective: to achieve long-term capital growth



MSCI ESG RATING

recillical	IIIIOIIIIalioii

Net Asset Value	CHF 139.47
Fund assets (m)	CHF 227.03
Volatility (5 years)*	18.48%
Gross yield	0.8%
Tracking error (5 years)*	6.31
Correlation (5 years)*	0.95
Beta (5 years)*	1.12
Last distribution (gross)	CHF 1.10

Performa	ance in C	HF*							
%	2019	2020	2021	2022	2023	5 Years	YTD	Oct 24	
Fd NAV	34.83	6.37	39.13	-26.43	4.39	24.13	0.39	-7.56	
Index	30.42	8.07	22.19	-24.02	6.53	19.45	4.94	-3.96	

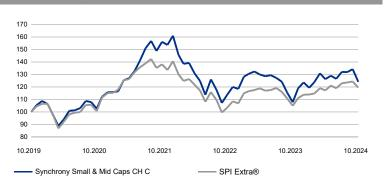
Total Return Performance Benchmark: SPI Extra®

*Technical information and performance data are based on the NAVs of class I until 28.07.2022, to which the NAVs of class C are linked from the date of its launch on 29.07.2022. Class C differs from class I in its terms and conditions of access and the lower overall flat-fee rate.

Fund / Class features

Fund domicile	Switzerland
Custodian bank	BCV
Portfolio Manager (BCGE)	Bruce Crochat
Class launch date	29.07.2022
Class base currency	CHF
Class all in fee	0.50%
Class TER as of 15.09.2024	0.52%
Year-end closing date	15 March
Distribution	June
Liquidity	Daily
Cut-off	11:00

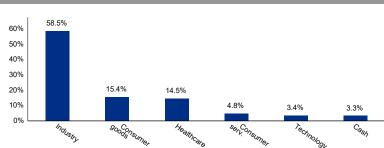
Indexed historical performance



Major Holdings

Belimo	9.7%
Lindt	8.1%
Straumann	7.9%
SIG Combibloc	5.7%
Schindler	5.5%
Galenica	4.8%
Georg Fischer	4.7%
Sika	4.5%
Comet	4.4%
VAT Group	4.4%

Sector breakdown





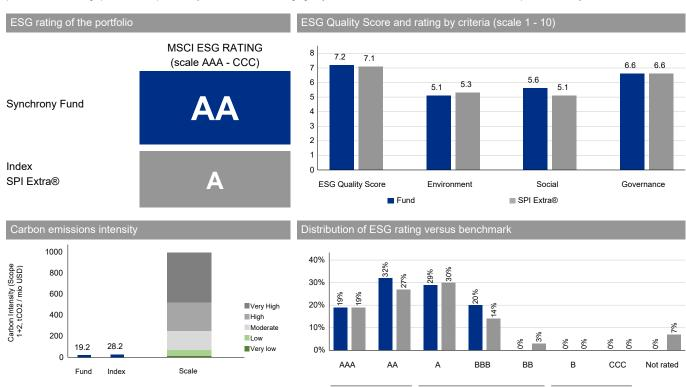


Synchrony Small & Mid Caps CH C

ISIN CH1190471677

October 2024

Banque Cantonale de Genève has opted for an independent external rating policy for its investment products in the area of ESG (Environment, Social and Governance) parameters. The ratings presented are provided by the extra-financial rating agency MSCI ESG Research LCC. For more information, please contact your advisor.



Major Holdings						
Weight	ESG Rating	Score - E	Score - S	Score - G	Controversies	
9.7%	AA	6	6.4	7.1		
8.1%	Α	3.3	5.2	6.5	2	
7.9%	AA	10	5.8	5.9		
5.7%	AAA	5.8	5.8	8.9		
5.5%	BBB	5.3	4.2	4.6		
4.8%	AAA	10	7.9	8.4		
4.7%	AA	5.1	4	6.9		
4.5%	AA	6	4.4	7.2		
4.4%	Α	2.9	5.5	6.7		
4.4%	AAA	4.6	7.6	7.9		
	9.7% 8.1% 7.9% 5.7% 5.5% 4.8% 4.7% 4.5% 4.4%	9.7% AA 8.1% A 7.9% AA 5.7% AAA 5.5% BBB 4.8% AAA 4.7% AA 4.5% AA 4.4% A	9.7% AA 6 8.1% A 3.3 7.9% AA 10 5.7% AAA 5.8 5.5% BBB 5.3 4.8% AAA 10 4.7% AA 5.1 4.5% AA 6 4.4% A 2.9	9.7% AA 6 6.4 8.1% A 3.3 5.2 7.9% AA 10 5.8 5.7% AAA 5.8 5.8 5.5% BBB 5.3 4.2 4.8% AAA 10 7.9 4.7% AA 5.1 4 4.5% AA 6 4.4 4.4% A 2.9 5.5	9.7% AA 6 6.4 7.1 8.1% A 3.3 5.2 6.5 7.9% AA 10 5.8 5.9 5.7% AAA 5.8 5.8 8.9 5.5% BBB 5.3 4.2 4.6 4.8% AAA 10 7.9 8.4 4.7% AA 5.1 4 6.9 4.5% AA 6 4.4 7.2 4.4% A 2.9 5.5 6.7	

LEADER

Fund

AVERAGE

■ SPI Extra®

© 2020 MSCI ESG Research LLC. Reproduced by permission

LAGGARD

Although Banque Cantonale de Genève's information providers, including, without limitation, MSCI ESG Research LLC and its affiliates (the "ESG Parties"), obtain information (the "Information") from sources believed to be reliable, the ESG Parties do not warrant the originality, accuracy and/or completeness of the data presented herein and disclaim all warranties, express or implied, including those of merchantability and fitness for a particular purpose. The Information may only be used for your internal use and may not be reproduced. It may not be reproduced or redistributed in any form and may not be used as the basis for or as a component of any financial instruments or products or indices. Furthermore, none of the Information may in itself be used to determine which securities to buy or sell or when to buy or sell them. The ESG Parties shall not be liable for any errors or omissions in connection with the data presented herein, nor for any direct, indirect, special, punitive, consequential or other damages (including lost profits), even if they have been advised of the possibility of such damages

SIX Index SA (hereinafter: SIX) is the source of the SPI® index and the data comprised therein. SIX has not been involved in any way in the collection of the information contained in this document. SIX does not give any warranty and excludes any liability (negligent or otherwise) for the accuracy, adequacy, correctness, completeness, timeliness, completeness or quality of the information contained herein, accuracy, completeness, timeliness or fitness for a particular purpose and whether or not there are any errors, omissions or interruptions in the index or its data. Any dissemination or further distribution of any such information pertaining to SIX is prohibited.

This document is a monthly marketing sheet. The information in this document is based on reliable data and statistics. The performances mentioned are provided for information purposes only and are not quaranteed for the future. Past performance should not be taken as an indicator of current or future performance. The performance does not take into account commissions and fees charged upon the issuance and redemption of units. Neither Banque Cantonale de Genève nor the BCGE Group can be held responsible for them. The annual and semi-annual reports, the prospectuses with integrated fund contracts, as well as the key information for investors of the investment funds managed or sold by BCGE can be obtained free of charge from BCGE, Geneva, or from the fund management company GERIFONDS SA (www.gerifonds.ch).