

Data as of 31.01.2025

Objectives and investment universe

Asset class Style

Asset allocation fund Active strategy

Umbrella Fund: BCV FUND (LUX)

BCV (LUX) Active Security (CHF) aims to generate regular capital growth through a flexible and diversified allocation of assets, achieved by significant exposure to fixed-income securities and/or cash/money-market instruments, with its currency exposure predominantly geared towards the Swiss franc. The purpose of investments in alternative investment vehicles is to lessen the degree of volatility in the sub-fund so that it runs a low degree of risk. The sub-fund is particularly well suited to investors who are looking for a defensive risk profile and stability for their capital.

Class A: open to all investors.

Fund facts

| Legal structure | FCP |
|------------------------|-------------------------|
| Fund domicile | Luxembourg |
| Portfolio Manager | BCV Asset Management |
| Launch date | 12.11.2013 |
| Security number / ISIN | 22594079 / LU0985394252 |
| Base currency | CHF |
| Liquidity | Weekly |
| NAV | CHF 96.08 |
| High / Low 2025 | CHF 96.20 / 95.40 |
| Fund assets in million | CHF 10.06 |
| Flat fee | 1.05% |
| TER as of 30.06.2024 | 1.22% |
| Last distribution | no income distribution |

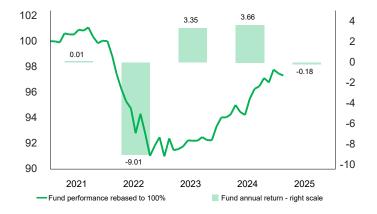
Issue and redemption of units

Cut-off day/time for client orders NAV date (reference date for market prices) Value date Liquidity *cut-off time at BCV **cut-off time at EFA

D 8:45* / D 09:30** D (=Tuesday) max. D+4 Weekly

Performance in CHF (%)

| | | | | | lised | |
|-----------------------------|---------|------|-------|--------|---------|---------|
| | 1 Month | 3 M. | YTD | 1 Year | 3 Years | 5 Years |
| Fund | -0.18 | 0.55 | -0.18 | 3.48 | -0.52 | -0.75 |
| Volatility ⁽¹⁾ | | | | 2.08 | 3.31 | 3.47 |
| Sharpe Ratio ⁽¹⁾ | | | | 1.22 | -0.40 | -0.27 |



Risk profile

| Lower risk | | | | | | Higher risk |
|------------|---|---|---|---|---|-------------|
| 1 | 2 | 3 | 4 | 5 | 6 | 7 |

The synthetic risk indicator (SRI) is used to assess the risk level of this product compared to others, taking into account market and credit risks. Its calculation method is based on the assumption that the investor holds the fund for the recommended holding period.

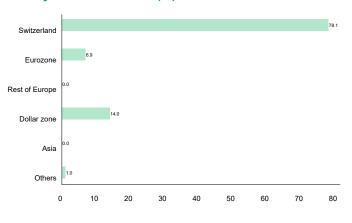


Data as of 31.01.2025

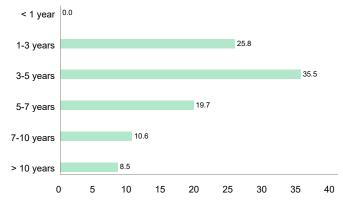
Fund's asset allocation (%)

| Country/Zone | Short term | Bonds | Equities | Other investm. | Total |
|----------------|------------|-------|----------|-------------------|--------|
| Switzerland | 5.63 | 72.42 | 0.00 | 0.00 | 78.05 |
| Eurozone | 0.12 | 6.75 | 0.00 | 0.00 | 6.87 |
| Rest of Europe | 0.02 | 0.00 | 0.00 | 0.00 | 0.02 |
| Dollar zone | 0.10 | 13.93 | 0.00 | 0.00 | 14.03 |
| Asia | 0.02 | 0.00 | 0.00 | 0.00 | 0.02 |
| World | 0.00 | 1.01 | 0.00 | 0.00 | 1.01 |
| Others | 0.00 | 0.00 | 0.00 | 0.00 | 0.00 |
| Total | 5.89 | 94.11 | 0.00 | 0.00 | 100.00 |

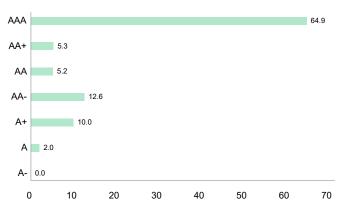
Currency zone breakdown (%)



BONDS: Maturity breakdown (%)



BONDS: Rating (%)



Maturity of bonds invested directly

Ratings of bonds invested directly

Statistics over 3 years***

| Total return | -1.55% |
|---|--------|
| Annualised return | -0.52% |
| Sharpe Ratio ⁽¹⁾ | -0.40 |
| Positive months | 52.78% |
| Max drawdown ⁽¹⁾ | -7.94% |
| Risk free rate | 0.80% |
| *** or since inception if less than 3 years | |

Monthly performance in CHF (%)

| | 2021 | 2022 | 2023 | 2024 | 2025 |
|-----------|-------|-------|-------|-------|-------|
| | Fund | Fund | Fund | Fund | Fund |
| January | -0.01 | -1.16 | 1.55 | 0.00 | -0.18 |
| February | -0.09 | -1.42 | -1.00 | 0.25 | |
| March | 0.72 | -1.23 | 0.09 | 0.78 | |
| April | -0.08 | -0.98 | 0.23 | -0.58 | |
| May | -0.01 | -0.58 | 0.52 | -0.25 | |
| June | 0.37 | -2.04 | -0.03 | 1.33 | |
| July | -0.07 | 1.64 | 0.00 | 0.82 | |
| August | 0.25 | -1.69 | 0.31 | 0.22 | |
| September | -0.72 | -1.83 | -0.25 | 0.66 | |
| October | -0.50 | 0.89 | -0.02 | -0.35 | |
| November | 0.19 | 0.71 | 1.16 | 1.04 | |
| December | -0.03 | -1.62 | 0.77 | -0.30 | |
| Year | 0.01 | -9.01 | 3.35 | 3.66 | -0.18 |



BCV (LUX) Active Security (CHF) A

Data as of 31.01.2025

BCV Asset Management Place St-François 14 1003 Lausanne Tel. 021/212 20 51 Email: fonds@bcv.ch Website: www.bcv.ch/invest

BCV Fund Desk Place St-François 14 1003 Lausanne - Suisse Tel. 021/212 40 26 Fax. 021/212 16 56 Email: fund.desk@bcv.ch BCV Asset Management Talstrasse 70 8001 Zürich Tel. 044/ 388 71 30 Email: fonds@bcv.ch

Banque et Caisse d'Epargne de l'Etat 1, Place de Metz L-2954 Luxembourg Tel. (+352) 4015-1

⁽¹⁾Calculation frequency of risk data: monthly

Sources: BCV / GERIFONDS/ EFA Copyright BCV

IMPORTANT INFORMATION

This document is a monthly marketing sheet. The information and opinions contained in this document were obtained from reliable sources at the time of publication. BCV disclaims all liability or responsibility for any loss or damages of any kind relating to such information or opinions, which may be changed without notice. This document was drawn up by BCV's Asset Management Department purely for information purposes, and does not constitute an invitation to make an offer, an offer to buy or sell, a personalized investment recommendation or financial analysis within the meaning of the Swiss Bankers Association's "Directives on the independence of financial research." Interim and annual reports, prospectuses, contracts and KID concerning funds managed or distributed by BCV may be obtained free of charge from BCV (payment service), place St-François 14, 1003 Lausanne, Switzerland or from the fund management company GERIFONDS SA, Fund's representative in Switzerland (www.gerifonds.ch). The risks inherent in certain investments, particularly alternative investments, derivatives and investments in emerging markets, may not be suitable for all investors. For more detailed information on these products, please read the Swiss Banking brochure on special risks in securities trading. Past performance is no guarantee of current or future performance, and does not take into account commissions or fees for the issuance/purchase or redemption/sale of units. As the fund has no benchmark index, its performance is not compared to such an index. The contents of this publication may have been used by BCV Group prior to their release. Distribution of this document and/or the sale of certain products may be prohibited or subject to restrictions for persons in jurisdictions other than Switzerland (e.g. EU, UK, USA and US persons).