

# **BCV (LUX) Strategy Equity (CHF) A**

#### Data as of 31.10.2024

#### Objectives and investment universe

Asset class Asset allocation fund Style Semi-active strategy

Umbrella Fund: BCV FUND (LUX)

BCV (LUX) Strategy Equity (CHF) invests primarily in equities, equity investment funds or similar products, with its currency exposure predominantly geared towards the Swiss franc. Its broad-diversification strategy is targeted at optimising the risk/reward trade-off, with the purpose of growing capital long-term, by striving to generate capital gains. This sub-fund is geared towards those investors prepared to accept high risks and looking for substantial capital gains over the long run.

Class A: open to all investors.

#### **Fund facts**

Legal structureFCPFund domicileLuxembourgPortfolio ManagerBCV Asset ManagementLaunch date12.11.2013Security number / ISIN22594061 / LU0985394096

 Base currency
 CHF

 Liquidity
 Weekly

 NAV
 CHF 163.83

 High / Low 2024
 CHF 169.61 / 145.71

Fund assets in million CHF 12.95 Flat fee 1.40% TER as of 30.06.2024 1.79%

Last distribution no income distribution

#### Issue and redemption of units

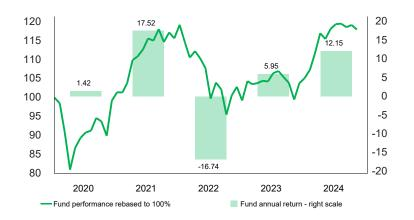
Cut-off day/time for client orders D 8:45\* / D 09:30\*\*
NAV date (reference date for market D (=Tuesday)
prices)

Value date max. D+4 Liquidity Weekly

\*cut-off time at BCV
\*\*cut-off time at EFA

#### Performance in CHF (%)

i oriorinarioo i	(70)				annualised	
	1 Month	3 M.	YTD	1 Year	3 Years	5 Years
Fund	-1.02	-1.31	12.15	18.54	0.21	4.06
Volatility <sup>(1)</sup>				6.96	10.68	12.61
Sharpe Ratio <sup>(1)</sup>				2.43	-0.04	0.32



#### Risk profile



The synthetic risk indicator (SRI) is used to assess the risk level of this product compared to others, taking into account market and credit risks. Its calculation method is based on the assumption that the investor holds the fund for the recommended holding period.



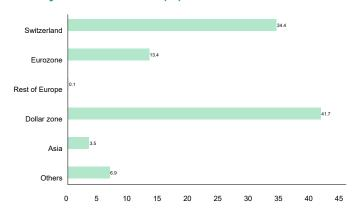
# **BCV (LUX) Strategy Equity (CHF) A**

## Data as of 31.10.2024

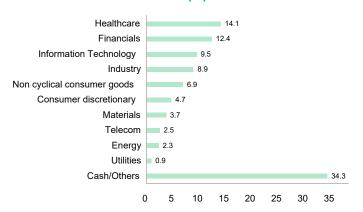
## Fund's asset allocation (%)

Country/Zone	Short term	Bonds	Equities	Other investm.	Total
Switzerland	0.71	0.00	33.73	0.00	34.44
Eurozone	0.02	0.00	13.33	0.00	13.35
Rest of Europe	0.07	0.00	0.00	0.00	0.07
Dollar zone	0.06	0.00	41.68	0.00	41.74
Asia	0.05	0.00	3.47	0.00	3.52
World	0.00	0.00	0.00	0.00	0.00
Others	0.00	0.00	6.89	0.00	6.89
Total	0.91	0.00	99.10	0.00	100.00

## Currency zone breakdown (%)



## **EQUITIES: Sector breakdown (%)**



# Statistics over 3 years\*\*\*

Total return	0.65%	
Annualised return	0.21%	
Sharpe Ratio <sup>(1)</sup>	-0.04	
Positive months	52.78%	
Max drawdown <sup>(1)</sup>	-19.87%	
Risk free rate	0.63%	

<sup>\*\*\*</sup> or since inception if less than 3 years

# The largest holdings (%)

iShares MSCI USA ESG Scrn. ETF USD	16.91
Synchrony Optimised SPI ESG Wgt	15.01
State Street Switzerland Ind. Eq. Fd.	10.12
Invesco S&P 500 ESG ETF Acc	9.88
iShares MSCI EUR ESG Scrn. ETF	9.43
JPM ETFs US Research Enh. ldx Eq Cap	6.23
Schroder ISF Swiss Equity	5.11
iShares MSCI EM IMI ESG Scrn. ETF	4.15
UBS ETF MSCI USA Qual. UCITS USD	3.95
Eleva Fd European Select. R (EUR)	3.95

## Monthly performance in CHF (%)

	2020	2021	2022	2023	2024
	Fund	Fund	Fund	Fund	Fund
January	-1.50	-0.06	-3.93	5.16	2.08
February	-7.77	2.51	-3.45	-0.78	3.98
March	-10.80	5.76	1.53	0.27	4.80
April	7.12	0.88	-1.69	0.59	-1.30
May	2.99	1.66	-2.36	-0.17	2.34
June	1.59	2.56	-7.44	2.08	1.02
July	0.52	-0.50	4.26	0.55	0.11
August	3.67	2.63	-1.72	-1.55	-0.79
September	-0.95	-2.88	-6.54	-1.38	0.50
October	-4.03	2.21	5.30	-4.25	-1.02
November	10.27	-1.32	2.28	4.31	
December	2.23	3.08	-3.51	1.32	
Year	1.42	17.52	-16.74	5.95	12.15



# **BCV (LUX) Strategy Equity (CHF) A**

Data as of 31.10.2024

BCV Asset Management Place St-François 14 1003 Lausanne

Tel. 021/212 20 51 Email: fonds@bcv.ch Website: www.bcv.ch/invest

BCV Fund Desk Place St-François 14 1003 Lausanne - Suisse Tel. 021/212 40 26 Fax. 021/212 16 56 Email: fund.desk@bcv.ch BCV Asset Management Talstrasse 70 8001 Zürich Tel. 044/ 388 71 30 Email: fonds@bcv.ch

Banque et Caisse d'Epargne de l'Etat 1, Place de Metz L-2954 Luxembourg Tel. (+352) 4015-1

(1) Calculation frequency of risk data: monthly

Sources: BCV / GERIFONDS/ EFA Copyright BCV

#### IMPORTANT INFORMATION

This document is a monthly marketing sheet. The information and opinions contained in this document were obtained from reliable sources at the time of publication. BCV disclaims all liability or responsibility for any loss or damages of any kind relating to such information or opinions, which may be changed without notice. This document was drawn up by BCV's Asset Management Department purely for information purposes, and does not constitute an invitation to make an offer, an offer to buy or sell, a personalized investment recommendation or financial analysis within the meaning of the Swiss Bankers Association's "Directives on the independence of financial research." Interim and annual reports, prospectuses, contracts and KID concerning funds managed or distributed by BCV may be obtained free of charge from BCV (payment service), place St-François 14, 1003 Lausanne, Switzerland or from the fund management company GERIFONDS SA, Fund's representative in Switzerland (www.gerifonds.ch). The risks inherent in certain investments, particularly alternative investments, derivatives and investments in emerging markets, may not be suitable for all investors. For more detailed information on these products, please read the Swiss Banking brochure on special risks in securities trading. Past performance is no guarantee of current or future performance, and does not take into account commissions or fees for the issuance/purchase or redemption/sale of units. As the fund has no benchmark index, its performance is not compared to such an index. The contents of this publication may have been used by BCV Group prior to their release. Distribution of this document and/or the sale of certain products may be prohibited or subject to restrictions for persons in jurisdictions other than Switzerland (e.g. EU, UK, USA and US persons).