# Piguet Galland & vous.

# As at end of September 2024



# **PIGUET FUND - Actions Pan-Europe I**

**Bloomberg: PIAPEUI SW** 

Net Asset ValueEUR 182.67Fund assets in millionEUR 45.27Number of holdings56Launch date22.10.2018

#### **Investment strategy**

PIGUET FUND - Pan-Europe Equities is invested in European equities as well as in carefully selected funds. Related instruments such as options, warrants and convertibles may be used.

Capital gains realised by the disposal of objects and rights are retained for reinvestment



### Senior fund manager Christina Carlsten

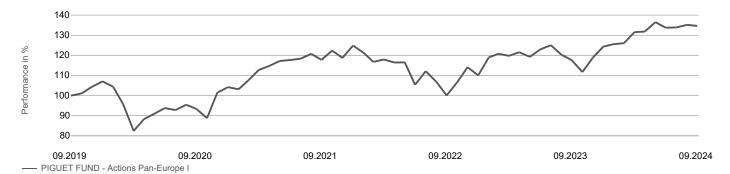
Senior Fund Manager

After a career in wealth management at Scandinavian Bank in Switzerland, Christina Carlsten specialised in financial analysis on the European markets. In 1997, she joined Banque Piguet Galland as a portfolio analyst. She is in charge of managing a Pan-Europe Equities fund and an International Equities fund.

#### **Contacts**

Elisabeth SENN Tél: +41 58 310 44 36 esenn@piguetgalland.ch Christophe JULEN Tél: +41 58 310 46 76 cjulen@piguetgalland.ch

### **Historical Performance (%)**



#### Performance in EUR

| %                 | Fund   |
|-------------------|--------|
| Sep 2024          | -0.38  |
| YTD               | 8.27   |
| 2023              | 12.99  |
| 2022              | -11.86 |
| 2021              | 19.84  |
| 2020              | -2.68  |
| Since inception   | 46.57  |
| Annualised return | 6.66   |

# Sector breakdown\* Major Holdings\*

| As of 30.09.2024           |       |                    |                 |      |
|----------------------------|-------|--------------------|-----------------|------|
| Financials                 | 21.1% | ASML Holding       | Netherlands     | 3.5% |
| Healthcare                 | 20.2% | Novo Nordisk       | Denmark         | 3.4% |
| Industry                   | 12.5% | SAP                | Germany         | 2.6% |
| Basic consumer             | 11.5% | Novartis           | Switzerland     | 2.5% |
| Materials                  | 9.6%  | AstraZeneca        | United Kingdom  | 2.4% |
| Technology                 | 8.3%  | Linde              | U.S. of America | 2.4% |
| Consumer Discretionary     | 8.0%  | Nestlé             | Switzerland     | 2.2% |
| Oil & gas                  | 6.9%  | Roche              | Switzerland     | 2.1% |
| Real Estate                | 1.9%  | TotalEnergies      | France          | 2.1% |
| *without funds, ETF & Cash |       | Schneider Electric | France          | 2.1% |

# Piguet Galland & vous.

## As at end of September 2024



# PIGUET FUND - Actions Pan-Europe I

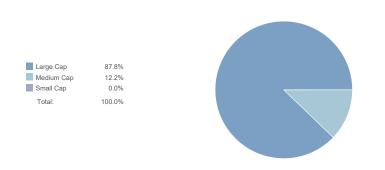
**Bloomberg: PIAPEUI SW** 

### **Technical information (3 years)**

Number of holdings : **56** Sharpe Ratio : **0.18** 

Total return: 14.32%
Annualised volatility: 14.11%
Annualised return: 4.56%

#### Capitalization breakdown\*



#### **General information**

Fund assets in million: EUR 45.27

Launch date : 22.10.2018 ISIN : CH0390987920 Benchmark : NA

Senior fund manager: Christina Carlsten

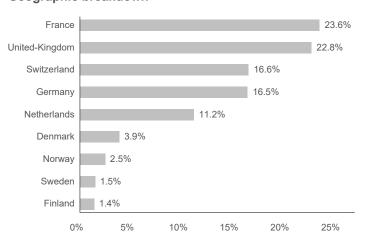
Legal structure : Mutual Fund Fund domicile : Switzerland Performance fee : no Management fee : 1.10% Custodian bank : BCV Liquidity : Daily

Distribution : **September**Cut-off souscription : **16h00 CET** 

NAV calculation : Daily

Value date applied : NAV date + 2 days

## Geographic breakdown\*



The following document is a monthly marketing sheet. PIGUET FUND is a contract-based umbrella investment fund, incorporated under Swiss law and approved by the Swiss Financial Market Supervisory Authority FINMA. Full and simplified prospectuses, together with annual and half-year reports, may be obtained, free of charge, on request from the fund promoter Piguet Galland & Cie SA, rue de la Plaine 14, CH-1400 Yverdon. This document is not intended as investment advice. Past performance is no guarantee of current or future performance, and does not take into account commissions or fees for the issuance/purchase or redemption/sale of units.