# Piguet Galland & vous.

# As at end of August 2024



# **PIGUET FUND - Actions Suisses A**

**Bloomberg: PIGACTS SW** 

Net Asset ValueCHF 376.34Fund assets in millionCHF 94.95Number of holdings31Launch date31.08.2009

### Investment strategy

The Piguet Fund - Swiss Equities aims to achieve long-term capital growth through a continuous process combining top-down analysis and a bottom-up selection. The manager first determines the market trends and most buoyant themes and focuses on the stocks that offer the best growth potential at attractive prices. The portfolio is concentrated, favouring around twenty stocks, both SMI blue ships and small and mid caps, with sometimes underestimated potential that can add a significant value to the fund. The manager may invest in units of third-party funds, derivatives and cash to reduce volatility or take advantage of any opportunities.



# Senior fund manager Daniel Steck

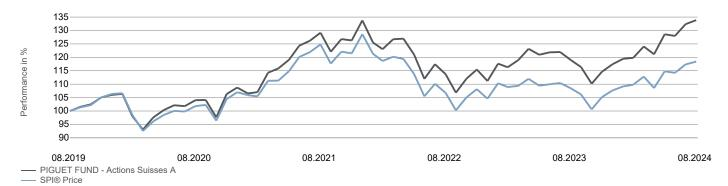
Senior Fund Manager

After an initial experience in financial analysis at Lombard Odier, Daniel Steck continued his career at Reyl & Cie, as an analyst and portfolio manager. He joined Piguet Galland in 2018 and is in charge of managing the Swiss Equity and North America Equity funds.

### Contacts

Elisabeth SENN Tél: +41 58 310 44 36 esenn@piguetgalland.ch Christophe JULEN Tél: +41 58 310 46 76 cjulen@piguetgalland.ch

## **Historical Performance (%)**



### Performance in CHF

%	Fund	Benchmark	Added value
Aug 24	1.13	0.90	0.24
YTD	13.98	9.97	4.01
2023	5.64	2.95	2.69
2022	-16.89	-18.68	1.78
2021	23.02	20.19	2.83
2020	2.58	0.61	1.97
Since inception	178.87	51.11	127.76
Annualised return	7.09	5.48	1.61

# Sector breakdown\* Major Holdings\*

35.9%	Nestlé	Switzerland	16.8%
23.4%	Roche	Switzerland	14.2%
18.2%	Novartis	Switzerland	12.7%
18.0%	UBS Group	Switzerland	6.1%
2.3%	ABB	Switzerland	4.9%
1.3%	Zurich Insurance	Switzerland	4.3%
0.8%	Richemont	Switzerland	3.9%
0.0%	Sika	Switzerland	3.2%
0.0%	Alcon	Switzerland	2.8%
0.0%	Holcim	Switzerland	2.7%
0.0%			
	23.4% 18.2% 18.0% 2.3% 1.3% 0.8% 0.0% 0.0%	23.4% Roche 18.2% Novartis 18.0% UBS Group 2.3% ABB 1.3% Zurich Insurance 0.8% Richemont 0.0% Sika 0.0% Alcon 0.0% Holcim	23.4% Roche Switzerland 18.2% Novartis Switzerland 18.0% UBS Group Switzerland 2.3% ABB Switzerland 1.3% Zurich Insurance Switzerland 0.8% Richemont Switzerland 0.0% Sika Switzerland 0.0% Alcon Switzerland 0.0% Holcim Switzerland

<sup>\*</sup>without funds, ETF & Cash

# Piguet Galland & vous.

# As at end of August 2024



# **PIGUET FUND - Actions Suisses A**

**Bloomberg: PIGACTS SW** 

### **Technical information (3 years)**

Number of holdings : 31


Sharpe Ratio:

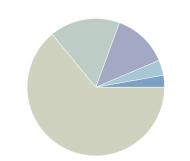
0.05

Information ratio: 1.48 Correlation: 0.99 Beta: 1.03

Tracking error: 1.98

### Capitalization breakdown\*





### General information

Fund assets in million: CHF 94.95

Launch date : 31.08.2009 ISIN : CH0104837494 Benchmark : SPI® Price

Senior fund manager : Daniel Steck
Legal structure : Mutual Fund
Fund domicile : Switzerland
Performance fee : no
Management fee : 1.40%
Custodian bank : BCV

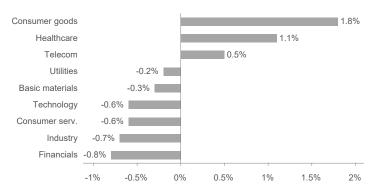
Liquidity : **Daily**Distribution : **September** 

Cut-off souscription : 16h00 CET

NAV calculation : Daily

Value date applied : NAV date + 2 days

#### Benchmark deviation\*



The following document is a monthly marketing sheet. PIGUET FUND is a contract-based umbrella investment fund, incorporated under Swiss law and approved by the Swiss Financial Market Supervisory Authority FINMA. Full and simplified prospectuses, together with annual and half-year reports, may be obtained, free of charge, on request from the fund promoter Piguet Galland & Cie SA, rue de la Plaine 14, CH-1400 Yverdon. This document is not intended as investment advice. Past performance is no guarantee of current or future performance, and does not take into account commissions or fees for the issuance/purchase or redemption/sale of units.

SIX Index AG (hereafter:SIX) is the source of SPI(R) and the data comprised therein. SIX has not been involved in any way in the collection of the information contained in this document. SIX makes no warranty and excludes any liability (whether negligent or otherwise) with respect to this information, whether for its accuracy, relevance, accuracy, completeness, opportunity or fitness for any purpose or for any other purpose and for any errors, omissions or interruptions in the index or its data. Any dissemination or further distribution of any such information pertaining to SIX is prohibited.