

Energy & Metals Fund

Share Class A (USD, Retail)

Data as of 28.02.2023



Investment Strategy and Objective

Performance and risk characteristics of the fund approximate the systematic commodity investment strategy "Picard Angst Energy & Metals Commodity TR" (PNMI TR) supplemented by a dynamic approach to the selection of optimal contract maturities (PNMI Adaptive Roll). A limited risk budget allows for market views to be expressed through the overweighting or underweighting of specific sectors or components. Exclusive use of exchange-traded and centrally cleared commodity futures ensures cost-efficient implementation. The fund does not make use of OTC derivatives on commodities such as total return swaps.

The broadly diversified, balanced and liquid investment strategy aims to reflect the general trend of the asset class of commodities while offering a return and risk profile that is superior to standard commodity benchmarks. Low correlations with traditional asset classes, make the fund a suitable addition to a portfolio dominated by allocations to equities and bonds serving the objective of improving portfolio diversification and enhancing risk-adjusted portfolio returns.

Fund Facts - Share Class A

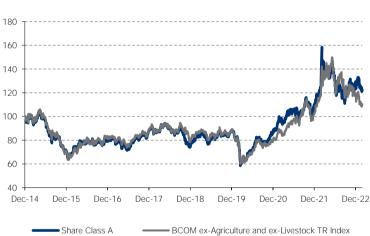
Data as of 28.02.2023

Target investor class	Retail
NAV currency	USD
Net asset value (USD)	82.51
Total net assets (in USD MM)	20.35
Total Expense Ratio	161 bp
Liquidity	daily
Intraday liquidity on SIX Sponsored	Funds no
Fund domicile	Switzerland
Fund administration	FundPartner Solutions (Suisse) SA
Portfolio manager	Picard Angst SA
Custodian	Banque Pictet & Cie SA
Auditor	PricewaterhouseCoopers S.A.
Fund inception date	31.10.2012
Fund currency	USD
Distribution	Income distribution
Tax transparency for Germany	yes
UK Tax-Reporting	no
Financial year	31 December
Base strategy	PA Energy & Metals TR Index (PNMI TR)
Benchmark	BCOM ex-Agriculture and ex-Livestock TR Index

Valor no.	19027338
ISIN	CH0190273380
Bloomberg	PAENMAA SW Equity
Reuters	LP68175112
NZZ Neue Zürcher Zeitung	Sektion «Anlagefonds»
L'AGEFI	Sektion «Fonds de Placement»

Performance in USD

31.12.14 - 28.02.23



Historical Returns in USD

31.12.14 - 28.02.23

	Fund	Benchmark	Relative
1 month	-6.75%	-5.81%	-0.93%
3 months	-3.41%	-11.49%	8.08%
2023 YTD	-5.17%	-7.24%	2.07%
2022	18.93%	17.01%	1.93%
Since inception (p.a.)	-1.63%	-2.41%	0.78%

Past performance is not indicative of current and future results. Performance and risk figures are based on net asset value and are calculated without taking into account any possible additional costs or fees incurred by the investor in conjunction with the issue, redemption or swapping of fund shares.

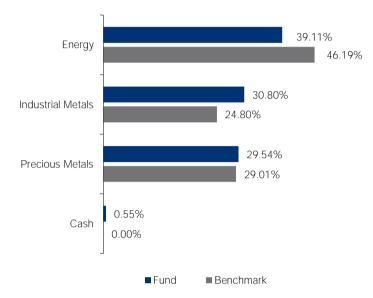
PICARD ANGST Picard Angst Funds

Energy & Metals Fund

Share Class A (USD, Retail)

Data as of 28.02.2023

Commodity Group Weights

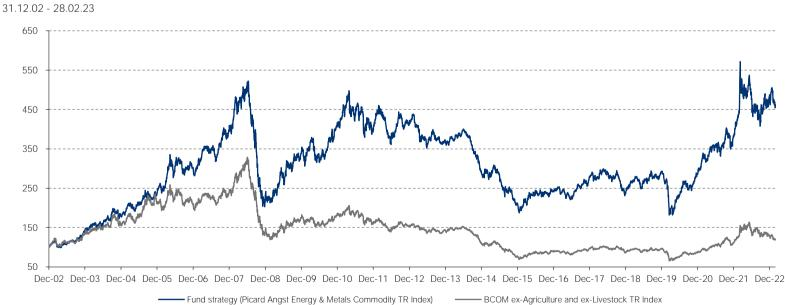


Picard Angst Ltd. Factsheet March 2023

Fund Composition and Weights

	Fund	Benchmark	Relative
Aluminium	11.03%	6.58%	4.45%
Copper	11.01%	8.52%	2.49%
Gold	10.83%	22.73%	-11.90%
Brent Crude	10.17%	11.96%	-1.78%
WTI Crude	10.02%	12.62%	-2.60%
Gasoline	9.65%	4.00%	5.65%
Platinum	9.39%	0.00%	9.39%
Silver	9.32%	6.28%	3.04%
Heating Oil	9.26%	3.08%	6.18%
Nickel	8.77%	3.83%	4.94%
Natural Gas	0.00%	10.44%	-10.44%
Zinc	0.00%	4.49%	-4.49%
Gasoil	0.00%	4.09%	-4.09%
Lead	0.00%	1.39%	-1.39%
Cash and other	0.55%	0.00%	0.55%
Total	100.00%	100.00%	0.00%

Long-Term Performance: Fund Base Strategy vs Benchmark BCOM ex-Agriculture and ex-Livestock TR Index



Past performance is not indicative of current and future results. As this performance is of the reference incex (Picard Angst Energy & Metals Commodity TR Index) and not the fund, it does not include any costs

This document is promotional material. The fund mentioned in this document is a fund under Swiss law. This document is for information purposes only and does not constitute an offer. Past performance is not indicative of current and future results. Performance and risk figures are based on net asset value and are calculated without taking into account any possible additional costs or fees incurred by the investor in conjunction with the issue, redemption or swapping of fund shares. The legal fund documents are available free of charge from FundPartner Solutions (Suisse) SA, Route des Acacias 60, 1211 Geneva 73, and Banque Pictet & Cie SA, Route des Acacias 60, 1211 Geneva 73 or at www.swissfunddata.ch. The "Guidelines to guarantee the independence of financial analysis" of the Swiss Bankers Association do not apply to this presentation. Please note that it is possible that Picard Angst Ltd. will itself have an interest in the price performance of one or more of the securities referred to in this presentation does not constitute an offer or an invitation to buy or sell securities and is only intended for information purposes. All opinions may differ from views set out in other documents, including research publications, published by Picard Angst Ltd. Welliver this document nor any part of it may be reproduced or redistributed. Although Picard Angst Ltd. believes that the information contained herein is based on reliable sources, Picard Angst Ltd. cannot accept any responsibility for its quality, accuracy, currency or completeness. The fund may not be offered, sold or delivered within the United States, nor may it be sold to US persons.