Lazard Emerging Markets Equity Fund

B Acc USD Share Class | IE00BJ04D161

A sub-fund of Lazard Global Active Funds PLC, an Irish UCITS investment fund company

August 2024 Fact Sheet

This is a marketing communication. This is not a contractually binding document. Please refer to the prospectus of the UCITS and to the PRIIPs KID before making any final investment decisions.

Morningstar Rating¹ ★★★

(Overall Rank out of 705 Funds).

Morningstar Rating based on risk-adjusted returns as of 31 August 2024 for the Share Class. Ratings and performance characteristics for other share classes may vary.

Fund Description


Lazard's Emerging Markets Equity Fund aims to outperform the MSCI Emerging Markets Index with lower than index levels of volatility. The Fund typically invests in equity securities of companies located in countries included in the MSCI Emerging Markets Index with over \$300 million in market cap, and which are of sufficient liquidity, though we generally focus on those names greater than \$3 billion. Companies not domiciled in the emerging markets but that derive more than 50% of their net assets and/or sales from emerging-market countries are also included in our initial universe.

Share Class

NAV	\$1.16
Fund AUM	
Class Currency	\$217.41m

Class Currency \$217.41m Base Fund Currency \$217.41m

Risk Rating



Key Risks Related to the Fund

There is no capital guarantee or protection of the value of the Fund. The value of your investment and the income from it can go down as well as up and you may not get back the amount you originally invested.

This Fund will invest in the securities of emerging markets. These markets may be less developed than others and so there is a greater risk that the Fund may experience greater volatility, delays in buying, selling and claiming ownership of its investments. Emerging markets may also have less developed political, economic and legal systems and there is a higher risk that the Fund may not get back its money.

Key Risks Related to the Share Class

The returns from your investment may be affected by changes in the exchange rate between the Fund's base currency, the currency of the Fund's investments, your share class and your home currency.

See "Risk Factors" in the UCITS' Prospectus and Fund Supplement for more information about risks.

Performance Data

Past performance is not a reliable indicator of future results

Rolling Year Performance (%)*

(Annualised Return* in USD % p.a.)

12 Months ended 30 June

	2024	2023	2022	2021	2020	2019	2018	2017	2016	2015
Lazard Emerging Markets Equity Fund	16.5	13.2	-20.7	39.3	-16.9	1.7	-0.4	19.1	-8.8	-
MSCI Emerging Markets Index	12.5	1.7	-25.3	40.9	-3.4	1.2	8.2	23.7	-12.1	-
MStar Global Emerging Markets Equity	11.0	3.5	-27.4	41.0	-5.0	1.0	5.6	21.6	-10.7	-
Quartile	1	1	1	3	4	2	4	3	1	-

Fund Performance (%)*

(Annualised Return* in USD % p.a.)

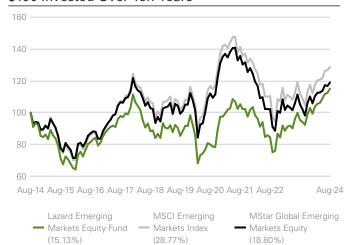
Periods ended August 2024

						Cumulativ	е		Annualise	d
	1M	зМ	YTD	1Y	3Y	5Y	10Y	3Y	5Y	10Y
Lazard Emerging Markets Equity Fund	2.3	5.7	11.7	20.6	9.4	34.6	15.1	3.0	6.1	1.4
MSCI Emerging Markets Index	1.6	5.9	9.5	15.1	-8.9	26.3	28.8	-3.1	4.8	2.6
MStar Global Emerging Markets Equity	1.9	4.6	8.3	13.3	-12.1	20.4	18.8	-4.2	3.8	1.7
Quartile	2	2	1	1	1	1	3	1	1	3

^{*}Source: Morningstar, NAV to NAV Price, Net Income Reinvested, Net of Fees. The maximum initial subscription fee chargeable to the investor is 5% (i.e. USD 50 for an investment of USD 1,000). Performance data for periods less than 1 year is illustrated on a cumulative growth basis. UK investors may be liable to taxation on the income from the fund, depending upon their personal circumstances. The effect of taxation would have been to reduce the returns stated. The returns from your investment may be affected by changes in the exchange rate.

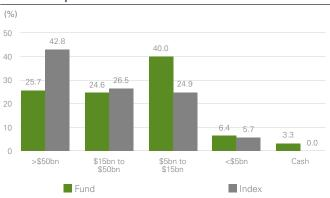


\$100 Invested Over Ten Years



Source: Morningstar, Cumulative Growth, NAV to NAV Price, Net of fees, Net Income Reinvested to 31 August 2024 in USD.

Market Cap Breakdown



Regional Breakdown

	Fund (%)	Index	Relative Weight
Emerging Asia	59.8	79.5	-19.7
Emerging Latin America	17.4	8.0	9.4
Emerging Africa	9.6	3.2	6.4
Emerging Europe	6.5	2.5	4.0
United Kingdom	1.6	0.0	1.6
Continental Europe	1.0	0.0	1.0
Asia ex Japan	0.8	0.1	0.7
Emerging\Middle East	0.0	6.7	-6.7
Cash	3.3	0.0	3.3

Technical Statistics[‡]

	Fund	Index
Alpha (% p.a.)	6.08	-
Beta	0.92	-
Information Ratio	1.04	-
Sharpe Ratio	-0.03	-0.39
Tracking Error (% p.a.)	5.86	-
Volatility	16.76	17.10

‡Source: Morningstar. Technical statistics calculated three years to 31 August 2024. For the calculation of Sharpe ratio, the 3-month Libor rate has been used as the reference interest rate.

Top 10 Holdings

Stock	Country	Fund (%)
TSMC	Taiwan	4.5
China Construction Bank	China	2.9
Indus Towers	India	2.6
BB Seguridade	Brazil	2.2
Lenovo	China	2.2
OTP Bank	Hungary	2.1
ASE Technology	Taiwan	2.1
KB Financial	Korea	2.0
Nedbank	South Africa	2.0
Banco do Brasil	Brazil	2.0
Total		24.6
Number of Securities		79

Sector Breakdown

	Fund (%)	Index	Relative Weight
Financials	28.0	23.4	4.6
Information Technology	18.3	23.9	-5.6
Consumer Discretionary	10.9	12.1	-1.2
Communication Services	10.4	8.9	1.5
Consumer Staples	7.0	5.2	1.8
Industrials	6.6	6.8	-0.2
Energy	5.4	5.2	0.2
Materials	5.3	6.5	-1.2
Health Care	3.3	3.6	-0.3
Other	1.6	4.5	-2.9
Cash	3.3	0.0	3.3

Characteristics - Equity

79.7	
14.7	11.7
12.3	25.8
9.3	15.1
8.3	11.9
4.5	2.6
1.4	1.8
_	12.3 9.3 8.3 4.5

Fund Information

Fund Objective†	To achieve long-term capital appreciation through investment in a diversified portfolio of global equities with an emerging markets bias quoted or traded on the Regulated Markets for the Fund as set out in Appendix I, and in accordance with the restrictions set out in Appendix III to the Prospectus.
Asset Class	Emerging Markets Equity
Benchmark	MSCI Emerging Markets Index
Morningstar Category	Global Emerging Markets Equity
Management Company	Lazard Fund Managers (Ireland) Ltd
Fund Managers	James Donald & Team
Fund Launch Date	23/03/2007
Share Class Launch Date	20/08/2014
Base Fund Currency	USD
Class Currency	USD
Туре	Accumulation
SFDR Category	Article 8

[†]There is no assurance that the Lazard Emerging Markets Equity Fund's objectives or performance targets will be achieved.

Fees

Annual Management Fee	1.50%
Ongoing charges	1.58%
Max Subscription Fee	5.00%
Max Redemption Fee	2.00%
Minimum Investment Amount	500 USD
Swing Pricing	Applicable

Settlement	
Subscriptions Settlement	T+3
Redemptions Settlement	T+3
Dealing Frequency	You can buy and sell shares in the Fund on any day on which the stock exchanges in London and New York are open for business.
Cut-off Time (Subscriptions)	15:00 T-0 IE Dublin
Cut-off Time (Redemptions)	15:00 T-0 IE Dublin
Identifiers	
ISIN	IE00BJ04D161
Sedol	BJ04D16
Bloomberg	LEMEURA ID
WKN	A12ASS
Valoren	25281118

Glossary

Active Share measured as a percentage, active share is the degree of deviation in holdings between a portfolio and its benchmark. Active share of a portfolio is calculated as half the sum of the absolute active weights of all securities in a portfolio and its benchmark. For portfolios without shorts, the statistic ranges from 0% (index tracker) to 100% (no overlap with index). The higher the number, the more "active" the manager is.

 $\mbox{\bf Alpha}$ represents the return of a portfolio that is attributable to the manager's investment decisions.

Beta measures a fund's sensitivity to movements in the overall market.

EPS represents the fiscal period earnings per share (EPS) for the period.

 $\label{lem:linear_linear_linear_linear_linear_linear_linear_linear_linear_linear_linear_linear_linear_linear_linear_linear_linear_linear_linear_linear_linear_linear_linear_linear_linear_linear_linear_linear_linear_linear_linear_linear_linear_linear_linear_linear_linear_linear_linear_linear_linear_linear_linear_linear_linear_linear_linear_linear_linear_linear_linear_linear_linear_linear_linear_linear_linear_linear_linear_linear_linear_linear_linear_linear_linear_linear_linear_linear_linear_linear_linear_linear_linear_linear_linear_linear_linear_linear_linear_linear_linear_linear_linear_linear_linear_linear_linear_linear_linear_linear_linear_linear_linear_linear_linear_linear_linear_linear_linear_linear_linear_linear_linear_linear_linear_linear_linear_linear_linear_linear_linear_linear_linear_linear_linear_linear_linear_linear_linear_linear_linear_linear_linear_linear_linear_linear_linear_linear_linear_linear_linear_linear_linear_linear_linear_linear_linear_linear_linear_linear_linear_linear_linear_linear_linear_linear_linear_linear_linear_linear_linear_linear_linear_linear_linear_linear_linear_linear_linear_linear_linear_linear_linear_linear_linear_linear_linear_linear_linear_linear_linear_linear_linear_linear_linear_linear_linear_linear_linear_linear_linear_linear_linear_linear_linear_linear_linear_linear_linear_linear_linear_linear_linear_linear_linear_linear_linear_linear_linear_linear_linear_linear_linear_linear_linear_linear_linear_linear_linear_linear_linear_linear_linear_linear_linear_linear_linear_linear_linear_linear_linear_linear_linear_linear_linear_linear_linear_linear_linear_linear_linear_linear_linear_linear_linear_linear_linear_linear_linear_linear_linear_linear_linear_linear_linear_linear_linear_linear_linear_linear_linear_linear_linear_linear_linear_linear_linear_linear_linear_linear_linear_linear_linear_linear_linear_linear_linear_linear_linear_linear_linear_linear_linear_linear_linear_linear_linear_linear_linear_linear_linear_linear_linear_linear_linear_linear_linear_linear_linear_linear_lin$

The **Ongoing Charges** represent the ongoing costs to the fund from one year to the next which includes but is not limited to the fund's annual management fees, professional fees, audit fees, custody fees and custody transaction fees. It

does not include any performance fee or portfolio transaction costs incurred buying or selling assets for the fund. The Ongoing charges may vary from year to year.

P/E Ratio/ Earnings Per Share (EPS).

Price to Book Value / Book Value per Share.

Return on Equity (ROE) calculated by taking earnings per share of the company and dividing it by the stock's book value.

The $\mbox{\bf Risk Rating}$ is calculated in line with PRIIPs Regulation 2014 (the "PRIIPs Regulations")

Sharpe ratio measures return in excess of the risk free rate for every unit of risk taken.

Tracking error measures the volatility of the difference between a portfolio's performance and the benchmark.

Volatility is a measure of the fund's returns in relation to its historic average.

Contact Details

Website: lazardassetmanagement.com

Dealing and Administration Telephone: +353 1242 5421

Belgium and Luxembourg

Lazard Fund Managers (Ireland) Limited, Belgium Branch 326 Avenue Louise, 1050 Brussels, Belgium Telephone: +32 2 626 15 30/ +32 2 626 15 31

Email: contact.be@lazard.com

Lazard Frères Gestion, S.A.S. 25 rue de Courcelles, 75008 Paris Telephone: +33 1 44 13 01 79

Germany and Austria

Lazard Asset Management (Deutschland) GmbH Neue Mainzer Str. 75, 60311 Frankfurt am Main

Telephone: +49 69 / 50 60 60 Email: contact.de@lazard.com

Italy

Lazard Asset Management (Deutschland) GmbH Via Dell'Orso 2, 20121 Milan Telephone: + 39-02-8699-8611

Email: contact.it@lazard.com

Spain and Portugal

Lazard Fund Managers (Ireland) Limited, Sucursal en España Paseo de la Castellana 140, Piso 10°, Letra E, 28046 Madrid

Telephone: + 34 91 419 77 61 Fmail: contact es@lazard.com

Switzerland and Liechtenstein

Lazard Asset Management Schweiz AG Uraniastrasse 12, CH-8001 Zürich Telephone: +41 43 / 88 86 480 Fmail: contact ch@lazard com

United Arab Emirates - Dubai International Financial Center

Lazard Gulf Limited

Index Tower, Floor 10, Office 1008 - DIFC, Dubai, PO Box 506644

Telephone: +971 4 372 8250 Email: contact.ae@lazard.com

United Kingdom, Finland, Ireland, Denmark, Norway and Sweden

Lazard Asset Management Limited 50 Stratton Street, London W1J 8LL Telephone: 0800 374 810 Email: contactuk@lazard.com

USA

Lazard Asset Management 30 Rockefeller Plaza - New York, NY - 10112 Telephone: 800-882-0011

Important Information

The Lazard Emerging Markets Equity Fund is a sub-fund of Lazard Global Active Funds plc, an open-ended investment company with variable capital structured as umbrella funds with segregated liability between sub-funds incorporated with limited liability and is authorised and regulated as UCITS by the Central Bank of Ireland.

MSCI makes no express or implied warranties or representations and shall have no liability whatsoever with respect to any MSCI data contained herein. The MSCI data may not be further redistributed or used as a basis for other indexes or any other securities or financial products. This report is not approved, reviewed or produced by MSCI

Lazard Fund Managers (Ireland) Limited is authorized and regulated in Ireland by the Central Bank of Ireland. Copies of the full Fund Prospectus, the relevant Packaged Retail and Insurance-based Investment Products Key Information Document (PRIIPs KID) and the most recent Report and Accounts are available in English, and other languages where appropriate at www.lazardassetmanagement.com. Investors and potential investors should read and note the risk warnings in the Prospectus and relevant PRIIPs KID. The fees and costs charged when issuing or repurchasing units or switching sub-funds, as well as any minimum subscription amounts, are as detailed in the PRIIPs KID

The current document is provided for information purposes only. It should not be considered a recommendation or solicitation to purchase, retain or sell any particular security. Past The current document is provided for information purposes only. It should not be considered a recommendation of solicitation to purchase, retain of seli any particular security. Past performance is not a reliable indicator of future results. The value of investments and the income from them can fall as well as rise and you may not get back the amount you invested. There can be no assurance that the Fund's objectives or performance target will be achieved. Any investment is subject to fees, taxation and charges within the Fund and the investor will receive less than the gross yield. The performance shown does not take account of any commissions and costs charged when subscribing to and redeeming shares. Not for distribution in the United States, or to or for the account of US citizens or investors based in the US.

Please note that neither the Fund nor all share classes of the Fund are registered in every jurisdiction. Investment into the portfolio will not be accepted before the appropriate registration is completed in the relevant jurisdiction

Additional information by Jurisdiction:

United Kingdom, Finland, Ireland, Denmark, Norway and Sweden: The information is approved, on behalf of Lazard Fund Managers (Ireland) Limited, by Lazard Asset Management Limited, 50 Stratton Street, London W1J 8LL. Incorporated in England and Wales, registered number 525667. Lazard Asset Management Limited is authorised and regulated by the Financial Conduct Authority.

Registred by the Final Lazard Asset Management (Deutschland) GmbH, Neue Mainzer Strasse 75, 60311 Frankfurt am Main is authorized and regulated in Germany by the BaFin. The Paying Agent in Germany is Landesbank Baden-Württemberg, Am Hauptbahnhof 2, 70173 Stuttgart. The Paying Agent in Austria is UniCredit Bank Austria AG, Rothschildplatz 1,

Belgium and Luxembourg: This information is provided by the Belgian Branch of Lazard Fund Managers Ireland Limited, at Blue Tower Louise, Avenue Louise 326, Brussels, 1050 Belgium. The Paying Agent and the Representative in Belgium for the registration and the receipt of requests for issuance or repurchase of units or for switching sub-funds is Societe Generale Private Banking NV, Kortrijksesteenweg 302, 9000 Gent, Belgium.

France: Any person requiring information in relation to the Fund mentioned in this document is required to consult the PRIIPs KID which is available on request from Lazard Frères Gestion SAS. The information contained in this document has not been independently verified or audited by the statutory auditors of the UCITS(s) concerned. This information is

provided by Lazard Frères Gestion SAS, 25, rue de Courcelles 75 008 Paris.

Italy: This information is provided by the Italian branch of Lazard Asset Management (Deutschland) GmbH. Lazard Asset Management (Deutschland) GmbH, Via Dell'Orso 2 - 20121

Milan is authorized and regulated in Germany by the BaFin. Not all share classes of the relevant sub-fund are registered for marketing in Italy and target institutional investors only. Subscriptions may only be based on the current prospectus. The Paying Agent for the funds are BNP Paribas Securities Services, Piazza Lina Bo Bardi, 3, 20124 Milano, and Allfunds

Bank SA, Milan Branch, Via Santa Margherita 7, 20121, Milano.

Netherlands: This information is provided by the Dutch Branch of Lazard Fund Managers (Ireland) Limited, which is registered in the Dutch register held with the Dutch Authority for the Financial Markets (Autoriteit Financiële Markten).

Spain and Portugal: This information is provided by the Spanish Branch of Lazard Fund Managers Ireland Limited, at Paseo de la Castellana 140, Piso 100, Letra E, 28046 Madrid and registered with the National Securities Market Commission (Comisión Nacional del Mercado de Valores or CNMV) under registration number 18. The Emerging Markets Equity Fund is a Foreign Collective Investment Scheme registered with the CNMV under registration number 1376.

Andorra: For Andorran licensed financial entities only. This information is provided by the Spanish Branch of Lazard Fund Managers Ireland Limited, at Paseo de la Castellana 140, Piso 100, Letra E, 28046 Madrid and registered with the National Securities Market Commission (Comisión Nacional del Mercado de Valores or CNMV) under registration number

Piso 100, Letra E, 28046 Madrid and registered with the National Securities Market Commission (Comisión Nacional del Mercado de Valores or CNMV) under registration number 18. This information is approved by Lazard Asset Management Limited (LAML). LAML and the Fund are not regulated or authorised by or registered in the official registers of the Andorran regulator (AFA) and thus the Shares of the Fund may not be offered or sold in Andorra through active marketing activities. Any orders transmitted by an Andorran licensed financial entity for the acquisition of Shares of the Fund and/or any marketing materials related to the Fund are provided in response to an unsolicited approach from the investor.

Switzerland & Liechtenstein:Lazard Asset Management Schweiz AG: The domicile of the Fund is Ireland. The Representative in Switzerland is ACOLIN Fund Services AG, Leutschenbachstrasse 50, CH - 8050 Zurich. The Paying Agent is Banque Cantonale de Genève, 17, quai de l'Ile, CH-1204 Geneva, while the paying agent in Liechtenstein is LGT Bank AG, Herrengasse 12, FL9490 Vaduz. Please take all information from our website, the Swiss Representative or from www.fundinfo.com. The Prospectus, the Constitution Documents, the Packaged Retail and Insurance-based Investment Products Key Information Document (PRIIPs KID) as well as the semi-annual and annual reports may be obtained free of charge at the registered office of the Swiss Representative. The performance shown does not take account of any commissions and costs charged when subscribing to and registered for distribution in Liechtenstein and are aimed explusively at institutional investors. Subscriptions redeeming shares. Not all share classes of the respective sub-fund are registered for distribution in Liechtenstein and are aimed exclusively at institutional investors. Subscriptions may only be made on the basis of the current prospectus.

United Arab Emirates: Issued and approved by Lazard Gulf Limited, Gate Village 1, Level 2, Dubai International Financial Centre, PO Box 506644, Dubai, United Arab Emirates. Registered in Dubai. International Financial Centre 0467. Authorised and regulated by the Dubai Financial Services Authority to deal with Professional Clients only.