

Investment fund under Swiss law - Investments in precious metals - only for qualified investors as defined in CISA 10

Fund Features

Total Expense Ratio	0.97%	per 12/31/2023
Administration Fee	1.15%	p.a. max
thereof Management Fee	0.8%	p.a.
Performance Fee	10.0%	(high watermark)
Swing Pricing	0.15%	

Current Data

Net Asset Value	USD	180.09	(all classes of the fund)
52 Week High	USD	191.13	
52 Week Low	USD	129.87	
Total Assets in mn	USD	143.42	
Number of Shares	050	124'024	(an classes of the fund)

Investment Objective and Investment Policy

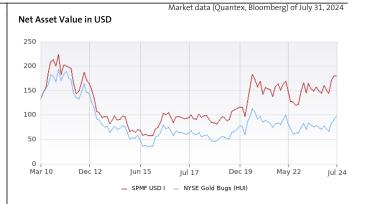
The Investment fund invests in gold and silver, as well as in companies involved in drilling, mining and marketing in the precious metals industry.

Characteristics

Due to its balanced structure, the fund offers a combination of stability and growth potential in a world of increasing tensions, economically and politically. It is therefore the suitable investment vehicle for long-term investors.

Investment Manager's Comment

The poor performance of some of our Australian mid caps explains the weak performance of the fund in July. Bellevue Gold surprised us and the market with a capital increase, although gold production had started well and no additional money seemed necessary. The company wants to be able to develop the deeper layers of its gold deposit more quickly. The investment may make sense in the very long term, but it destroyed a lot of goodwill and shareholder value in the short term. In general, the results season in Australia was characterized by a number of negative disappointments.



July 2024

Net Performance in USD (fund after fees, index without fees)

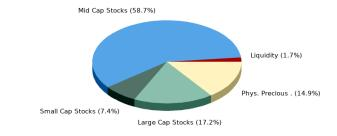
	Jul 24	YTD	1 Year	5 Years	10 Years	Incept.*
SPMF USD I	4.6%	12.8%	14.4%	66.3%	86.2%	35.3%
NYSE Gold Bugs (HUI)	13.9%	25.4%	26.0%	53.0%	30.4%	-25.8%

_	
•	inception on 04/19/2013.

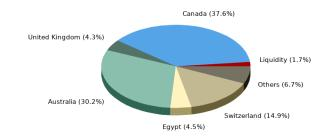
Between 03/01/2010 and 04/18/2013 performance of the fund class SPMF USD A (ISIN CH0110646590).

Historical performance indications and financial market scenarios are not reliable indicators of current or future performance. Net performance indications do not consider commissions levied at subscription and/or redemption.

Asset Allocation



Country Allocation



Top Holdings

Large Cap Companies (> 5 bn	USD)					
ENDEAVOUR MINING	4.3%	ROYAL GOLD INC	3.5%			
AGNICO-EAGLE MINES US	3.8%	FRESNILLO PLC	3.3%			
Mid Cap Companies						
DUNDEE PRECIOUS	5.2%	CENTAMIN PLC (LONDON)	4.5%			
DE GREY MINING	4.6%	CAPRICORN METALS LTD	4.4%			
Small Cap Companies (< 500 mn USD)						
PREDICTIVE DISCOVERY	2.0%	KINGSGATE	1.4%			
SNOWLINE GOLD	1.8%	THOR EXPLORATIONS	1.2%			

This publication is a marketing information, is exclusively for informational purposes and does not constitute an offer or invitation to invest in the mentioned product. The completeness or correctness of this publication is not guaranteed. Investments can involve significant risks and the value of an investment may go down as well as up. Past performance is not indicative of future results. Units of investment funds mentioned in this publication may not be offered, sold or delivered in certain jurisdictions or to persons affiliated with certain jurisdictions. Neither this document nor any copy thereof may be sent, taken into or distributed in the United States or to any US person (within the This publication is a marketing inform meaning of Regulation S under the US Securities Act of 1933, as amended). The performance shown does not take account of any commissions and costs charged when subscribing and redeeming units. Investments in this product occur exclusively based on the following documents: Prospectus with integrated fund contract, key information document or PRIIP-KID as well as annual and semi-annual reports. They are available free of charge at occur exclusively based on the following documents: Prospectus with integrated ft www.swissfunddata.ch or at 1741 Fund Solutions AG, Burggraben 16, CH-9000 St. Gallen