

# QUANTEX STRATEGIC PRECIOUS METAL FUND (CHF) I

Investment fund under Swiss law - Investments in precious metals - only for qualified investors as defined in CISA 10

October 2024

Market data (Quantex, Bloomberg) of October 31, 2024

# **Fund Features**

Currency Denomination CHF
Inception Date April 19, 2013

Domicile Switzerland

Fund Management
Custodian Bank
Investment Manager
Auditor
Distribution
Comparison Index

1741 Fund Solutions AG, St. Gallen
Zürcher Kantonalbank, Zürich
Quantex AG, Muri bei Bern
Grant Thornton AG, Zürich
none (accumulation)
NYSE Gold Bugs (HUI) in CHF

Subscription/Redemption daily, until noon by the custodian bank

Distribution License CH
Tax Compliance AT,DE

Publication Medium www.swissfunddata.ch

 Swiss Security Number
 20567735

 German WKN
 A1W7RY

 ISIN Number
 CH0205677351

 Bloomberg Ticker
 SPREMEI SW

Total Expense Ratio 0.96% per 06/30/2024
Administration Fee 1.15% p.a. max
thereof Management Fee 0.8% p.a.

Performance Fee 10.0% (high watermark)

Swing Pricing 0.15%

#### **Current Data**

Net Asset Value	CHF	233.25
52 Week High	CHF	240.58
52 Week Low	CHF	156.68

Total Assets in mn CHF 144.64 (all classes of the fund)

Number of Shares 208'088

# **Investment Objective and Investment Policy**

The Investment fund invests in gold and silver, as well as in companies involved in drilling, mining and marketing in the precious metals industry. Foreign currency exposures against Swiss Franc could be hedged.

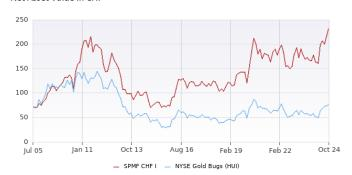
# Characteristics

Due to its balanced structure, the fund offers a combination of stability and growth potential in a world of increasing tensions, economically and politically. It is therefore the suitable investment vehicle for long-term investors

# **Investment Manager's Comment**

The fund reached a new all-time high in October, driven by a record-high gold price. The strong performance of the yellow metal is likely due to growing concerns about the US government debt. This is probably the only way to explain why the gold price was able to rise despite rising interest rates at the long end. In mining stocks, we clearly outperformed the index, which was dragged down by the miserable figures of heavyweight Newmont Mining. Newmont's takeovers of Newcrest and Goldcorp were value-destroying in our eyes. In view of falling production and rising costs, the market is also becoming aware of this. We therefore continue to prefer small and medium-sized gold producers with more growth potential and better free cash flow margins.

#### Net Asset Value in CHF



# Net Performance in CHF (fund after fees, index without fees)

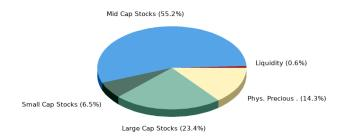
	Oct 24	YTD	1 Year	5 Years	10 Years	Incept.
SPMF CHF I NYSE Gold Bugs (HUI)	7.6% 3.0%	36.9% 36.1%	40.0% 40.5%		231.1% 84.9%	

inception on 04/19/2013.

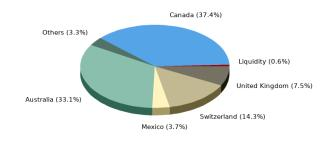
Between 07/01/2005 and 04/18/2013 performance of the main fund class SPMF CHF A (ISIN CH0019182366).

Historical performance indications and financial market scenarios are not reliable indicators of current or future performance. Net performance indications do not consider commissions levied at subscription and/or redemption.

# **Asset Allocation**



# **Country Allocation**



# Top Holdings

Large Cap Companies (> 5 bn USD)

Large Cup Companies (> 3 br	(טנטו			
ENDEAVOUR MINING LUNDIN GOLD	4.0% 3.8%	FRESNILLO PLC AGNICO-EAGLE MINES US	3.7% 3.4%	
Mid Cap Companies				
DUNDEE PRECIOUS	5.1%	PERSEUS MINING	4.5%	
DE GREY MINING	4.8%	CENTERRA GOLD	4.2%	
Small Cap Companies (< 500	mn USD)			
PREDICTIVE DISCOVERY	2.4%	THOR EXPLORATIONS	1.1%	
KINGSGATE	1.7%	VOX ROYALTY	0.7%	

This publication is a marketing information, is exclusively for informational purposes and does not constitute an offer or invitation to invest in the mentioned product. The completeness or correctness of this publication is not guaranteed. Investments can involve significant risks and the value of an investment may go down as well as up Past performance is not indicative of future results. Units of investment funds mentioned in this publication may not offered, sold or delivered in certain jurisdictions or to persons affiliated with certain jurisdictions. Neither this document nor any copy thereof may be sent, taken into or distributed in the United States or to any US person (within the meaning of Regulation S under the US Securities Act of 1933, as amended). The performance shown does not take account of any commissions and costs charged when subscribing and redeeming units. Investments in this product occur exclusively based on the following documents: Prospectus with integrated fund contract, key information document or PRIIP-KID as well as annual and semi-annual reports. They are available free of charge at www.swissfunddata.ch or at 1741 Fund Solutions AG, Burggraben 16, CH-9000 St. Gallen.