Targets particularly substantial large European companies with earning capacity

ROBERT BEER

Minimum Investment

Fund Facts

ISIN	LU0165251116
WKN	257546
Bloomberg	DJELTAE LX
Reuters	LU0165251116.LUF
Asset Class	Fund Eurozone Large-Cap Equity
Minimum Equity	51%
Partial Exemption of Income ¹	30%
Investment Company ²	DJE Investment S.A.
Fund Management	Robert Beer Management GmbH
Type of Share	payout ²
Financial Year	01/01 - 31/12
Launch Date	25/06/2003
Fund Currency	EUR
Fund Size (31/01/2025)	185.10 million EUR
TER p.a. (29/12/2023) ²	2.01%
This sub-fund/fund promot	es ESG features in

accordance with Article 8 of the Disclosure Regulation (EU Nr. 2019/2088).3

Ratings & Awards⁴ (29/11/2024)

Morningstar Rating Overall⁵

Investment Strategy

The investment focus of RB LuxTopic - Aktien Europa is on shares of major European companies. These organisations generate their revenues not only in Europe, but also in the high-growth regions of the world. They have sound assets and high earning power. A technical selection process is used to choose individual stocks from the universe of European blue chips. The active risk management also limits the negative effect of market downturns. In addition to equities, it can also invest in fixed and variable-rate securities.

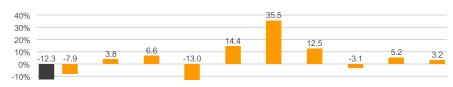
Performance in % since inception (25/06/2003)

RB LuxTopic - Aktien Europa A



Rolling Performance over 10 Years in %

- Fund (net) in consideration with the maximum issue surcharge of 5.00%
- Fund (gross) RB LuxTopic Aktien Europa A



30/01/15 - 29/01/16 - 31/01/17 - 31/01/18 - 31/01/19 - 31/01/20 - 29/01/21 - 31/01/22 - 31/01/23 - 31/01/24 -29/01/16 31/01/17 31/01/18 31/01/19 31/01/20 29/01/21 31/01/22 31/01/23 31/01/24 31/01/25

Performance in %

	MTD	YTD	1 Yr	3 Yrs	5 Yrs	10 Yrs	SI
Fund	7.61%	7.61%	3.16%	5.19%	60.44%	62.52%	269.57%
Fund p.a.	-	-	-	1.70%	9.91%	4.97%	6.24%

Source for all performance data: Anevis Solutions GmbH, own illustration. As at: 31/01/2025.

The Funds are actively managed by DJE and, where a benchmark index is indicated, without reference to it. The presented charts and tables concerning performance are based on our own calculations according to the gross performance (BVI) method² and illustrate past development. Past performance is not indicative for future returns. The BVI method takes into account all costs incurred at the fund level (e.g. management fees), the net performance and the issue fee. Additional individual costs may be incurred at the customer level (e.g. custodian fees, commission and other charges). Model calculation (net): an investor wishes to purchase shares for Euro 1,000. With a maximum issue surcharge of 5.00%, he has to spend a one-off amount of Euro 50.00 when making the purchase. In addition, there may be custodian costs that reduce performance. The custodian costs are decided by your bank's price list and service charges

2 | see also on (www.dje.de/en/glossary/) 3 | see also on (www.dje.de/en/about-dje/investing-responsibly/)

4 | Awards and many years of experience do not guarantee investment success. Sources on homepage

(https://www.dje.de/en-de/company/about-us/awards--ratings/) 5 | see page 4

^{1 |} The fiscal treatment depends on the personal circumstances of the respective client and can be subject of change in the future

Targets particularly substantial large European companies with earning capacity



Asset Allocation in % of Fund Volume

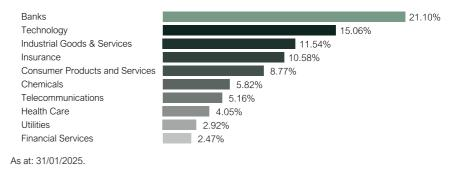
Stocks	93.94%
Cash	6.06%
	As at: 31/01/2025.

The asset allocation may differ marginally from 100% due to the addition of rounded figures.

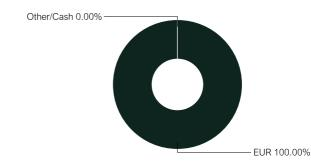
Country allocation total portfolio (% NAV)

Germany	32.67%
France	28.14%
Spain	12.59%
Netherlands	12.42%
Other/Cash	14.17%
	As at: 31/01/2025.

Top 10 Equity Sectors in % of Fund Volume

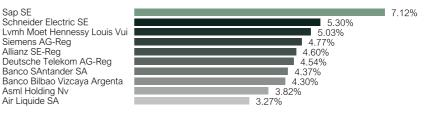


Currency Exposure (% NAV)



Data: Anevis Solutions GmbH, own illustration. As at: 31/01/2025. Note: Cash position is included here because it is not assigned to any country or currency.

Top Ten Holdings in % of Fund Volume



As at: 31/01/2025. When buying a fund, one acquires shares in the said fund, which invests in securities such as shares and/or in bonds, but not the securities themselves.

Risk Measures¹

Standard Deviation (1 year)	11.09%	Maximum Drawdown (1 year)	-12.99%
Value at Risk (99% / 20 days)	-7.04%	Sharpe Ratio (1 year)	0.38

As at: 31/01/2025.

Target Group

The Fund is Suitable for Investors

- + with a medium to long-term investment horizon
- + who seek a core investment in equities
- + who wish to minimise risk compared to a direct investment in individual equities

The Fund is not Suitable for Investors

- with a short-term investment horizon
- who seek safe returns
- who are not prepared to accept increased volatility

Fund Prices per 31/01/2025

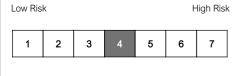
Bid	33.93 EUR
Offer	35.63 EUR

Fees¹

Initial Charge	5.00%
Management Fee p.a.	0.76%
Custodian Fee p.a	0.09%
Management fee p.a.	1.00%
Performance Fee	10% of the gross unit

Performance Fee 10% of the gross unit value development, provided that the gross unit value at the end of the settlement period is higher than the highest unit value at the end of the previous settlement periods of the last 5 years [High Water Mark Principle]. The settlement period begins on 1 January and ends on 31 December of a calendar year. The first settlement period begins on 03.5.2021 and does not end until 31.12.2022, after which the calendar year. Payment is made at the end of the accounting period. For further details, see the sales prospectus.

Risk Class (SRI 1-7)¹



1 | See Key Information Document (PRIIPs KID) under https://www.dje.de/en/investment-fund/productdetail/LU0165251116/

Targets particularly substantial large European companies with earning capacity

B ROBERT BEER

Evaluation by MSCI ESG Research

MSCI ESG Rating (AAA-CCC)	AA
ESG Quality Score (0-10)	8.3
Environmental score (0-10)	7.2
Social score (0-10)	5.5
Governance score (0-10)	6.5
ESG Rating compared to Peer Group (100% = best value)	85.82%
Peer Group	Equity EuroZone (395 Funds)
ESG Coverage	99.96%
Weighted Average Carbon Intensity	67.36

(tCO₂e / \$M sales)



ESG Rating What it means

AAA, AA	Leader: The companies that the fund invests in show strong and/or improving management of financially relevant environmental, social and governance issues. These companies may be more resilient to disruptions arising from ESG events.
A, BBB, BB	Average: The fund invests in companies that show average management of ESG issues, or in a mix of companies with both above- average and below-average ESG risk management.
B, CCC	Laggard: The fund is exposed to companies that do not demonstrate adequate management of the ESG risks that they face, or show worsening management of these issues. These companies may be more vulnerable to disruptions arising from ESG events.
Not Rated	Companies in the fund's portfolio that are not yet rated by MSCI, but these are rated as part of our own analysis.

Source: MSCI ESG Research as at 31/01/2025 Information on the sustainability-relevant aspects of the funds can be found at www.dje.de/en/about-dje/investing-responsibly/

8.3building blocks:7.2F undamental

S ystematic

Investment Approach

R isk-adjusted F undamental - International top companies

RB LuxTopic - Aktien Europa invests in large international groups with strong brands and a corresponding market position. These companies are often market leaders. They operate globally and generate their earnings worldwide. Above all, they are characterized by strong substance, high earning power, steady growth and attractive dividends.

RB LuxTopic - Aktien Europa has a clearly structured investment process. It is based on the three

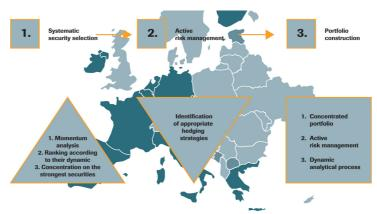
S ystematic - Systematic Stock Selection - Algorithm

A systematic selection process selects the strongest trending stocks from the given stock spectrum. The aim of this algorithm is to invest in higher-yielding companies over the long term and to underweight or weed out underperforming stocks.

R isk-adjusted - Active risk management

Active risk management complements portfolio management. If the setback in a falling stock market is smaller due to risk reduction, the investment starts from a higher level when the stock market later rises again.

Investment process



Source: Robert Beer Management GmbH. For illustrative purposes only.

Opportunities

- + Growth opportunities of Europe's top global companies
- + Active risk management using well established options strategy
- + Stable investment approach, proven in many market phases

Risks

- Equities may be subject to significant price falls
- Price risks of bonds when interest rates rise
- Issuer country, credit and liquidity risks

Targets particularly substantial large European companies with earning capacity



Fund Manager



Robert Beer Responsible Since 25/06/2003

Robert Beer Management GmbH

For more than 25 years, analysis models have been developed within the company. Dipl. Ing. Robert Beer and Dipl.-Inf. (FH) Peter Lukas lead the analysis and are supported by the whole team. The focus is on systematic and rule-based programs, emphazising active tile selection and consistent risk management. This allows an outperformance of standard indices to be achieved in the long term. Return and risk must be considered as an overall concept. Reconciling both is our recipe for success. This is backed up by intensive research work. The results are systematic and riskadjusted investment solutions. This is how a specialized investment boutique was created.

Signatory of:



Contact

DJE Finanz AG Zurich +41 43 344 62 80 info@djefinanz.ch www.djefinanz.ch

5 | Morningstar, Inc. All Rights Reserved. The information contained herein: (1) is proprietary to Morningstar and/or its content providers; (2) may not be copied or distributed; and (3) is not warranted to be accurate, complete or timely. Neither Morningstar nor its content providers are responsible for any damages or losses arising from any use of this information. Past performance is no guarantee of future results.

Monthly Commentary

For this fund no commentary will be provided.

Legal Information

This is a marketing advertisement. Please read the prospectus of the relevant fund and the key information document (PRIIPs KID) before making a final investment decision. This also contains detailed informations on opportunities and risks. These documents can be obtained free of charge in German at www.dje.de under the relevant fund. A summary of investor rights can be accessed in German free of charge in electronic form on the website at www.dje.de/summary-of-investor-rights. The Funds described in this Marketing Announcement may have been notified for distribution in different EU Member States. Investors should note that the relevant management company may decide to discontinue the arrangements it has made for the distribution of the units of your funds in accordance with Directive 2009/65/EC and Article 32a of Directive 2011/61/EU. All information published here is for your information only, is subject to change and does not constitute investment advice or any other recommendation. The sole binding basis for the acquisition of the relevant fund is the above-mentioned documents in conjunction with the associated annual report and/or the semi-annual report. The Management Company of the Fund is DJE Kapital AG, Fund Manager and Distributor of the Fund is Robert Beer Management GmbH. The statements contained in this document reflect the current assessment of DJE Kapital AG. The opinions expressed may change at any time without prior notice. All information in this overview has been provided with due care in accordance with the state of knowledge at the time of preparation. However, no guarantee or liability can be assumed for the correctness and completeness.